

Contact: AARON LEAVITT Aaron.Leavitt@valpo.edu Office: 219.464.6953 Cell: 219.476.6680 www.valpoathletics.com Valpo Sports Media Relations Athletics-Recreation Center 1009 Union Street Valparaiso IN 46383

2013-14 Schedule and Results

Date	Opponent	Time/Result
Oct. 26	Hillsdale (exhibition)	W 69-60
Nov. 2	Robert Morris (exhibition)	W 90-82
Nov. 8	Murray State	W 77-74
Nov. 10	North Park	W 113-50
Nov. 13	at #/RV Illinois	L 64-52
Nov. 17	at Ohio !	L 76-72
Nov. 20	at Evansville !	L 100-92
Nov. 23	James Madison	W 81-49
Nov. 26	UCF	W 85-70
Nov. 29	Mercer !	L 117-108 (3ot)
Nov. 30	Cincinnati Christian !	W 94-58
Dec. 4	at Ball State	W 69-50
Dec. 7	Saint Louis	L 67-65
Dec. 14	Loyola Marymount	W 80-73
Dec. 21	vs. Southeastern #	W 89-46
Dec. 22	at UCF #	L 90-62
Dec. 29	at East Tennessee State	L 73-62
Jan. 2	UIC *	W 87-72
Jan. 4	at Oakland *	L 75-70
Jan. 10	Wright State *	L 62-45
Jan. 15	at Detroit *	W 78-70
Jan. 18	Milwaukee *	W 75-62
Jan. 23	at Youngstown State *	W 74-71
Jan. 25	at Cleveland State *	L 69-50
Jan. 29	#RV/ Green Bay *	W 75-60
Feb. 1	at UIC *	W 70-46
Feb. 7	Detroit *	L 59-57
Feb. 9	Oakland *	W 63-60
Feb. 15	at Milwaukee *	W 77-62
Feb. 20	at #RV/ Green Bay *	7 p.m.
Feb. 22	Youngstown State *	7:05 p.m.
Feb. 25	at Wright State *	6 p.m.
Mar. 1	Cleveland State *	1:35 p.m.
Mar. 4-11	Horizon League Championshi	ip
	(campus sites)	

All times Central. Home games in bold and played at Athletics-Recreation Center. ! – Ohio Classic (Campus sites) # - at Jackson Hewitt UCF Holiday Classic (Orlando, Fla.) * - indicates Horizon League game

Valparaiso (16-11, 8-4 Horizon) Game #28 - Thursday, Feb. 20 - 7 p.m.

Game #28 - Thursday, Feb. 20 - 7 p.m. at #RV/-- Green Bay (21-5, 11-2 Horizon) Resch Center (10,200) - Green Bay, Wis.

Next Up in Crusader Basketball: The Valparaiso men's basketball team returns to the state of Wisconsin for a Thursday night battle against league-leading Green Bay. The Crusaders are looking for the season sweep of the Phoenix, which is receiving votes in this week's AP Top 25 poll.

Last Time Out: Valparaiso led for the final 36 minutes of Saturday night's Horizon League contest at Milwaukee, pulling away down the stretch for a 77-62 victory over the Panthers. The win kept the Crusaders in a tie for second place in the loss column in the league standings and puts Valpo two games ahead of fourth place. Lavonte Dority paced the Crusaders with 19 points, while Jordan Coleman posted his first career double-double (14 pts, 11 reb).

Following the Crusaders: *Audio* - Valpo Sports Radio Network (WVUR, 95.1 FM, Valparaiso; WEFM, 95.9 FM, Michigan City) - Todd Ickow (PxP) and Aaron Leavitt (Color)

Video - Horizon League Network

Links for the live audio and video, as well as live stats, will be available at ValpoAthletics.com.

Head Coach Bryce Drew: Bryce Drew (64-31) is in his third season at the helm of the Valparaiso men's basketball program in 2013-14. Over his first two-plus seasons, Drew has led the Crusaders to 64 victories, including a school-record 26 last season, as well as two Horizon League regular season titles and one tournament championship. The 2012 HL Coach of the Year, Drew ascended to the head coaching position on May 17, 2011 after spending six seasons as an assistant and associate head coach with the Crusaders.

Series Notes: Green Bay leads the all-time series over Valpo, 26-20, but the Crusaders hold a slight 8-7 edge in the series since joining the Horizon League. Valpo has won the last four meetings and five of the last six contests, including a 75-60 victory at the ARC earlier this year to deal the Phoenix its first Horizon League loss of the season. Lavonte Dority led the way for Valpo with 26 points on 9-of-12 shooting in the win, while Lexus Williams handed out a career-high eight assists.



@ ValpoBasketball #ValpoGameday #GoValpo



Valpo Men's Basketball



Contact: AARON LEAVITT Aaron.Leavitt@valpo.edu Office: 219.464.6953 Cell: 219.476.6680 www.valpoathletics.com Valpo Sports Media Relations Athletics-Recreation Center 1009 Union Street Valparaiso IN 46383

@ValpoBasketball...

...and the @HorizonLeague

- @ValpoBasketball has won the #HLMBB regular season title each of the last two years and claimed the tournament title last year.

- The Crusaders were picked to finish in sixth place in the league standings in 2013-14 in preseason polling.

- After having a pair of All-League honorees the last two years, Valpo was one of just two teams not to have a preseason All-League choice.

...looking back at last year

- @ValpoBasketball won its first #HLMBB tournament championship last year and returned to the NCAA Tournament for the first time since 2004.

- The Crusaders claimed their second straight Horizon League regular season title in 2012-13, going 13-3 in league play.

- Valpo earned a 14 seed in the Midwest Region of the NCAA Tournament, falling to Michigan State in second round action, 65-54.

- The Crusaders set new program records for total wins (26), home wins (16) and Division I true road wins (10) last year.

Ryan Broekhoff was a First Team All-League and All-Region honoree, while Kevin Van Wijk earned Second Team honors both places.
Lavonte Dority was tabbed the Horizon League's Sixth Man of the Year.

...looking ahead

- @ValpoBasketball has a quick turnaround, returning home Saturday night, Feb. 22, to take on Youngstown State.

- The Crusaders then take their final road trip of the regular season, heading to Wright State next Tuesday evening.

...away from home

- @ValpoBasketball is coming off a season in which it went 10-5 in true road games - the program's first .500 season on the road since 2001-02.

- Valpo is just 5-7 in true road games so far this year, but is 4-2 on the road in Horizon League play.

- The Crusaders have won at Detroit, Youngstown State, UIC and Milwaukee in league play, while falling at Oakland and Cleveland State.

Strong Road League Play

- Valpo improved to 4-2 in #HLMBB play on the road this year and has won four of its last five league road games following Saturday's win at Milwaukee.

- Under head coach Bryce Drew, the Crusaders are 17-6 in #HLMBB road games.

- In fact, the Crusaders have not had a sub-.500 record on the road in league play since the 2009-10 season.

Dority on a Roll

- Senior guard Lavonte Dority has strung together a series of impressive performances over the past few weeks, twice being named #HLMBB Player of the Week.

- Over the last nine games, Dority is averaging 20.7 points per game while leading @ValpoBasketball to a 7-2 record in that stretch.

- Dority is shooting 51.8% from the floor, 47.7% from behind the 3point line and 85.0% from the foul line over the last eight games - He scored 20+ points in five out of six games during this stretch, the first Crusader to do that since Dan Oppland to close the 2004-05 campaign. - Dority owns six 20+ point games within league-only play [second-most in the league], including a career-best 33 points at UIC.

Block Party

- Moussa Gueye and Vashil Fernandez have @ValpoBasketball on pace for the best blocking season in school history.

- Both Fernandez (at UIC) and Gueye (Oakland) have matched the program's single-game blocks record of 7 in the past few weeks.

- Gueye has blocked 55 shots, good for second in the Horizon League and already fift on Valpo's single-season chart.

- Fernandez is fourth in the league in blocks and tenth on Valpo's single-season chart with 46 rejections.

- The Crusaders have already tallied 144 blocks this year, just two shy of the program single-season record.

Going Advanced

- @ValpoBasketball ranks among the top-75 teams in the nation in three out of the offensive "four factors" in advanced stats.

- The Crusaders rank 33rd in FT rate (49.1), 72nd in effective FG pct. (51.9%) and 73rd in offensive rebounding pct. (34.8%).

- However, Valpo is 342nd in turnover pct. (22.7%) and defensively ranks 335th in forced turnover pct. (15.3%).

- Individually, Moussa Gueye ranks seventh nationally in offensive rebounding pct. (16.9%), while both Gueye (16th) and Vashil Fernandez (57th) rank among the best in block pct.

Drew Gets New Contract, Sees Jersey Retired

- @ValpoBasketball announced in December that it had reached an agreement with Bryce Drew on a new, 10-year contract.

- The deal would keep Drew as the Crusaders' head coach through the 2022-23 campaign.

- Drew is one of just three coaches in #HLMBB history to win regular season titles in each of their first two seasons as a head coach.

- Drew currently sits as the fourth-winningest coach in #HLMBB history in terms of career winning percentage as well.

- Then, in late January, the #24 jersey became the first in Crusader history to be retired, in honor of both Drew and Bruce Lindner.

Mixing and Matching Lineups

- @ValpoBasketball has started six different lineups this year.
- The Crusaders have used a starting lineup of Fernandez, Adekoya,

Peters, Dority and Williams in each of the last nine games.

- 10 of the 12 players on the Crusaders' roster have started at least one game this season, including four of five freshmen.

- Dority and Peters have started all 27 games to date for Valpo.

- This year's roster had just five combined starts in a Crusader uniform entering the season - Dority (4) and Capobianco (1).

Freshmen Getting Minutes

- Valpo's five freshmen have combined for 42.2% of the Crusaders' total minutes played so far this season.

- Three of the five (Jubril Adekoya, Alec Peters, Lexus Williams) have played every game and are averaging at least 19 mpg, while Clay Yeo is averaging 13.7 mpg in 22 games.

Connecting From Inside

- @ValpoBasketball has ranked among the top-5 in the nation in 2point pct. each of the last 3 years, hitting above 55% all 3 years.



Contact: AARON LEAVITT Aaron.Leavitt@valpo.edu Office: 219.464.6953 Cell: 219.476.6680 www.valpoathletics.com Valpo Sports Media Relations Athletics-Recreation Center 1009 Union Street Valparaiso IN 46383

Horizon League Standings				
(throu	igh game	es of Fel	b. 18)	
]]	Horizon		Overall	
<u>Team</u>	<u>W-L</u>	<u>Pct.</u>	<u>W-L</u>	<u>Pct.</u>
Green Bay	11-2	.846	21-5	.808
Cleveland State	9-4	.692	18-10	.643
Valparaiso	8-4	.667	16-11	.593
Wright State	7-6	.538	15-13	.536
Milwaukee	6-6	.500	16-10	.615
Detroit	6-7	.462	13-15	.464
Youngstown State	5-7	.417	14-13	.519
Oakland	5-8	.385	10-18	.357
UIC	0-13	.000	5-22	.185

Around the Horizon League

Thursday, February 20

*Milwaukee at Youngstown State, 6:05 p.m. *Valparaiso at Green Bay, 7 p.m.

Friday, February 21

*Oakland at UIC, 7 p.m. *Detroit at Wright State, 9 p.m.

Saturday, February 22

*Milwaukee at Cleveland State, 1 p.m. *Youngstown State at Valparaiso, 3 p.m.

Tuesday, February 25

*Youngstown State at Cleveland State, 6 p.m.
*Valparaiso at Wright State, 6 p.m.
*UIC at Milwaukee, 7 p.m.

Thursday, February 27

*Milwaukee at Detroit, 6 p.m. *Green Bay at Oakland, 7 p.m.

Saturday, March 1 *Wright State at UIC, 1 p.m. *Cleveland State at Valparaiso, 3 p.m. *Green Bay at Detroit, 3 p.m. *Oakland at Youngstown State, 6:05 p.m.

END OF REGULAR SEASON

* - indicates Horizon League game

The Crusaders have ranked in the top-5 in the nation in 2-point pct. despite not having a starter taller than 6'8" during that stretch.
Valpo is shooting at a 53.3% clip from inside the arc through this season's first 27 games.

Reloading This Year

- @ValpoBasketball entered this season with eight newcomers after losing seven players, including six seniors, from last year's team. - In all, only 22.8% of the scoring, 27.3% of the rebounding and 24.2% of the minutes played from last year's squad returned in 2013-14.

- Only four players on this year's roster played for the Crusaders prior to this season, and all played just last year at Valpo.

- The 8 newcomers include 5 freshmen and 3 transfers - one eligible immediately, one eligible after sitting out and one who became eligible in Dec. - This marks the first time in the last three seasons that the Crusaders have had a true freshman play for them.

In the Crusaders' Future...

- Valpo inked a pair of Canadian guards to National Letters of Intent during the early signing period.

- Max Joseph and Tevonn Walker are currently teammates at Vanier College in the St. Laurent borough of Montreal, Quebec.

- Walker was a First Team All-RSEQ All-Star last season after averaging 16.4 ppg, while Joseph is in his first year at the school.

- Walker has been ranked among the top-10 nationally in his class by Hoopstars Canada and North Pole Hoops, while Joseph has been ranked 22nd by NPH.

@GBPhoenixMBB

- Green Bay enters Thursday night's game with a two-game lead on the rest of the league in the loss column, sitting at 21-5 (11-2).

- The Phoenix did lose its last home game, but rebounded last weekend with a pair of big road wins at YSU and CSU.

- Junior Keifer Sykes leads GB, averaging 20.3 points and 5.0 assists/ game, while senior Alec Brown leads #HLMBB with 3.1 blocks/game.

Bryce Drew

- Bryce Drew is in his third season as head coach of @ValpoBasketball and is in his ninth season overall on the coaching staff.

- Last season, Drew guided Valpo to its second straight regular season title, its first tournament title and a school record 26 wins. - Drew was named #HLMBB Coach of the Year in 2011-12 in his first season as head coach.

- Drew was the first Crusader men's basketball Coach of the Year since 2001-02, when dad Homer won the honor in the Mid-Con.

- Drew led the Crusaders to 22 wins and the Horizon League regular season title in his first year at the helm.

- Prior to coaching, Drew spent seven seasons playing professionally, including six seasons in the NBA.

Media Relations Information

Requests to cover home men's basketball games should be made through Aaron Leavitt, Assistant Director of Athletics for Media Relations, by contacting 219.464.6953 or Aaron.Leavitt@valpo.edu . Press row seating is available at the ARC for working media only. Updated statistics and notes from both schools will be available in the media room.

During the week, all player and coach interview requests should be directed to Aaron Leavitt. Media planning to attend practice should call ahead to confirm practice time. Game-day interviews prior to the contest are not permitted. Coach Drew and requested players will be available following the game in the media room.



Contact: AARON LEAVITT Aaron.Leavitt@valpo.edu **Office:** 219.464.6953 **Cell:** 219.476.6680 www.valpoathletics.com Valpo Sports Media Relations Athletics-Recreation Center 1009 Union Street Valparaiso IN 46383

- Drew was a two-time Mid-Con MVP in his playing days with Valparaiso, helping the team to three NCAA tournament appearances. - Drew hit "The Shot", a buzzer-beating 3-pointer in the first round of the 1998 NCAA tournament, to lift the Crusaders over Ole Miss. - "The Shot" was named one of the top-35 All-Time Madness Moments by the NCAA as part of the celebration of 75 Years of March Madness.

#DrewFamilyDynasty

- Bryce is the third member of the Drew family to serve as head coach of @ValpoBasketball.

- Father Homer was head coach from 1988-2002, and then returned to lead Valpo from 2003-11.

Brother Scott (current head coach of @BaylorMBB) led the Crusaders during the 2002-03 season after nine seasons as an assistant under Homer.
A Drew has been at the helm of the Crusaders for the last 25 years.
#DrewFamilyDynasty

- The Drew family has combined to lead @ValpoBasketball to 455 victories and 11 postseason appearances. #DrewFamilyDynasty

- Overall, the trio of Drews owns 919 collegiate victories over a combined 45+ seasons of head coaching. #DrewFamilyDynasty

#CoachesWhoCanPlay

- @ValpoBasketball boasts one of the nation's highest-scoring staffs, as a trio of coaches combined for 4,211 points during their D-I careers.

- The Crusaders' coaching staff ranks fifth in the nation for most points scored on the Division I level as players.

- Head coach Bryce Drew scored 2,142 points during his four-year career with the Crusaders.

- Assistant coach Roger Powell Jr. tallied 1,178 points during his four-year career with Illinois.

- Assistant coach Matt Lottich poured in 891 points over his fouryear career at Stanford.

- Assistant coach Luke Gore also played collegiately at NAIA Bethel [Tenn.] College.

Lavonte Dority

- Dority led the Crusaders in scoring for the 15th time this season last time out at Milwaukee, scoring 19 points in the winning effort. - Dority set a new career best in the win at UIC, scoring 33 points (10-15 FG, 5-6 3PT, 8-10 FT), including 22 in the first half.

- Dority continued his strong play in the win over Green Bay, scoring 26 points on 9-12 FG (2-3 3PT) and 6-6 FT.

- Dority earned his second #HLMBB Player of the Week award of the last three weeks for his games against GB and UIC.

- Dority made it back-to-back 27-point efforts in the win at YSU, going 8-12 FG (3-4 3PT) and 8-8 FT.

- Dority earned #HLMBB Player of the Week honors for his efforts in Valpo's two wins at Detroit and against Milwaukee.

- Dority scored 19 of his 27 points in the first half of Valpo's win over Milwaukee, helping the Crusaders to a 10-point halftime lead. - Dority scored 20 points, including 13-of-16 shooting from the foul line, in the win at Detroit.

- Dority tied for game-high honors against Saint Louis with 21 points, including the game-tying layup with 3.8 seconds to play.

- Dority played 52 minutes in the 3OT game vs. Mercer, setting a then careerhigh with 31 points (7-14 FG; 14-15 FT) to go with 5 rebounds and 6 assists. - Dority was named the Horizon League Sixth Man of the Year last year.

Dority was named the Homon League Sixth Manor the Tear last year.
 Dority appeared in each of Valpo's last 25 games after becoming

eligible last season, averaging 8.6 ppg, third-most on the team. - Dority scored in double figures nine times and led Valpo in scor-

ing on three occasions. - Dority was named Horizon League Newcomer of the Week following a 20-point game at Missouri State in his Crusader debut.

- Dority transferred to Valpo from South Florida, where he appeared in 35 games, at the semester break in 2011-12.

Bobby Capobianco

- Capobianco narrowly missed a double-double in the home win over Oakland, tallying 10 points and nine rebounds (six offensive).

- Capobianco scored 10 points, including 8-of-10 from the foul line, in 21 minutes off the bench in the Crusaders' win at Detroit.

- Capobianco tallied 14 points and eight rebounds Dec. 7 against Saint Louis.

- Capobianco played 38 minutes off the bench in the 3OT game vs. Mercer, posting a double-double with a career-high 23 points and 10 rebounds.
- Capobianco totaled 14 points, 9 rebounds, 3 blocks and 3 steals in the Crusaders' home win over UCF.

- Capobianco enters his senior year after averaging 5.9 points and

4.5 rebounds per game last year in his first season as a Crusader.

- Capobianco traveled with an Athletes in Action squad to Jamaica this past summer.

- Capobianco shot at a 55.1% clip from the field and scored in double figures six times last season.

Capobianco was twice named Horizon League Newcomer of the Week.
 Capobianco approached a triple-double off the bench (10 pts/9 reb/9 ast) against UIC becoming first player in NCAA to post that

reb/9 ast) against UIC, becoming first player in NCAA to post that stat line off the bench in nearly 5 years.

- Capobianco played his first two seasons at Indiana and sat out the 2011-12 season after transferring to Valpo.

Jordan Coleman

- Coleman posted his first career double-double last time out in the win at Milwaukee, scoring 14 points and grabbing a career-high 11 rebounds.

- Coleman led the Crusaders in scoring for the fourth time this year with 10 points against Wright State.

- Coleman returned to the starting lineup with 13 points, six rebounds and three assists in the win over UIC.

- Coleman scored in double figures each of Valpo's first seven games, ending the streak with a 15-point effort in the win over UCF. - Coleman came off the bench against James Madison and went 6of 7 from the floor metahing his according with 16 points.

of-7 from the floor, matching his career high with 16 points.

- Coleman led Valpo at Illinois with 15 points and eight rebounds. - Coleman set a new career high with 16 points in season-opening win over Murray State, including a perfect 8-of-8 effort from the foul line.

- Coleman appeared in 29 games off the bench in his first season as

a Crusader, averaging 14.9 minutes and 4.4 points per game.

- Coleman scored a season-high 15 points in his Crusader debut against Georgia Southern.

- Coleman was an All-Conference selection for SWIC during the 2011-12 season, finishing second on the team with 10.2 ppg.

- Coleman started his collegiate career as a freshman at Hawai'i.

Vashil Fernandez

- Fernandez matched a Crusader single-game record with seven blocks and also led Valpo with seven rebounds at UIC.

- Fernandez set a then-career best with five blocked shots and also chipped in six points and seven rebounds against Wright State.



Contact: AARON LEAVITT Aaron.Leavitt@valpo.edu **Office:** 219.464.6953 **Cell:** 219.476.6680 www.valpoathletics.com Valpo Sports Media Relations Athletics-Recreation Center 1009 Union Street Valparaiso IN 46383

- Fernandez tallied his second career double-double at ETSU, scoring 10 points and grabbing a career-high 14 rebounds.

- Fernandez posted his first career double-double in the win over Cincinnati Christian, tallying 11 points and 12 rebounds.

- Fernandez went 5-of-7 from the floor in a 14-point, 7-rebound effort off the bench in Valpo's season-opening victory over Murray State. - Fernandez played for Jamaica in its first-ever appearance at the FIBA Americas Championship in September.

- Fernandez appeared in four games, including a victory over Argentina, the world's third-ranked team.

- Fernandez also traveled with an Athletes in Action squad to New Zealand this past August.

- Fernandez made 27 appearances off the bench last season in his first season of action, totaling 30 points and 38 rebounds.

- Fernandez made his senior international debut in the summer of 2012 for Jamaica at the FIBA Centrobasket tournament.

- Fernandez helped Jamaica to a 3rd place finish, its best ever at Centrobasket.

Moussa Gueye

- Gueye set a new career high, matching the Crusader program record with seven blocked shots in the home win over Oakland.

- Gueye also scored nine points on perfect 4-of-4 shooting and grabbed five rebounds in the victory over the Grizzlies.

- Gueye scored a career-high 11 points in the win at YSU, hitting all five of his free throw attempts and also grabbing six boards.

- Gueye tallied 12 rebounds to go with four points and two blocked shots in the win over Milwaukee.

- Gueye registered a career-high 13 rebounds to go with six points and four blocked shots Dec. 7 against Saint Louis.

- Gueye scored in double figures for the first time in his career with 10 points in the win over Cincinnati Christian.

- Gueye ripped down 11 rebounds in Valpo's win over James Madison.

- Gueye is eligible to play immediately at Valpo as a fifth-year senior after earning his bachelor's degree from Alabama.

- Gueye started 27 games as a junior last season for the Crimson Tide, helping Alabama to 23 wins and a spot in the NIT quarterfinals.

- Gueye averaged 3.9 rebounds and 1.4 blocks per game, and posted

1.9 blocks per game within SEC play, ranking third in the league. - Gueye appeared in 12 games for Alabama as a sophomore in 2011-

12 after recovering from an offseason injury.

- Gueye, a consensus pick as one of the top JuCo centers in the nation, was Conference Freshman of the Year at Lake Land [III.] College in 2009-10.

David Chadwick

- Chadwick started the second half at ETSU and played eight minutes, finishing with two points and three rebounds.

- Chadwick tallied seven points and five rebounds in just 13 minutes in the win over Southeastern.

- Chadwick paced the Crusaders in scoring after missing four games, scoring 14 points on 6-of-9 shooting in the win over CCU.

- Chadwick scored nine points off the bench in the win over North Park.
- Chadwick is eligible to play this season after sitting out last year as

a transfer from Rice, and has two seasons of eligibility remaining. - Chadwick traveled with an Athletes in Action squad on a tour of

Lithuania this past summer.

- Chadwick appeared in 52 games over his two seasons at Rice.

- Chadwick was a starter at Hargrave Military Academy for a squad which reached the #1 ranking nationally.

Jubril Adekoya

- Adekoya hit all five of his 2-point attempts in a 12-point, 5-rebound effort in the win over Green Bay.

- Adekoya scored a career-best 13 points and added five rebounds in the win at YSU.

- Adekoya narrowly missed a double-double in the win at Detroit, posting 11 points and nine rebounds in a season-high 34 minutes.

- Adekoya picked up a career-high four steals, all in the first half, at Oakland.
- Adekoya scored 11 points on 4-of-5 shooting at UCF.
 Adekoya set a new career high with 12 points and also led the
- Crusaders with eight boards in the win at Ball State.

- Adekoya tallied seven points and eight rebounds in the win over Cincinnati Christian.

- Adekoya knocked down all four of his field goal attempts for 11 points in a win over North Park.

- Adekoya was a Third Team All-State honoree as a senior at Andrew [Ill.] H.S.

- Adekoya finished his career with the Thunderbolts as the program's all-time leading scorer and rebounds.

Nick Davidson

- Davidson hit a pair of shots for four points in four minutes of action at Cleveland State.

- Davidson tallied seven points, including his first career 3-pointer, and handed out five assists in the win over Cincinnati Christian.

- Davidson debuted for Valpo against North Park, scoring five points and grabbing three rebounds.

- Davidson was named Area Player of the Year by both the NWI Times and the Post-Tribune as a senior.

- Davidson helped Andrean [Ind.] H.S. to the regional title in 2013 as a senior.

Alec Peters

- Peters paced the Crusaders in back-to-back games, scoring 16 points against Detroit and 13 in the win over Oakland.

- Peters knocked down all six of his 2-point attempts for 12 points at Oakland.

- Peters matched his career high with 30 points in the win over LMU.

- Peters went 9-16 from the floor, including 4-7 from 3-point range, and 8-9 from the foul line.

- Peters was named #HLMBB Player of the Week by College Sports Madness and Freshman of the Week for the third time by the HL.

- Peters totaled 22 points, nine rebounds and five assists in 49 minutes in the triple-overtime game against Mercer.

- Peters scored 30 points at Evansville, including seven 3-pointers.

- The 30 points was the most by a Crusader freshman since Raitis Grafs scored 30 against Belmont in January of 2000.

- Peters earned his second #HLMBB Freshman of the Week honor of the season for his efforts against Evansville and JMU.

- Peters posted his first career double-double at Ohio, going for 16 points and 13 rebounds.

- Peters was named #HLMBB Freshman of the Week following the opening weekend of play.

- Peters went for 12 points and tied for team-high honors with eight rebounds in the win over Murray State to open the season.



2013-14 Crusader

Men's Basketball Game Notes

Contact: AARON LEAVITT Aaron.Leavitt@valpo.edu

Office: 219.464.6953 Cell: 219.476.6680 www.valpoathletics.com Valpo Sports Media Relations Athletics-Recreation Center 1009 Union Street Valparaiso IN 46383

- Peters finished fifth in Illinois Mr. Basketball voting as a senior at Washington H.S. - Peters was a two-time First Team All-State honoree and led the Panthers to a spot in the regional finals as a senior.

Lexus Williams

- Williams handed out a career-best eight assists in the win over Green Bay.

- Williams earned #HLMBB Freshman of the Week honors after averaging 17 points, four

rebounds and three assists per game in a pair of wins over Detroit and Milwaukee. -Williams scored a career-best 22 points in the win at Detroit, going 5-of-7 from the field and 10-of-12 from the foul line.

- Williams scored 11 points, including eight in the first two minutes of the second half, in the win over UIC. - Williams was named #HLMBB Freshman of the Week Dec. 2.

- Williams tallied 11 points, eight rebounds, four assists and three steals in the win over CCU.

- Williams scored 15 points in 51 minutes against Mercer, all of which came in the first half. - Williams scored eight points in his Crusader debut, the season-opening win over Murray State.

- Williams was an All-Conference honoree at Marist [III.] H.S. as a senior.

- Williams led Marist to regional final during his final season after helping program capture the regional championship as a junior.

Clay Yeo

- Yeo was named #HLMBB Freshman of the Week Feb. 10 for his effort in the win over Oakland.

- Yeo hit a career best four 3-pointers for 12 points, including the game-winner with 7.4 seconds to play.

- Yeo's defense in his 25 minutes limited Travis Bader to just 1-of-8 3-point shooting.

- Yeo hit three of four shots, including both of his 3-point attempts, for eight points off the bench at Cleveland State.

- Yeo scored five key second-half points to give Valpo the lead for good in the win at Detroit.

- Yeo tallied nine points and six rebounds off the bench in the win at Ball State.

- Yeo played a team-high 30 minutes in the win over CCU, totaling 11 points and five assists.

- Yeo went 6-of-8 from the floor for 15 points and also handed out a team-best five assists in win over North Park.

	Va	lpo	When	
Playing at l	nome	10-4	Outrebounding opponents	16-4
Playing on		5-7	Outrebounded by opponents	0-5
Playing at	a neutral site	1-0	·	
			Better FG% than opponents	15-6
20	night (5 p.m. or later local)	10-7	Worse FG% than opponents	1-5
Playing du	ring the day (noon-4:59 p.m.)	6-4		
			Better FT% than opponents	13-6
Leading at 1		12-2	Worse FT% than opponents	3-5
Tied at halt		0-0		
Trailing at l		4-9	Fewer turnovers than opponents	3-1
Playing ove	ertime	0-1	More turnovers than opponents	10-10
DI	T 1	5 A	a 1 aa	
Playing in 1		5-4	Scoring 80 or more points	7-2
Playing in I		3-3	Scoring 70-79 points	7-2
Playing in		5-3	Scoring 60-69 points	2-3
Playing in		3-1 0-0	Scoring less than 60 points	0-4
Playing in	Warch	0-0	On	0.2
Playing on	Sunday	2-3	Opponents score 80 or more points	0-3
Playing on	-	0-0	Opponents score 70-79 points	6-3 4-4
Playing on	-	1-0	Opponents score 60-69 points Opponents score less than 60 points	4-4 6-1
	Wednesday	3-2	Opponents score less than oo points	0-1
Playing on		2-0	Game decided by 5 points or less	3-4
Playing on		1-3	Game decided by 5 points of less Game decided by 6-10 points	2-2
Playing on		7-3	Game decided by 0-10 points Game decided by 11-15 points	2-2 5-2
i my mg on	Saturday	. 0	Game decided by more than 15 points	6-3
			Sume decided by more than 15 points	0-5

Superlatives

Double-Digit Scoring:

Valpo - 82 (Dority - 24; Peters - 14; Coleman - 12; Williams - 8; Adekoya - 6; Capobianco - 6; Carter - 3; Fernandez - 3; Yeo - 3; Gueye - 2; Chadwick - 1) Opponents - 78.

Double-Digit Rebounding:

Valpo - 9. (Gueye - 4; Fernandez - 2; Capobianco - 1; Coleman - 1; Peters - 1) Opponents - 4.

Double Doubles:

Valpo - 5. (Fernandez - 2; Capobianco - 1; Coleman - 1; Peters - 1) Opponents - 4.

Dunks:

Valpo - 57. (Fernandez - 22; Coleman - 13; Gueye - 9; Peters - 4; Capobianco - 3; Dority - 2; Yeo - 2; Adekoya - 1; Williams - 1) Opponents - 33.

- Yeo contributed five points, three rebounds and a team-best three assists in his debut against Murray State.

- Yeo was named an Indiana All-Star as a senior after earning Junior All-Star recognition the previous season.
- Yeo led Triton [Ind.] H.S. to the 1A state championship game as a senior.

Keith Carter

- Carter hit a pair of key first-half 3-pointers 6 last time out in an eight-point effort in the win -5 at Milwaukee.
- Carter scored all eight of his points in the 0
- final six minutes in the win at YSU. Carter hit all three of his field goal attempts, including two 3's, and dished out five assists in the win over Milwaukee. 2 2
- Carter scored 10 points and grabbed five 3 rebounds at Oakland.
 - Carter scored a team-high 19 points on 7-of-8 shooting, including 13 (5-5) in the second
 - half, in the win over UIC.
- Carter kicked off his Valpo career with eight points and five assists in the win over Southeastern.
- Carter debuted for the Crusaders in Decem-
- ber and has three seasons of eligibility at Valpo.
- Carter transferred to Valpo from Saint Louis 2 at the semester break last season.

 - Carter was runner-up for Illinois Mr. Basketball 2012 at Proviso East H.S. to Jabari Parker.



Contact: AARON LEAVITT Aaron.Leavitt@valpo.edu **Office:** 219.464.6953 **Cell:** 219.476.6680 www.valpoathletics.com Valpo Sports Media Relations Athletics-Recreation Center 1009 Union Street Valparaiso IN 46383

2013-14 Valparaiso Men's Basketball Roster

#	Name	Pos.	Ht.	Wt.	Yr.	Hometown/High School [Prev. School]
0	Keith Carter	G	6-0	185	So.	Maywood, Ill./Proviso East [Saint Louis]
2	Jordan Coleman	G	6-5	190	Sr.	North Hollywood, Calif/Calabasas [Southwestern Illinois College/Hawai'i]
4	LaVonte Dority	G	6-1	200	Sr.	Chicago, Ill./Foreman [USF]
5	Bobby Capobianco	F	6-10	235	$5^{\text{th}}/\text{Sr.}$	Loveland, Ohio/Loveland [Indiana]
10	Moussa Gueye	С	7-0	270	$5^{\text{th}}/\text{Sr.}$	Thies, Senegal/[Alabama/Lake Lane (Ill.) College]
11	Clay Yeo	G/F	6-4	180	Fr.	Bourbon, Ind./Triton
14	Vashil Fernandez	F	6-10	245	Jr.	Kingston, Jamaica/Princeton Day [Md.] Academy
15	Lexus Williams	G	5-11	155	Fr.	Chicago, Ill./Marist
22	Nick Davidson	G	6-3	200	Fr.	Merrillville, Ind./Andrean
23	Jubril Adekoya	F	6-7	225	Fr.	Tinley Park, Ill./Andrew
25	Alec Peters	F	6-8	225	Fr.	Washington, Ill./Washington
32	David Chadwick	F	6-9	220	Sr./Jr.	Charlotte, N.C./Hargrave Military Academy [Rice]
	E. Victor Nickerson	G/F	6-7	195	Jr.^	Atlanta, Ga./Norcross [Charlotte]
5 10 11 14 15 22 23 25	Bobby Capobianco Moussa Gueye Clay Yeo Vashil Fernandez Lexus Williams Nick Davidson Jubril Adekoya Alec Peters David Chadwick E. Victor Nickerson	F C G/F F G F F F G/F	6-10 7-0 6-4 6-10 5-11 6-3 6-7 6-8 6-9 6-7	235 270 180 245 155 200 225 225 220 195	5 th /Sr. 5 th /Sr. Fr. Jr. Fr. Fr. Fr. Fr. Sr./Jr. Jr.^	Loveland, Ohio/Loveland [Indiana] Thies, Senegal/[Alabama/Lake Lane (III.) College] Bourbon, Ind./Triton Kingston, Jamaica/Princeton Day [Md.] Academy Chicago, III./Marist Merrillville, Ind./Andrean Tinley Park, III./Andrew Washington, III./Washington Charlotte, N.C./Hargrave Military Academy [Rice]

^ - must sit out entire 2013-14 season due to NCAA transfer regulations; will have two seasons of eligibility remaining

Coaching Staff

Head Coach: **Bryce Drew** (Valparaiso, 1998) – 3rd season Assistant Coaches: **Roger Powell Jr.** – 3rd season; **Luke Gore** – 12th season; **Matt Lottich** – 1st season Director of Basketball Operations: **Will Phipps** – 3rd season Graduate Assistant/Strength Coach: **Derek Bol** – 2nd season Graduate Manager: **Ben Boggs** – 1st season

Valpo All-Time Versus				
	Green Bay	/		
Date	Site	W/L	Score	
Jan. 12, 2008	Valparaiso, Ind.	W	82-73	
Feb. 7, 2008	Green Bay, Wis.	L(ot)	76-71	
Mar. 4, 2008	Valparaiso, Ind.	W	75-67	
Jan. 24, 2009	Valparaiso, Ind.	L	83-76	
Feb. 18, 2009	Green Bay, Wis.	L	76-61	
Jan. 2, 2010	Valparaiso, Ind.	L	64-58	
Jan. 31, 2010	Green Bay, Wis.	W	84-79	
Jan. 23, 2011	Valparaiso, Ind.	L	63-61	
Feb. 21, 2011	Green Bay, Wis.	L(ot)	81-80	
Dec. 31, 2011	Valparaiso, Ind.	W	90-87	
Jan. 26, 2012	Green Bay, Wis.	L	75-60	
Jan. 23, 2013	Valparaiso, Ind.	W	73-61	
Mar. 2, 2013	Green Bay, Wis.	W	75-56	
Mar. 9, 2013	Valparaiso, Ind.	W	70-69	
Jan. 29, 2014	Valparaiso, Ind.	W	75-60	
(only games since joining Horizon League listed)				
All-time series: Green Bay leads 26-20				

All-time series: Green Bay leads 26-20 At Valpo: Valpo leads 14-9 At Green Bay: Green Bay leads 16-5 At neutral sites: Tied 1-1

Pronunciation Guide

Jubril Adekoya: juh-BRILL add-uh-KOY-uh LaVonte Dority: la-VON-tay Vashil Fernandez: va-SHEEL Moussa Gueye: MOO-suh GAY Clay Yeo: YO

Among the Horizon League Leaders

Individual Leaders (within top 5)

Inuiviaua	i Deauers (within	top 2)	
Lavonte Dority	3-Point Pct.	2nd	.438
Lavonte Dority	Free Throw Pct.	3rd	.847
Lavonte Dority	Scoring	5th	17.0
Lavonte Dority	3-Pointers/Game	5th	2.1
Vashil Fernandez	Blocked Shots	4th	1.7
Moussa Gueye	Blocked Shots	2nd	2.0
Team L	eaders (within to	p 3)	
Rebounding Offense		1st	37.9
Rebounding Defense		1st	31.5
Rebounding Margin		1st	+6.4
Scoring Margin		2nd	+7.3
Field Goal Pct. Defer	ise	2nd	.389
3-Point Pct.		2nd	.377
Blocked Shots		2nd	5.3
Scoring Offense		3rd	74.9
Field Goal Pct.		3rd	.476



Contact: AARON LEAVITT Aaron.Leavitt@valpo.edu Office: 219.464.6953 Cell: 219.476.6680 www.valpoathletics.com Valpo Sports Media Relations Athletics-Recreation Center 1009 Union Street Valparaiso IN 46383



Bryce Drew Head Coach 3rd Season 64-31 overall and at Valpo Valparaiso, 1998

Bryce Drew was named head coach of the Valparaiso men's basketball program in May of 2011.

Drew guided the Crusaders to their second straight Horizon League regular season title during the 2012-2013 season and also led Valpo to its first Horizon League Championship crown, returning the Crusaders to the NCAA Tournament for the first time since 2004 - the program's 12th postseason berth in the last 18 seasons. Along the way, Valpo won a school-record 26 games, including a RC and a Division Lest 10 true road victories. Drew guided four players this season who earned postseason honors from the Horizon

record 16 victories at the ARC and a Division I-best 10 true road victories. Drew guided four players this season who earned postseason honors from the Horizon League, including a pair of All-Region honorees in Ryan Broekhoff and Kevin Van Wijk.

Drew led Valpo to 22 victories in his rookie season at the helm of the program, including a 14-4 mark in Horizon League play to capture the league regular season title by two games. He also guided the Crusaders to the Postseason NIT. Drew was honored as the Horizon League Coach of the Year for his efforts on the bench, while he coached two First Team All-League selections in Van Wijk and Broekhoff, the latter of whom was named the league Player of the Year and an Honorable Mention All-American.

Drew, the most decorated player in Crusader men's basketball history, spent the six seasons prior to his hiring as head coach as a member of the Valparaiso coaching staff, including the previous five years as associate head coach. Drew, who helped guide Valpo through their transition into a top-ten league in the Horizon League, became just the fourth new head coach of the Crusader men's basketball program in the last 31 years.

Drew joined the Valparaiso coaching staff prior to the 2005-2006 season, and over his six seasons on the bench as an assistant/associate helped lead the Crusaders to 102 victories. With Drew on the staff, Valpo moved into the Horizon League in 2007-2008 and returned to the postseason with a trip to the College Basketball Invitational, where it won its first-round game at Washington. In his final season as associate head coach, he helped guide the Crusaders to 23 wins and a postseason berth in the CollegeInsider.com Tournament while receiving votes in the ESPN/USA Today Top 25 Coaches Poll for four consecutive weeks.

Drew has coached 13 players who have gone on to play professional basketball overseas. He has helped coach Valparaiso as it has led the Horizon League in scoring twice, while the program also set the Horizon League single-season record for 3-pointers made (330) during the 2007-2008 season. Drew was recognized among the league's and nation's top assistant coaches by Hoop Scoop and Jeff Goodman of FoxSports.com and also has been named among the Top Recruiters of Chicago by the Chicago Sun-Times.

As a student-athlete, Drew cemented himself as the best player in Valparaiso men's basketball history. Drew, who arrived at Valpo after earning Indiana Mr. Basketball honors and being named Indiana Gatorade Player of the Year in 1994, began his career by garnering Mid-Continent Conference Newcomer of the Year and Mid-Con Tournament MVP honors as a freshman. Drew, a four time All-Conference honoree, shined during the conference tournaments, earning All-Tournament Team honors each of his four seasons and picking up three Mid-Continent Conference Tournament MVP awards. He was also twice decorated as Mid-Con Most Valuable Player, one of only four players to be so honored twice in their career. Drew's career culminated as a senior by being named a Third Team All-American by the Basketball Times.

Drew led the Crusaders to four Mid-Continent Conference regular season championships, four tournament titles and three trips to the NCAA Tournament. Drew, the career leader in points (2,142), three-point field goals (364) and assists (626) at Valpo, etched his name into the American consciousness in 1998 when he hit "The Shot" in the first round of the NCAA Tournament to beat Ole Miss. The play, in which Drew caught a tip pass from teammate Bill Jenkins off a full-court feed from Jamie Sykes, won Drew an ESPY award and gave Valpo its first NCAA Tournament win in school history, propelling the Crusaders to the Sweet Sixteen.

Drew also excelled internationally during his time on the court with the Crusaders, playing for the gold-medal winning Team USA at the World University Games in 1997. Following his collegiate career, Drew again made school history when the Houston Rockets drafted him with the 16th pick in the 1998 NBA Draft, the first time a Crusader had been chosen in the first round. Drew's NBA career lasted six seasons with the Rockets, Chicago Bulls, and Charlotte and New Orleans Hornets, with his best season coming in 2000-2001 when he started 41 games for the Bulls, averaging 6.3 points and 3.9 assists per game. A prolific shooter, Drew set a Hornet record when he connected on nine consecutive three-point attempts. He competed in the postseason twice as a pro, with Houston in 1999 and with Charlotte in 2002.

Over the course of his NBA career, Drew scored over 1,000 points and made 37% of his three-point attempts. In 1999, he was honored by the NBA with the Henry P. Iba Citizen Athlete Award for sportsmanship. Drew played alongside 12 NBAAll-Stars during his time in the NBA, including three players who were named among the Top 50 NBA Players of All Time. He also played under a quintet of head coaches who have combined for five NBA Championship rings. Following his six seasons in the NBA, Drew played professionally overseas for a season, playing for Reggio Calabria (Italian Serie A) and Pamesa Valencia (Spanish Liga ACB) before returning to the States to join the Crusader coaching staff.

Drew is twice a member of the Valparaiso University Hall of Fame, as he was inducted as an individual in 2003 and as part of the 1997-1998 Sweet Sixteen team in 2009. He also has been honored as one of the 150 most influential people in Valparaiso University's 150 years.

Drew graduated from Valparaiso in 1998 with a bachelor's degree in sports management and a minor in business. He and his wife Tara reside in Valparaiso.



Contact: AARON LEAVITT Aaron.Leavitt@valpo.edu Office: 219.464.6953 Cell: 219.476.6680 www.valpoathletics.com Valpo Sports Media Relations Athletics-Recreation Center 1009 Union Street Valparaiso IN 46383

#0 Keith Carter Guard * 6'0" * 185 lbs. * Sophomore Maywood, III. * Proviso East [Saint Louis]



2013-14: Sat out first semester of season due to NCAA transfer regulations ... debuted in the starting lineup Dec. 21 against Southeastern, tallying eight points, five assists, three rebounds and two steals ... played a team-high 28 minutes the next day at UCF, going for six points, four assists and three rebounds ... scored five

points and grabbed two rebounds Dec. 29 at East Tennessee State ... went 7-of-8 from the floor in exploding for 19 points in win over UIC Jan. 2 ... went a perfect 5-of-5 in the second half for 13 points to help Crusaders overcome eight-point halftime deficit ... scored 10 points and grabbed five rebounds off the bench Jan. 4 at Oakland ... nailed all three of his field goal attempts, including a pair of 3-pointers, to score 10 points while also handing out a game-high five assists in Jan. 18 win over Milwaukee ... scored all eight of his points in the final 5:30 of Valpo's win at Youngstown State Jan. 24 ... hit a pair of baskets which gave the Crusaders the lead in final 3:30 of win over the Penguins ... scored seven points and tallied career-high three steals in Jan. 29 win over Green Bay ... hit a pair of first-half 3-pointers in eight-point effort Feb. 15 in win at Milwaukee to help Crusaders push out an early lead.

2012-13 (Saint Louis): Appeared in three games for the Billikens as a freshman while dealing with an injury ... scored six points in 21 minutes against Eastern Illinois and three points in 14 minutes versus USC Upstate ... also saw action against Santa Clara ... transferred to Valpo prior to the start of the spring semester.

Prep: A four-year letterwinner for the Pirates ... runner-up for Illinois Mr. Basketball 2012 ... a first-team All-State honoree from both the Associated Press and Chicago Tribune as a senior ... helped lead Proviso East to a runner-up finish in the 4A state championship and a 32-1 record during his final season ... averaged more than 20 points and five assists per game as a senior ... earned All-Conference honors his junior and sophomore seasons ... named MVP of the Proviso West Tournament his senior year after averaging more than 17 ppg during the four-game tourney ... played AAU basketball for Next Level Performance.

Personal: Keith is the son of Keith Carter Sr. and Rosalyn Martin ... major is sports management ... born April 26, 1994.

2013-14 SEASON HIGHS

Points	19, UIC (1/2/14)
Rebounds	5, at Oakland (1/4/14)
Assists	5, twice (M.R. 1/18/14)
Steals	3, Green Bay (1/29/14)
Blocks	1, twice (M.R. 1/25/14)
FG Made	7, UIC (1/2/14)
3PT Made	2, five times (M.R. 2/15/14)
FT Made	4, Green Bay (1/29/14)



Contact: AARON LEAVITT Aaron.Leavitt@valpo.edu Office: 219.464.6953 Cell: 219.476.6680 www.valpoathletics.com Valpo Sports Media Relations Athletics-Recreation Center 1009 Union Street Valparaiso IN 46383

#2 Jordan Coleman Guard * 6'5" * 190 lbs. * Senior North Hollywood, Calif. * Calabasas [Southwestern Illinois College/Hawai'i]



2013-14: Set new career high in season opener, pouring in team-high 16 points in win over Murray State Nov. 8 ... output against Racers was highlighted by 8-of-8 effort from foul line ... also matched career best with eight rebounds ... scored 14 points in Nov. 10 win over North Park, while also adding four rebounds, three

assists, two steals and two blocked shots ... led Crusaders with 15 points and eight rebounds at Illinois Nov. 13 ... went 9-of-10 from the free throw line en route to 11 points and seven rebounds at Ohio Nov. 17 ... scored 12 points at Evansville Nov. 20 ... matched career best with 16 points on 6-of-7 shooting from the field in win over James Madison Nov. 23 ... also set new career high with four assists against the Dukes ... scored 15 points, including 7-of-8 from the foul line, to help in win against UCF Nov. 26 ... played just eight minutes due to injury Nov. 29 against Mercer, missing Nov. 30 game versus Cincinnati Christian ... returned to lineup Dec. 4 at Ball State with nine points and seven rebounds ... scored 10 of his 12 points in Dec. 14 come-from-behind win over Loyola Marymount in the second half ... totaled 13 points, team-high six rebounds and three assists without committing a turnover Jan. 2 in HL-opening win over UIC ... scored 12 points, all in the first half, and handed out three assists at Oakland Jan. 4 ... led Crusaders with 10 points Jan. 10 against Wright State ... missed Jan. 15 game at Detroit due to injury ... returned against Milwaukee Jan. 18 with eight points on 3-of-4 shooting in the win ... converted key 3point play with 4:11 to play against the Panthers to help secure the win ... scored all seven of his points in Feb. 1 win at UIC in the second half ... picked up first career double-double in Feb. 15 win at Milwaukee, scoring 14 points and grabbing a career-high 11 rebounds ... was a perfect 5-of-5 from the floor in the win over the Panthers.

2012-13: Made his debut as a junior for the Crusaders ... appeared in 29 games off the bench for Valpo, averaging 14.9 minutes and 4.4 points per game ... debuted against Georgia Southern Nov. 19, scoring 15 points in 24 minutes ... connected on all four of his 3-point attempts against the Eagles ... also grabbed five rebounds in the season-opening win ... made first five triples of his Crsuader career ... played a season-high 27 minutes at Nebraska, scoring six points and recording six rebounds ... scored eight points in back-to-back games Nov. 18 at Kent State and Nov. 23 vs. Chicago State ... tallie season-best four steals Dec. 22 in win over Purdue Calumet ... scored 10 points in win at Murray State Dec. 29 ... approached a double-double in Horizon League victory over Cleveland State Jan. 4, ending the night with nine points and a season-best eight rebounds ... scored eight points at Youngstown State Jan. 30 ... recorded nine points and four rebounds, including three offensive, in victory against UIC Feb. 5.

Southwestern Illinois College: Played in 27 games as a sophomore at Southwestern Illinois Junior College last year ... an All-Conference honoree ... helped team to 21 victories ... finished second on the team with 10.2 points per game ... also averaged three rebounds and three assists per game.

Hawai'i: Appeared in two games off the bench for the Warriors in the 2010-2011 season.

Prep: Played at Calabasas High School (Calif.) ... averaged 19.8 points and 5.5 rebounds per game during senior season ... first-team All-California Interscholastic Federation honoree ... named Player of the Year by the Ventura County Coaches Association ... also named

CAREER HIGHS (at Valpo)		league MVP, as well as team MVP.	2013	-14 SEASON HIGHS
Points	16, twice (M.R. 11/23/13)		Points	16, twice (M.R. 11/23/13)
Rebounds	11, at Milwaukee (2/15/14)	Personal: Jordan is the son of Jennifer	Rebounds	11, at Milwaukee (2/15/14)
Assists	4, James Madison (11/23/13)	Duren Coleman and Hugh and Tanya	Assists	4, James Madison (11/23/13)
Steals	4, Purdue Calumet (12/22/12)		Steals	2, three times (M.R. 12/29/13)
Blocks	2, four times (M.R. 1/29/14)	born September 19, 1992.	Blocks	2, twice (M.R. 1/29/14)
FG Made	6, James Madison (11/23/13)		FG Made	6, James Madison (11/23/13)
3PT Made	4, Georgia Southern (11/9/12)		3PT Made	2, twice (M.R. 11/20/13)
FT Made	9, at Ohio (11/17/13)		FT Made	9, at Ohio (11/17/13)



Contact: AARON LEAVITT Aaron.Leavitt@valpo.edu Office: 219.464.6953 Cell: 219.476.6680 www.valpoathletics.com Valpo Sports Media Relations Athletics-Recreation Center 1009 Union Street Valparaiso IN 46383

#4 LaVonte Dority Guard * 6'1" * 200 lbs. * Senior Chicago, III. * Foreman [USF]

2013-14: Opened season with nine-point effort in win over Murray State Nov. 8 ... scored driving layup with less than nine seconds to play to secure the victory over the Racers ... nearly perfect from the floor in Nov. 10 win over North Park, going 7-of-8 from the field, including 5-of-6 from beyond the arc for a career-high 21 points ... scored 12 points at Illinois Nov. 13 ... hit six shots from the floor and 6-of-7 from the foul line for team-high 20 points Nov. 17 at Ohio ... scored 17 points on 6-of-10 shooting at Evansville Nov. 20, to go with three rebounds and three assists ... recorded 15 points and also tallied three rebounds and five assists, while setting a new career high with three steals in Nov. 23 win

over James Madison ... went perfect 7-of-7 from foul line in 12-point effort in Nov. 26 win over UCF ... set then career high with 31 points in tripleovertime game against Mercer Nov. 29 in 52 minutes of action ... tallied seven made field goals and smashed career best with 14 free throws against the Bears ... also set career bests with five rebounds and six assists versus Mercer ... led Crusaders with 16 points, including three 3-pointers, in Dec. 4 win at Ball State ... matched game high with 21 points on career-best nine baskets against Saint Louis Dec. 7 ... scored 15 of his points in the second half, including game-tying layup with 3.8 seconds to play before SLU buzzer-beater ... scored all 10 of his points in the second half of come-from-behind win over Loyola Marymount Dec. 14 ... went 7-of-9 from the floor, including 4-of-5 from 3-point range, for team-high 18 points in just 17 minutes in victory against Southeastern Dec. 21 ... led Crusaders with 14 points at UCF Dec. 22 ... scored team-best 14 points Dec. 29 at East Tennessee State ... matched career high with six assists while also scoring 14 points for the third straight game in win over UIC Jan. 2 ... led Crusaders with 20 points, including four 3-pointers, and also handed out five assists Jan. 4 at Oakland ... scored 20 points, including a 13-of-16 effort from the foul line, in win at Detroit Jan. 15 ... tied career highs for field goals (9) and 3-pointers (5) made, as well as rebounds (5) in 27-point effort in victory over Milwaukee Jan. 18 ... scored 19 of his points in the first half, staking Valpo to a 10-point halftime lead ... named HL co-Player of the Week for his efforts against Detroit and Milwaukee ... made it back-to-back 27-point outputs, leading all players in win at Youngstown State Jan. 23 ... finished 8-of-12 from the floor, including 3-of-4 from downtown, and 8-of-8 from the foul line against the Penguins ... tied for team-high honors with 10 points Jan. 25 at Cleveland State ... led way with 26 points on 9-of-12 shooting in win over Green Bay Jan. 29 ... connected on all six of his free throw attempts as well ... scored 14 points in the first seven-plus minutes to help stake Valpo to early double-figure lead ... set a new career best with 33 points in win at UIC Feb. 1 ... scored 22 points in the first half of the win over the Flames, capped by an NBA-range 3-pointer right before the halftime horn ... shot 10-of-15 from the floor, 5-of-6 from 3-point range and 8-of-10 from the foul line ... set new career best as well for field goals made and matched career highs for 3-pointers made, rebounds (5) and steals (3) ... earned Horizon League Player of the Week honors for his games against Green Bay and UIC ... tallied 13 points, four rebounds and four assists Feb. 7 against Detroit ... scored 11 points and dished out five assists without committing a turnover in Feb. 9 win over Oakland ... led the way with 19 points in Feb. 15 win at Milwaukee ... scored 13 of his points in the second half of the win.

2012-13: Became eligible to play for the Crusaders in Dec. 15 game at Missouri State ... appeared in each of the final 25 games of the season, making four starts ... named Horizon League Sixth Man of the Year ... earned team's Homer W. Drew Sr. Memorial Award, awarded to the team's most improved player ... averaged 8.6 points per game, third-best on the team ... scored in double figures on nine occasions and led Valpo in scoring three times, all in his first four games as a Crusader ... shot 82.7% from the free throw line on the season ... opened Crusader career with 20 point effort in win at Missouri State Dec. 15 ... connected on three 3-pointers against the Bears and also went 9-of-10 from the foul line ... named Horizon League co-Newcomer of the Week following his impressive debut ... followed with 14 points at Oakland two nights later ... scored 19 points, including a 10-of-12 mark from the free throw line, in victory over Purdue Calumet Dec. 22 ... hit all eight of his free throw attempts in 10-point effort versus Loyola Jan. 2 ... made a mark in his return to Chicago, scoring 18 points on 6-of-11 shooting, including three triples, in win at UIC Jan. 9 ... scored 13 points each in league games at Youngstown State (Jan. 30) and at home against UIC (Feb. 5) ... handed out season-high five assists in win over Milwaukee Feb. 1 ... tallied 12 points in front of national TV audience in BracketBusters victory against Eastern Kentucky Feb. 23 ... named the Male Newcomer of the Year for Valpo Athletics by Valparaiso's Student-Athlete Advisory Committee.

South Florida: Played in nine games, including seven starting assignments, in 2011-2012 before deciding to transfer ... averaged three points per game ... shot 45.5 percent from three-point range ... six-point, three-rebound effort against Florida Southern (Nov. 16) ... scored career-high eight points in 16 minutes against Georgia Southern (Nov. 23) ... appeared in 26 games off the bench for the Bulls as a freshman ... tallied season-high seven points against Liberty (Nov. 23) ... hauled in three rebounds against Texas Tech (Nov. 27) ... handed out four assists against Notre Dame (Feb. 12).

Prep: A product of Edwin G. Foreman High School in Chicago ... averaged 20 points, six assists and 4.8 rebounds ... earned First Team All-City honors,

	CAREER	HIGHS	(at Valpo)
nts			33, at UIC (2/

Points	33, at UIC (2/1/14)
Rebounds	5, three times (M.R. 2/1/14)
Assists	6, twice (M.R. 1/2/14)
Steals	3, twice (M.R. 2/1/14)
Blocks	1, four times (M.R. 1/25/14)
FG Made	10, at UIC (2/1/14)
3PT Made	5, three times (M.R. 2/1/14)
FT Made	14, Mercer (11/29/13)

as well as All-Conference and All-State accolades ... helped the Hornets finish 19-7 in the Chicago Public League ...rated by ESPN as one of the top 50 point guards in the country ... played AAU with Illinois Heat and Chicago Elite.

Personal: Lavonte is the son of Lorenzo James and Toya Dority ... major is communication ... born October 28, 1991.

2013-14 SEASON HIGHS Points 33, at UIC (2/1/14) Rebounds 5, three times (M.R. 2/1/14) Assists 6, twice (M.R. 1/2/14) Steals 3, twice (M.R. 2/1/14)

Blocks

FG Made

3PT Made FT Made

0, 00100 (10110 172/11)
3, twice (M.R. 2/1/14)
1, twice (M.R. 1/25/14)
10, at UIC (2/1/14)
5, three times (M.R. 2/1/14)
14, Mercer (11/29/13)



Contact: AARON LEAVITT Aaron.Leavitt@valpo.edu Office: 219.464.6953 Cell: 219.476.6680 www.valpoathletics.com

Valpo Sports Media Relations Athletics-Recreation Center 1009 Union Street Valparaiso IN 46383

#5 Bobby Capobianco Forward * 6'10" * 235 lbs. * 5th/Senior Loveland, Ohio * Loveland [Indiana]

2013-14: Opened season with nine-point, four-rebound effort in win over Murray State Nov. 8 ... matched career best with a pair of 3-point makes against the Racers ... went 5-of-6 from the floor for 12 points to go with four rebounds Nov. 10 in victory over North Park ... hit a pair of 3-pointers to score six points at Illinois Nov. 13 ... perfect 4-for-4 from the floor for nine points at Evansville Nov. 20 ... set a number of season highs off the bench in the win over UCF Nov. 26 ... scored 14 points on 5-of-6 shooting against the Knights while also



tallying nine rebounds, three blocks and three steals ... the three blocked shots was also a new career best ... picked up first career doubledouble while playing 38 minutes off the bench in triple-overtime game versus Mercer Nov. 29 ... scored career-high 23 points, 18 of which came after halftime, and pulled down 10 rebounds against the Bears ... set new career highs with eight baskets and seven free throws ... made all three of his field goal attempts in 8-point, 4-assist effort in just 12 minutes against Cincinnati Christian Nov. 30 ... registered 14 points and eight rebounds in Dec. 7 game against Saint Louis ... hit pair of 3-pointers in six-point, five-rebound game versus Southeastern Dec. 21 ... went for seven points and five rebounds next day against UCF ... tallied seven points, including five free throws, and five rebounds in Jan. 2 win over UIC ... knocked down a career-best eight free throws on 10 attempts in 10-point effort at Detroit Jan. 15 ... tallied six points and five rebounds in win over Green Bay Jan. 29 ... narrowly missed a double-double in Feb. 9 win against Oakland, scoring 10 points and grabbing nine rebounds, including six offensive boards ... scored five of his points during 7-2 spurt inside game's final four minutes.

Summer of 2013: Traveled with Athletes in Action squad on trip to Jamaica.

2012-13: Played in 30 games in his first season as a Crusader, making one start ... averaged 5.9 points and 4.5 rebounds per game ... connected on 55.1% of his field goal attempts ... scored in double figures on six occasions ... posted double-double in his Valpo debut, scoring 10 points and grabbing a season-high 11 rebounds in win over Chicago State Nov. 23 ... became first Crusader to debut with a double-double since 2005 ... scored 10 points apiece in wins over Missouri State (Dec. 15) and IUPUI (Dec. 20) ... nearly tallied a double-double at Oakland Dec. 17, scoring nine points - including a pair of 3-pointers - and pulling down nine rebounds ... tallied eight points and nine rebounds in Horizon League win over Milwaukee Feb. 1 ... approached a triple-double in league win against UIC Feb. 5, finishing the night with 10 points, nine rebounds and nine assists ... nine assists marked by far a season-high ... became first player in NCAA to post that stat line off the bench in nearly five years ... followed up with 13 points in just 13 minutes at Cleveland State Feb. 9 ... named Horizon League co-Newcomer of the Week Feb. 11 following his previous two games ... totaled 16 points on 7-of-8 shooting to go with seven rebounds in regular season finale at Green Bay Mar. 2 ... earned league's Newcomer of the Week honor to cap regular season.

2011-12: Sat out season in accordance with NCAA transfer regulations ... retains two years of eligibility ... spent summer of 2012 traveling with U.S. Eagles men's basketball team on a tour of East Asia, averaging 17 points and nine rebounds per game.

Indiana: Appeared in 57 games over two seasons with the Hoosiers ... made five starts for IU as a freshman ... totaled 96 points and 112 rebounds over his two years ... set a career high as a freshman with eight points against Northwestern ... pulled down 10 rebounds in win over George Mason ... an All-Big Ten Academic Team selection

Prep: A four-year letterwinner with the Tigers ... earned a top-100 ranking in the Class of 2009 from ESPN.com ... finished prep career as Loveland's all-time leading scorer, rebounder and shot blocker ... named league Player of the Year as a senior ... averaged a double-double in each of his final three seasons ... played in the Ohio North/South All-Star game ... also chosen to participate in the NBA Players

CAREER HIGHS (at Valpo)

	、 ・ ・ ・
Points	23, Mercer (11/29/13)
Rebounds	11, Chicago State (11/23/12)
Assists	9, UIC (2/5/13)
Steals	3, twice (M.R. 11/26/13)
Blocks	3, UCF (11/26/13)
FG Made	8, Mercer (11/29/13)
3PT Made	2, four times (M.R. 12/21/13)
FT Made	8, at Detroit (1/15/14)

Association camp ... played AAU for prestigious Indiana Elite program, which was the national runner-up in 2008.

Personal: Bobby is the son of Bob and Barbara Capobianco ... graduated with a bachelor's degree in sports media journalism from Valparaiso ... working towards his master's degree in sports media ... born October 22, 1990.

Points	23, Mercer (11/29/13)
Rebounds	10, Mercer (11/29/13)
Assists	4, Cincinnati Christian (11/30/13)
Steals	3, UCF (11/26/13)
Blocks	3, UCF (11/26/13)
FG Made	8, Mercer (11/29/13)
3PT Made	2, three times (M.R. 12/21/13)
FT Made	8, at Detroit (1/15/14)



Contact: AARON LEAVITT Aaron.Leavitt@valpo.edu Office: 219.464.6953 Cell: 219.476.6680 www.valpoathletics.com

Valpo Sports Media Relations Athletics-Recreation Center 1009 Union Street Valparaiso IN 46383

#10 Moussa Gueye Center * 7'0" * 270 lbs. * 5th/Senior Thies, Senegal * SEED Academy [Alabama/Lake Land (III.) College]



2013-14: Eligible to play immediately for Valparaiso as a graduate transfer ... has one season of eligibility remaining ... made Crusader debut Nov. 8 in the starting lineup against Murray State, tallying four points, six rebounds and two blocked shots ... scored nine points, grabbed four rebounds and blocked three shots in

just 15 minutes of action Nov. 10 in win over North Park ... followed with another three-block effort at Illinois Nov. 13, also coming up with a pair of steals ... went for seven points and five rebounds, along with two blocked shots, Nov. 17 at Ohio ... set new Crusader high with four blocked shots and also added six points and four rebounds at Evansville Nov. 20 ... pulled down 11 rebounds in win over James Madison Nov. 23, the first double-figure rebounding effort of his career ... scored eight points in win over UCF Nov. 26 ... posted six points and six rebounds before fouling out Nov. 29 against Mercer ... scored a then career-high 10 points in victory against Cincinnati Christian on Nov. 30 ... blocked three shots in win at Ball State Dec. 4 ... tallied six points, tied season high with four blocked shots and set new career best with 13 rebounds versus Saint Louis Dec. 7 ... registered six points, eight rebounds and two blocks in win Dec. 14 over Loyola Marymount ... six of his eight boards against the Lions came on the offensive end ... led all players with 11 rebounds while also scoring three points and blocking two shots Jan. 4 at Oakland ... totaled seven points and seven rebounds Jan. 10 versus Wright State ... pulled down six rebounds in 15 minutes off the bench Jan. 15 at Detroit ... scored four points and led all players with 12 rebounds, one off his career high, in victory over Milwaukee Jan. 18 ... set new career high with 11-point effort Jan. 23 in win at Youngstown State, also pulling down six rebounds ... hit all five of his free throw attempts against the Penguins, also a career best ... posted four points and five rebounds in Feb. 1 win at UIC ... matched season best with four blocked shots and also paced Crusaders with six rebounds Feb. 7 versus Detroit ... tied Crusader singlegame record and set new career high with seven blocked shots Feb. 9 in win over Oakland ... also matched his season best with four made field goals against the Grizzlies, scoring nine points ... blocked four shots and grabbed five rebounds in just 12 minutes of play in Feb. 15 win at Milwaukee.

Alabama: Started 27 of 36 games in his junior season of eligibliity for the Crimson Tide in 2012-13 ... helped Alabama to 23 wins and a spot in the NIT quarterfinals ... averaged 3.9 rebounds and 1.4 blocks per game ... posted 1.9 blocks per game within SEC play, ranking third in the league ... blocked a season-best five shots against Kentucky ... pulled down career-high nine rebounds apiece against Lamar and Oakland ... appeared in 12 games, starting three times, in 2011-12 as a redshirt sophomore after recovering from an offseason injury ... blocked a career-best six shots in his first career start against Tennessee.

Lake Land [III.] College: Missed entire 2010-11 season due to injury ... rated as a four-star recruit by Rivals.com and a consensus pick as one of the top junior college centers in the nation ... named conference Freshman of the Year in his first season in 2009-10, averaging 10.3 points, 8.7 rebounds and 3.5 blocks per game.

Personal: Moussa is the son of the late Alioune Gueye and Lissoune Ly Sall ... working towards his master's degree in sports administration.

2013-1	14 SEASON HIGHS
Points	11, at Youngstown St. (1/23/14)
Rebounds	13, Saint Louis (12/7/13)
Assists	2, twice (M.R. 12/7/13)
Steals	2, four times (M.R. 12/21/13)
Blocks	7, Oakland (2/9/14)
FG Made	4, twice (M.R. 2/9/14)
3PT Made	
FT Made	5, at Youngstown St. (1/23/14)
3PT Made	· · · · · · · · · · · · · · · · · · ·



Contact: AARON LEAVITT Aaron.Leavitt@valpo.edu Office: 219.464.6953 Cell: 219.476.6680 www.valpoathletics.com Valpo Sports Media Relations Athletics-Recreation Center 1009 Union Street Valparaiso IN 46383

#11 Clay Yeo Guard/Forward * 6'4" * 180 lbs. * Freshman Bourbon, Ind. * Triton

2013-14: Debuted for the Crusaders Nov. 8 against Murray State, helping Valpo to win with five points, three rebounds and team-high three assists ... poured in 15 points on 6-of-8 shooting in Nov. 10 win over North Park ... also led Crusaders against the Vikings with five assists while committing just one turnover ... scored three points and grabbed four rebounds Nov. 13 at Illinois ... helped key second-half run to give Crusaders a late lead Nov. 17 at Ohio ... ended night with seven points ... went 4-of-5 from the field, including three 3-



pointers, for 11 points in team-high 30 minutes Nov. 30 in win over Cincinnati Christian ... also dished out five assists without committing a turnover in the win over the Eagles ... tallied nine points and six rebounds in Dec. 4 win at Ball State ... earned first career start in Dec. 14 win over Loyola Marymount ... returned to action Jan. 10 against Wright State after missing previous three games ... after not scoring since Dec. 21, scored five straight points early on in the second half to give Valpo the lead for good in Jan. 15 win at Detroit ... scored eight points in 16 minutes off the bench at Cleveland State Jan. 25 ... after playing just three minutes in the previous three games, played 25 key minutes off the bench in Feb. 9 win over Oakland ... limited NCAA career 3-point leader Travis Bader to just 1-of-8 3-point shooting while in the game ... hit a career-high four 3-pointers, including game-winning triple with 7.4 seconds to play to break the tie ... named Horizon League Freshman of the Week for his effort against the Grizzlies.

Prep: A four-year letterwinner for the Trojans ... helped Triton to a berth in the Indiana 1A state championship game as a senior, tallying 26 points and six rebounds in the title game ... named an Indiana All-Star as a senior after earning a spot on the state's Junior All-Star team the previous year ... Third Team All-State honoree by the Associated Press as a senior ... also helped Triton to state title game as a sophomore ... a four-time All-Conference honoree ... ended his career as Triton's all-time leading scorer ... also earned letters in golf, tennis, track and field and volleyball ... earned a sectional championship in the high jump ... played AAU basketball for MBA Select.

Personal: Clay is the son of Russ and Jenifer Yeo ... major is sports management ... born October 9, 1994.

2013-14 SEASON HIGHS

Points	15, North Park (11/10/13)
Rebounds	6, at Ball St. (12/4/13)
Assists	5, twice (M.R. 11/30/13)
Steals	2, vs. Southeastern (12/21/13)
Blocks	2, Oakland (2/9/14)
FG Made	6, North Park (11/10/13)
3PT Made	4, Oakland (2/9/14)
FT Made	3, Murray St. (11/8/13)



Contact: AARON LEAVITT Aaron.Leavitt@valpo.edu Office: 219.464.6953 Cell: 219.476.6680 www.valpoathletics.com

Valpo Sports Media Relations Athletics-Recreation Center 1009 Union Street Valparaiso IN 46383

#14 Vashil Fernandez Forward * 6'10" * 245 lbs. * Junior Kingston, Jamaica * Princeton Day [Md.] Academy



3) 3) 4) 4) 4) 3)

2013-14: Set new career high with 14 points and also grabbed seven rebounds off the bench in season-opening win over Murray State Nov. 8 ... went 5-of-7 from the floor, including a pair of dunks ... pulled down eight rebounds and matched career high with four blocked shots Nov. 10 in win over North Park ... secured five rebounds Nov. 13 at Illinois ... made four free throws and also grabbed five rebounds in 13 minutes at Ohio Nov. 17 ... picked up first career double-double in Nov. 30 win over Cincinnati Christian ... scored 11 points, including a career-best five free throws, and recorded a career-

high 12 rebounds in the winning effort ... came up with a pair of huge baskets in second half of come-from-behind win over Loyola Marymount Dec. 14 ... had a dunk to give Valpo a three-point lead with eight minutes to play, and a second-chance hook shot to make it a five-point lead with six minutes to go ... tallied seven points, including three dunks, seven rebounds and three blocked shots in Dec. 21 win over Southeastern ... finished with second career double-double Dec. 29 at East Tennessee State, posting 10 points and a career-best 14 rebounds ... played entire second half against the Bucs, scoring 10 points and grabbing nine rebounds in the final 20 minutes alone ... made first career start Jan. 2 in win over UIC, posting four points, three rebounds and two blocked shots ... pulled down five rebounds and blocked three shots at Oakland Jan. 4 ... tallied six points, seven rebounds and a career-best five blocked shots Jan. 10 against Wright State ... posted eight points and five rebounds in Jan. 15 win at Detroit ... registered seven points, six rebounds and a pair of blocks Jan. 18 in victory over Milwaukee ... went for five points, six rebounds and four blocks Jan. 29 in win over Green Bay ... matched program record for blocks in a single game, rejecting seven shots Feb. 1 at UIC ... blocked four shots in the first half and followed with three second-half rejections ... also paced Crusaders against the Flames with seven rebounds

Summer of 2013: Traveled with an Athletes in Action team to New Zealand in August ... played for Jamaica in its first-ever appearance at the FIBA Americas Championship in September ... appeared in four games for Jamaica ... picked up a blocked shot in win over Argentina, the world's third-ranked team ... grabbed two rebounds against eventual champions Mexico.

2012-13: Made 27 appearances off the bench in his first year playing for the Crusaders ... scored 30 points and grabbed 38 rebounds on the season ... averaged one blocked shot per 11 minutes of playing time ... opened Crusader career with five points, including a pair of dunks, and three rebounds in win over Georgia Southern Nov. 9 ... blocked season-high four shots in front of a national TV audience against Northern Illinois Nov. 13 ... blocked two shots in win at Kent State Nov. 18 ... grabbed five rebounds at Saint Louis Dec. 2 ... set season high with six rebounds in victory over Purdue Calumet Dec. 22, a mark he would match in just 10 minutes in BracketBusters win over Eastern Kentucky Feb. 23 ... combined to go 5-of-7 from the floor, including three dunks, in wins over Milwaukee Jan. 12 and Feb. 1 ... blocked two shots apiece in back-to-back league games against Milwaukee and UIC in early February ... named to the NABC Honors Court ... member of Horizon League Academic Honor Roll.

Summer of 2012: Made his senior international debut for Jamaica at the 2012 FIBA Men's Central American and Caribbean Basketball Championship (Centrobasket) ... debuted in win over U.S. Virgin Islands, grabbing a rebound in two minutes of action ... played three minutes and pulled down a board in bronze medal win against Panama, Jamaica's top-ever finish at the tournament.

2011-12: Sat out his first season at Valparaiso.

Prep: Concluded high school career at Princeton Day Academy in Maryland ... came on strong later in the season, posting a double-double over the second half of the year while also registering nearly five blocks per game ... helped Princeton Day to National Christian Schools Athletics Association (NCSAA) regional title ... previously played at Calabar H.S. in Jamaica ... averaged nearly a triple-double in points, rebounds and blocked shots ... led conference

		during 2009-2010 season in both rebounds		
	CAREER HIGHS	and blocked shots one of the founding play-	20	13-14 SEASON HIGHS
Points	14, Murray St. (11/8/13)	ers of the Jamaica Basketball Academy	Points	14, Murray St. (11/8/13
Rebounds	14, at East Tennessee St. (12/29/13)		Rebounds	14, at East Tennessee St. (12/29/13
Assists	1, ten times (M.R. 2/1/14)	2008-2009 and 2009-2010.	Assists	1, six times (M.R. 2/1/14
Steals	1, seven times (M.R. 2/1/14)		Steals	1, five times (M.R. 2/1/14
Blocks	7, at UIC (2/1/14)	Personal: Vashil is the son of Sophia Green	Blocks	7, at UIC (2/1/14
FG Made	5, twice (M.R. 12/29/13)		FG Made	5, twice (M.R. 12/29/13
3PT Made		January 16, 1992.	3PT Made	
FT Made	5, Cincinnati Christian (11/30/13)		FT Made	5, Cincinnati Christian (11/30/13



Contact: AARON LEAVITT Aaron.Leavitt@valpo.edu Office: 219.464.6953 Cell: 219.476.6680 www.valpoathletics.com Valpo Sports Media Relations Athletics-Recreation Center 1009 Union Street Valparaiso IN 46383

#15 Lexus Williams Guard * 5'11" * 155 lbs. * Freshman Chicago, III. * Marist

2013-14: Debuted for the Crusaders, playing 21 minutes off the bench in win over Murray State Nov. 8 ... finished season opener with eight points ... scored six points, led Crusaders with four steals and dished out four assists without a turnover in Nov. 10 win over North Park ... scored five points and grabbed four rebounds Nov. 13 at Illinois ... also did not commit a turnover in 26 minutes of action ... scored eight points in 29 minutes off the bench Nov. 20 at Evansville, also adding four assists ... earned first career start against

James Madison on Nov. 20 at Evansyme, also adding four assists ... earlied first career start against James Madison on Nov. 23, responding with 12 points (5-7 FG, 2-3 3PT) and four steals ... scored nine points in first 6:07 en route to a 10point, four-assist effort in victory over UCF Nov. 26 ... set new career high in scoring in the first half alone Nov. 29 against Mercer, eventually playing 51 minutes in the triple-overtime game and scoring 15 points ... made it four straight games in double figures in win over Cincinnati Christian Nov. 30, scoring 11 points, grabbing career-best eight rebounds and also tallying four assists and three steals ... posted nine points and four rebounds in win at Ball State Dec. 4 ... handed out five assists at East Tennessee State Dec. 29 ... scored 11 points and dished out three assists without a turnover in HL-opening win over UIC Jan. 2 ... scored eight of his points in first two minutes of second half against the Flames to help Crusaders overcome eight-point halftime deficit ... scored 11 points, all in the first half, Jan. 4 at Oakland ... tallied three steals Jan. 10 versus Wright State ... led the Crusaders with a season-best 22 points at Detroit Jan. 15 ... went 5-of-7 from the field, including a pair of 3-pointers, and 10-of-12 from the foul line ... scored 11 of his points in the final three minutes to help secure the victory ... scored 12 points, 10 of which came in the second half, and grabbed four rebounds Jan. 18 in win over Milwaukee ... named HL Freshman of the Week for a second time for his efforts against Detroit and Milwaukee ... dished out career-best eight assists while committing just one turnover in Jan. 29 win over Green Bay ... tallied nine points and four rebounds in Feb. 1 win at UIC ... scored nine points, including a perfect 6-of-6 effort from the foul line, Feb. 15 in win at Milwaukee.

Prep: A four-year letterwinner for the Redhawks ... earned All-Conference honors as a senior ... led Marist to regional final during his final season after helping program capture the regional championship as a junior ... set program record for assists as a senior ... named SouthtownStar Boys Basketball Player of the Week in November of 2012 after averaging better than 26 points per game in leading Marist to the District 218 tournament title ... played AAU basketball for the D-Rose All-Stars for two years after previously playing with Ferrari.

Personal: Lexus is the son of Reggie and Annetta Williams ... major is accounting ... born May 23, 1995.

2013-14 SEASON HIGHS

Points	22, at Detroit (1/15/14)
Rebounds	8, Cincinnati Christian (11/30/13)
Assists	8, Green Bay (1/29/14)
Steals	4, twice (M.R. 11/23/13)
Blocks	1, three times (M.R. 2/1/14)
FG Made	6, Mercer (11/29/13)
3PT Made	3, twice (M.R. 1/4/14)
FT Made	10, at Detroit (1/15/14)





Contact: AARON LEAVITT Aaron.Leavitt@valpo.edu Office: 219.464.6953 Cell: 219.476.6680 www.valpoathletics.com Valpo Sports Media Relations Athletics-Recreation Center 1009 Union Street Valparaiso IN 46383

#23 Jubril Adekoya Forward * 6'7" * 225 lbs. * Freshman Tinley Park, III. * Andrew

2013-14: Debuted Nov. 8 against Murray State, playing two minutes off the bench ... nailed all four of his field goal attempts in 11-point effort in win over North Park Nov. 10 ... scored a basket late in game Nov. 13 at Illinois ... played 14 of the final 15 minutes at Evansville Nov. 20, registering four points, three rebounds and six assists without committing a turnover ... Crusaders outscored the Aces by 16 points when Adekoya was in the game ... earned first career start Nov. 23 against James Madison, scoring eight points and pulling down



four rebounds ... tallied eight points and three rebounds in victory over UCF on Nov. 26 ... scored six points Nov. 29 versus Mercer ... tallied seven points and a career-best eight rebounds Nov. 30 in win over Cincinnati Christian ... scored 12 points on 5-of-6 shooting at Ball State Dec. 4 ... also grabbed eight rebounds in the win over the Cardinals ... registered seven points and three rebounds against Saint Louis Dec. 7 ... scored seven points and tallied two steals in Dec. 14 win over Loyola Marymount ... went 4-of-5 from the field, including a 3-pointer, for 11 points Dec. 22 at UCF ... registered four points and six rebounds at East Tennessee State Dec. 29 ... tallied eight points and four rebounds in Horizon League opening win Jan. 2 over UIC ... recorded four steals, all in the first half, Jan. 4 at Oakland ... pulled down five rebounds against Wright State Jan. 10 ... re-inserted into starting lineup Jan. 15 at Detroit and responded with 11 points (4-of-5 FG) and a season-best nine rebounds ... grabbed five rebounds Jan. 18 in win over Milwaukee ... set new career best with 13 points in Jan. 23 win at Youngstown State, going 4-of-7 from the floor and 5-of-7 from the foul line ... led Crusaders with seven rebounds at Cleveland State Jan. 25 ... hit all five of his shots from inside the arc, tallying 12 points and five rebounds in Jan. 29 win over Green Bay ... scored eight points in Feb. 15 win at Milwaukee.

Prep: A four-year letterwinner for the Thunderbolts ... a Third Team All-State honoree as a senior ... two-time All-Area and three-time All-Conference honoree ... finished career as school's all-time leading scorer and rebounder ... also set program records for single-game and single-season rebound totals, as well as mark for most free throws in a game and most field goals in a career ... three-time First Team All-Tournament honoree at Kankakee Holiday Tournament, earning MVP honors in 2012 ... also earned two letters in track and field, setting freshman and sophomore distance records in the discus and shot put ... played AAU basketball for Meanstreets Basketball, along with teammate Nick Davidson ... Meanstreets won a number of tournaments, including adidas Invitational and Nike Best of the Midwest Tournament.

Personal: Jubril is the son of Ade and Sade Adekoya ... major is sports management with a business minor ... born December 30, 1994.

2013-14 SEASON HIGHS

Points	13, at Youngstown St. (1/23/14)
Rebounds	9, at Detroit (1/15/14)
Assists	6, at Evansville (11/20/13)
Steals	4, at Oakland (1/4/14)
Blocks	1, twice (M.R. 1/25/14)
FG Made	5, twice (M.R. 1/29/14)
3PT Made	1, three times (M.R. 2/1/14)
FT Made	5, twice (M.R. 1/23/14)



Contact: AARON LEAVITT Aaron.Leavitt@valpo.edu Office: 219.464.6953 Cell: 219.476.6680 www.valpoathletics.com Valpo Sports Media Relations Athletics-Recreation Center 1009 Union Street Valparaiso IN 46383

#25 Alec Peters Forward * 6'8" * 225 lbs. * Freshman Washington, III. * Washington

2013-14: Debuted Nov. 8 against Murray State with 12 points and eight rebounds ... 12 points was most by a Crusader freshman in their debut since 2008 ... was also first Crusader to start season opener as a freshman since 2008 ... scored nine points and also recorded four rebounds and three assists in win over North Park Nov. 10 ... named Horizon League Freshman of the Week for the season's opening weekend ... scored seven points and grabbed three rebounds while not committing a turnover in 30 minutes of play at Illinois Nov. 13



... posted first career double-double with 16 points and game-high 13 rebounds at Ohio Nov. 17 ... also came up with three steals against the Bobcats ... smashed career high with 30 points Nov. 20 at Evansville, going 10-of-15 from the floor, including 7-of-11 from 3-point range ... first Crusader to connect on at least seven triples since Ryan Broekhoff at Milwaukee on Jan. 12, 2013 ... 30 points was most by a Crusader freshman since Raitis Grafs scored 30 against Belmont on Jan. 10, 2000, and most by any Horizon League freshman since Ray McCallum scored 31 at Eastern Michigan on Dec. 11, 2010 ... posted 15 points in Crusaders' win over James Madison Nov. 23 ... named HL Freshman of the Week for second time following Evansville/JMU games ... led way for Valpo with 16 points, including four 3-pointers, in Nov. 26 victory over UCF ... scored 13 of his 22 points Nov. 29 against Mercer in the three overtime periods ... ended the night 8-of-17 from the floor, coming up one rebound shy of a double-double with nine boards and also adding a career-high five assists ... hit all five of his field goal attempts, including a pair of 3-pointers, for 13 points in just 16 minutes Nov. 30 against Cincinnati Christian ... posted eight points and six rebounds Dec. 7 versus Saint Louis ... scored 30 points for the second time this season in Dec. 14 win over Loyola Marymount ... went 9of-16 from the field, including 4-of-7 from 3-point range, and 8-of-9 from the foul line to finish with 30 points ... also tied for game-high honors with eight rebounds ... became just the fifth Crusader in the last 18 years to have multiple 30-point games in a career, and the first to do so as a freshman ... honored as College Sports Madness HL Player of the Week, as well as HL Freshman of the Week from the league office for the third time ... scored 16 points in just 16 minutes in win over Southeastern Dec. 21, going 6-of-9 from the floor, including 4-of-5 from 3-point range ... narrowly missed double-double Dec. 29 at East Tennessee State, finishing with 13 points and nine rebounds ... scored nine points and grabbed four rebounds in his Horizon League debut Jan. 2 in win over UIC ... hit all six of his shots from inside the 3-point line for 12 points Jan. 4 at Oakland ... tallied nine points and six rebounds Jan. 10 against Wright State ... grabbed six rebounds in win over Milwaukee Jan. 18 ... scored nine points and grabbed seven rebounds in Jan. 23 win at Youngstown State ... tied for team-high honors with 10 points Jan. 25 at Cleveland State ... totaled eight points and seven rebounds in win over Green Bay Jan. 29 ... went 7-of-12 from the field to lead the Crusaders with 16 points against Detroit Feb. 7 ... paced Crusaders with 13 points Feb. 9 in win over Oakland ... chipped in eight points and four rebounds in win at Milwaukee Feb. 15.

Prep: A four-year letterwinner for the Panthers ... finished fifth in Illinois Mr. Basketball voting as a senior ... led Washington to 28 wins and a spot in the regional finals in his final season ... a First Team All-State selection in each of his final two seasons ... also twice earned First Team All-Conference honors ... team led squad to title at State Farm Tournament of Champions as a senior, earning tournament MVP honors ... played AAU basketball for Peoria Irish ... also earned two letters in football.

Personal: Alec is the son of Jeff and Carrie Peters ... major is sports management ... born April 13, 1995.

2013-14	SEAS	ON	HIGH	S
	20	4		10/1

Points	30, twice (M.R. 12/14/13)
Rebounds	13, at Ohio (11/17/13)
Assists	5, Mercer (11/29/13)
Steals	3, at Ohio (11/17/13)
Blocks	1, five times (M.R. 2/15/14)
FG Made	10, at Evansville (11/20/13)
3PT Made	7, at Evansville (11/20/13)
FT Made	8, Loyola Marymount (12/14/13)



Contact: AARON LEAVITT Aaron.Leavitt@valpo.edu Office: 219.464.6953 Cell: 219.476.6680 www.valpoathletics.com Valpo Sports Media Relations Athletics-Recreation Center 1009 Union Street Valparaiso IN 46383

#32 David Chadwick Forward * 6'9" * 220 lbs. * Senior/Junior Charlotte, N.C. * Hargrave Military Academy [Rice]



2013-14: Made his Crusader debut off the bench versus Murray State Nov. 8 ... played four minutes, dishing out one assist ... scored first basket at Valpo against North Park Nov. 10, ending night with nine points and two rebounds in 19 minutes ... knocked down 3-pointer against the Vikings as well ... after missing four games

due to injury, returned to floor Nov. 30 against Cincinnati Christian ... led Crusaders in scoring against the Eagles, scoring 14 points on 6of-9 shooting ... scored seven points off the bench and added five rebounds in 13 minutes in win over Southeastern Dec. 21 ... knocked down a 3-pointer the next day against UCF ... started second half at East Tennessee State Dec. 29, playing eight minutes and registering two points, three rebounds, an assist and a steal.

Summer of 2013: Traveled with Athletes in Action squad on tour of Lithuania.

2012-13: Sat out season due to NCAA transfer regulations ... retained two seasons of eligibility.

Rice: Appeared in 52 games over his two years with the Owls.

Prep: Spent post-graduate season playing at Hargrave Military Academy (Chatham, Va.) prior to arriving at Rice ... started for a Wildcats squad which reached the #1 ranking nationally, finished their season 24-1 and was semifinalists at the National Prep Championships ... played his high school basketball at Charlotte Latin School ... earned a spot on the North Carolina Independent School Athletic Association All-State Team as a senior ... also earned First Team All-County honors ... averaged 19 points, 12 rebounds and four blocks per game in his final season with the Hawks ... shot 53 percent from the floor.

Personal: David is the son of David and Marilynn Chadwick ... married his wife, Jessie, in June of 2013 ... major is business management ... born October 29, 1989.

2013-14 SEASON HIGHS

Points	14, Cincinnati Christian (11/30/13)
Rebounds	5, vs. Southeastern (12/21/13)
Assists	2, Cincinnati Christian (11/30/13)
Steals	1, twice (M.R. 12/29/13)
Blocks	1, twice (M.R. 12/21/13)
FG Made	6, Cincinnati Christian (11/30/13)
3PT Made	1, four times (M.R. 12/22/13)
FT Made	1, Cincinnati Christian (11/30/13)



Contact: AARON LEAVITT Aaron.Leavitt@valpo.edu **Office:** 219.464.6953 **Cell:** 219.476.6680 www.valpoathletics.com Valpo Sports Media Relations Athletics-Recreation Center 1009 Union Street Valparaiso IN 46383

#22 Nick Davidson Guard * 6'3" * 200 lbs. * Freshman Merrillville, Ind. * Andrean

2013-14: Made his Valpo debut in Nov. 10 win over North Park ... played 15 minutes off the bench in the win over the Vikings, scoring five points and also recording three rebounds and two assists ... first career basket cracked the century mark for the Crusaders in the win ... played final six minutes in win over James Madison Nov. 23 ... saw 16 minutes of action Nov. 30 against Cincinnati Christian in win, recording seven points and five assists ... hit first career 3-pointer and was a perfect 4-of-4 from the foul line ... converted 3-point play late


in win over Ball State Dec. 4 ... registered two rebounds, two assists and two steals in victory over Southeastern Dec. 21 ... knocked down a 3-pointer the next day against UCF ... hit a pair of shots from the field for four points Jan. 25 at Cleveland State.

Prep: A four-year letterwinner for the 59ers ... named Player of the Year by both the NWI Times and the Post-Tribune as a senior ... helped squad capture regional title in 2013 ... First Team All-Area in each of his final two seasons ... named an Indiana Junior All-Star following his junior season ... a four-time First Team All-Conference honoree ... helped Andrean earn sectional championships in each of his four seasons ... played AAU basketball for Meanstreets Basketball, along with teammate Jubril Adekoya ... Meanstreets won a number of tournaments, including adidas Invitational and Nike Best of the Midwest Tournament.

Personal: Nick is the son of Greg Davidson and Kathy Korwek ... major is nursing ... born June 22, 1994.

E. Victor Nickerson

Guard/Forward * 6'7" * 195 lbs. * Junior Atlanta, Ga. * Norcross [Charlotte]



Must sit out the 2013-14 season due to NCAA transfer regulations ... will have two seasons of eligiblity remaining.

Charlotte: Appeared in 30 games for the 49ers as a sophomore in 2012-13 ... made 15 starts ... averaged 5.8 points and 2.6 rebounds per game ... scored a career-high 18 points and grabbed a career-best nine rebounds at St. Bonaventure, one of five double-figure scoring efforts on the season ... played in 30 games as a freshman in 2011-12, averaging nearly 17 minutes per game.

Prep: A four-year letterwinner for the Blue Devils ... led Norcross to Georgia 5A state title as a senior ... an Honorable Mention All-State selection, as well as First Team All-Metro and First Team All-County honors ... led team with 15 points in state title game victory ... also helped squad to state championship as a freshman in 2008, as well as quarterfinal appearances as a sophomore and as a junior ... appeared in ESPN's Top 100 ranking of players in his class; was ranked as 17th-best small forward in the nation.

Personal: E. Victor is the son of Stephanie Nickerson ... major is digital media ... born October 27, 1992.

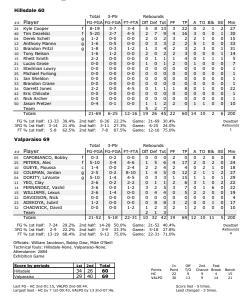




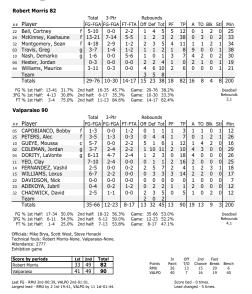
Contact: AARON LEAVITT Aaron.Leavitt@valpo.edu

Office: 219.464.6953 Cell: 219.476.6680 www.valpoathletics.com Valpo Sports Media Relations Athletics-Recreation Center 1009 Union Street Valparaiso IN 46383

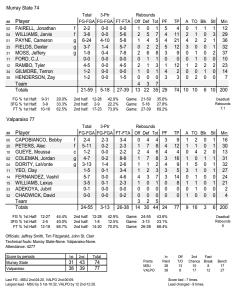
Exhibition Game #1 Saturday, Oct. 26, 2013 Valparaiso 69, Hillsdale 60



Exhibition Game #2 Saturday, Nov. 2, 2013 Valparaiso 90, Robert Morris 82



Game #1 Friday, Nov. 8, 2013 Valparaiso 77, Murray State 74



Game #2 Sunday, Nov. 10, 2013 Valparaiso 113, North Park 50

			Total	3-Ptr		Ret	ound	is .							
12	Player		FG-FGA	FG-FGA	FT-FTA	Off	Def		PF	TP	Α	то	Blk	Sti	Min
33	Weaver, Aaron	f	4-13	1-2	4-6	1	1	2	2	13	1	2	1	1	19
15	Rummel, Nate	с	0-1	0-0	0-2	1	3	4	2	0	0	1	0	0	19
34	Burnett, Cameron	g	0-1	0-1	0-0	1	0	1	0	0	2	0	0	1	11
21	Hym, Ryan	g	3-4	3-3	0-0	1	0	- 1	2	9	1	2	0	0	17
24	McGee, Reggie	g	0-3	0-3	0-0	0	3	3	0	0	0	1	0	0	18
00	Cobbs, T.J.		0-1	0-1	0-0	0	0	0	1	0	0	1	0	0	8
05	Henry, Juwan		5-19	1-3	7-8	2	1	3	1	18	1	0	0	1	26
10	Hart, Aidan		0-1	0-1	0-0	0	0	0	0	0	0	1	0	1	5
11	Lee, JayQuan		3-5	0-0	0-0	1	3	- 4	2	6	0	2	0	1	15
12	Hutchinson, Michael		0-0	0-0	0-0	0	0	0	2	0	0	0	0	0	4
13	McNamara, Matt		1-2	0-0	0-0	0	1	-1	4	2	3	1	0	1	18
15	Biko, Joe		0-0	0-0	0-0	0	0	0		0	0	0	0	0	7
23	Wilson, Michael		0-3	0-2	0-0	0	0	0	1	0	0	1	0	0	7
25	Gatz, Garrett		0-5	0-4	0-0	0	0	0	0	0	1	0	0	1	13
30	Burt, Byron		0-2	0-1	0-0	0	0	0	4	0	0	1	1	0	7
32	Kucera, Trent Team		1-1	0-0	0-0	0	0	0	0	2	0	2	0	0	6
_	Totals	_	17-61	5-21	11-16	4	13	24	22	50	9	17	2	7	200
	FG % 1st Half: 12-35 34.39			5-21 .26 19:			13 7-61		22	201	9	17	2		200
Va	lparaiso 113 • 2-0														
			Total	3-Ptr			ound								
	Player		FG-FGA	FG-FGA		Off	Def	Tot		ТР		то		Stl	Min
05	Player CAPOBIANCO, Bobby	f	FG-FGA 5-6	FG-FGA 1-1	1-2	Off	Def 4	Tot 4	0	12	2	1	0	0	17
## 05 25	Player CAPOBIANCO, Bobby PETERS, Alec	f	FG-FGA 5-6 2-4	FG-FGA 1-1 1-2	1-2 4-4	11O 0	Def 4 4	Tot 4 4	0	12 9	2 3	1	0	0	17 20
05 25	Player CAPOBIANCO, Bobby PETERS, Alec GUEYE, Moussa	f	FG-FGA 5-6 2-4 4-6	FG-FGA 1-1 1-2 0-0	1-2 4-4 1-2	0ff 0 0	Def 4 4 3	Tot 4 4	0 0 4	12 9 9	2 3 0	1 1 1	003	010	17 20 15
05 25 10	Player CAPOBIANCO, Bobby PETERS, Alec GUEYE, Moussa COLEMAN, Jordan	f c g	FG-FGA 5-6 2-4 4-6 5-8	FG-FGA 1-1 1-2 0-0 0-1	1-2 4-4 1-2 4-4	0ff 0 1 2	Def 4 3 2	Tot 4 4 4	0 0 4 3	12 9 9 14	2 3 0 3	1 1 1	0 0 3 2	0 1 0 2	17 20 15 22
05 25 10 02 04	Player CAPOBIANCO, Bobby PETERS, Alec GUEYE, Moussa COLEMAN, Jordan DORITY, LaVonte	f	FG-FGA 5-6 2-4 4-6 5-8 7-8	FG-FGA 1-1 1-2 0-0 0-1 5-6	1-2 4-4 1-2 4-4 2-2	0ff 0 1 2 0	Def 4 3 2	Tot 4 4 4 4	0 0 4 3 1	12 9 9 14 21	2 3 0 3 1	1 1 1 1	0 0 3 2 0	0 1 0 2 2	17 20 15 22 17
05 25 10 02 04 11	Player CAPOBIANCO, Bobby PETERS, Alec GUEYE, Moussa COLEMAN, Jordan DORITY, LaVonte YEO, Clay	f c g	FG-FGA 5-6 2-4 4-6 5-8 7-8 6-8	FG-FGA 1-1 1-2 0-0 0-1 5-6 2-3	1-2 4-4 1-2 4-4 2-2 1-1	Off 0 1 2 0 0	Def 4 3 2 1 2	Tot 4 4 4 1 2	0 0 4 3 1 0	12 9 9 14 21 15	2 3 0 3 1 5	1 1 1 0	0 0 3 2 0 0	0 1 2 2 1	17 20 15 22 17 22
10 05 02 04 11	Player CAPOBIANCO, Bobby PETERS, Alec GUEYE, Moussa COLEMAN, Jordan DORITY, LaVonte YEO, Clay FERNANDEZ, Vashil	f c g	FG-FGA 5-6 2-4 4-6 5-8 7-8 6-8 0-0	FG-FGA 1-1 1-2 0-0 0-1 5-6 2-3 0-0	1-2 4-4 1-2 4-4 2-2 1-1 2-2	Off 0 1 2 0 0 1	Def 4 3 2 1 2 7	Tot 4 4 4 1 2 8	0 4 3 1 0	12 9 14 21 15 2	2 3 0 3 1 5	1 1 1 1 0 1 2	0 3 2 0 4	0 1 2 2 1 0	17 20 15 22 17 22 17 22
## 05 25 10 02 04 11 14 15	Player CAPOBIANCO, Bobby PETERS, Alec GUEYE, Moussa COLEMAN, Jordan DORITY, LaVonte YEO, Clay FERNANDEZ, Vashil WILLIAMS, Lexus	f c g	FG-FGA 5-6 2-4 4-6 5-8 7-8 6-8 0-0 1-3	FG-FGA 1-1 1-2 0-0 0-1 5-6 2-3 0-0 1-2	1-2 4-4 1-2 4-4 2-2 1-1 2-2 3-4	Off 0 1 2 0 0 1 0	Def 4 3 2 1 2 7 3	Tot 4 4 4 1 2 8 3	0 4 3 1 0 1 3	12 9 14 21 15 2 6	2 3 0 3 1 5 1 4	1 1 1 0 1 2 0	0 3 2 0 0 4	0 1 2 2 1 0 4	17 20 15 22 17 22 16 22
## 05 25 10 02 04 11 14 15 22	Player CAPOBIANCO, Bobby PETERS, Alec GUEYE, Moussa COLEMAN, Jordan DORITY, LaVonte YEO, Clay YEO, Clay YEO, Clay YEO, Clay FERNANDEZ, Vashil WILLIAMS, Lexus DAVIDSON, Nick	f c g	FG-FGA 5-6 2-4 4-6 5-8 7-8 6-8 0-0 1-3 2-3	FG-FGA 1-1 1-2 0-0 0-1 5-6 2-3 0-0 1-2 0-1	1-2 4-4 1-2 4-4 2-2 1-1 2-2 3-4 1-1	Off 0 1 2 0 0 1 0 1 0	Def 4 3 2 1 2 7 3 2	Tot 4 4 4 4 1 2 8 3 3	0 4 3 1 0 1 3 0	12 9 14 21 15 2 6 5	2 3 0 3 1 5 1 4 2	1 1 1 0 1 2 0	0 3 2 0 0 4 0	0 1 2 2 1 0 4	17 20 15 22 17 22 16 22 15
10 05 02 04 11 14 15 22 23	Player CAPOBIANCO, Bobby PETERS, Alec GUEYE, Moussa COLEMAN, Jordan DORITY, LaVonte YEO, Clay FERNANDEZ, Vashil WILLIAMS, Lexus DAVIDSON, Nick ADEKOYA, Jubril	f c g	FG-FGA 5-6 2-4 4-6 5-8 7-8 6-8 0-0 1-3	FG-FGA 1-1 1-2 0-0 0-1 5-6 2-3 0-0 1-2	1-2 4-4 1-2 4-4 2-2 1-1 2-2 3-4	Off 0 1 2 0 0 1 0	Def 4 3 2 1 2 7 3	Tot 4 4 4 4 1 2 8 3 3 2	0 4 3 1 0 1 3	12 9 14 21 15 2 6	2 3 0 3 1 5 1 4	1 1 1 0 1 2 0	0 3 2 0 0 4	0 1 2 2 1 0 4	17 20 15 22 17 22 16 22
10 05 02 04 11 14 15 22 23	Player CAPOBIANCO, Bobby PETERS, Alec GUEYE, Moussa COLEMAN, Jordan DORITY, LaVonte YEO, Clay YEO, Clay YEO, Clay YEO, Clay FERNANDEZ, Vashil WILLIAMS, Lexus DAVIDSON, Nick	f c g	FG-FGA 5-6 2-4 4-6 5-8 7-8 6-8 0-0 1-3 2-3 4-4	FG-FGA 1-1 1-2 0-0 0-1 5-6 2-3 0-0 1-2 0-1 1-2 0-1 1-2	1-2 4-4 1-2 4-4 2-2 1-1 2-2 3-4 1-1 2-5	Off 0 1 2 0 0 1 0 1 0 1 0	Def 4 3 2 1 2 7 3 2 2 2	Tot 4 4 4 4 1 2 8 3 3	0 4 3 1 0 1 3 0 2	12 9 14 21 15 2 6 5 11	2 3 0 3 1 5 1 4 2 1	1 1 1 1 1 2 0 0 2	0 3 2 0 0 4 0 0	0 1 2 2 1 0 4 1 0	17 20 15 22 17 22 16 22 16 22 15 15
## 05 25 10 02 04 11 14 15 22 23	Player CAPOBIANCO, Bobby PETERS, Alec GUEYE, Moussa COLEMAN, Jordan DORITY, LaVonte YEO, Clay FERNANDEZ, Vashil WILLIAMS, Lexus DAVIDSON, Nick ADEKOYA, Jubril CHADWICK, David Team	f c g	FG-FGA 5-6 2-4 4-6 5-8 7-8 6-8 0-0 1-3 2-3 4-4 4-7	FG-FGA 1-1 1-2 0-0 0-1 5-6 2-3 0-0 1-2 0-1 1-2 0-1 1-1 1-1	1-2 4-4 1-2 4-4 2-2 1-1 2-2 3-4 1-1 2-5 0-0	Off 0 1 2 0 0 1 1 0 1 0 1 0 1 0	Def 4 3 2 1 2 7 3 2 2 1 2 1 2	Tot 4 4 4 1 2 8 3 2 2 2	0 4 3 1 0 1 3 0 2 0	12 9 14 21 15 2 6 5 11 9	2 3 0 3 1 5 1 4 2 1 1	1 1 1 1 2 0 2	0 3 2 0 4 0 4 0 0 1	0 1 2 2 1 0 4 1 0	1 2 1 2 1 2 1 2 1 2 1 1 2 1 1 1 1 1
## 05 25 10 02 04 11 14 15 22 23 32	Player CAPOBIANCO, Bobby PETERS, Alec GUEYE, Moussa COLEVAN, Jordan DORTY, LaVonte YEO, Clay FERNANDEZ, Vashil WILLIAMS, Lexus DAVIDSON, Nick ADEKOYA, Jubri Team Todas	f 9 9	FG-FGA 5-6 2-4 4-6 5-8 7-8 6-8 0-0 1-3 2-3 4-4 4-7 40-57	FG-FGA 1-1 1-2 0-0 0-1 5-6 2-3 0-0 1-2 0-1 1-1 1-1 1-1 12-18	1-2 4-4 1-2 4-4 2-2 1-1 2-2 3-4 1-1 2-5 0-0 21-27	Off 0 1 2 0 1 0 1 0 1 0 1 0 1 0 0 1 0 0 1 0	Def 4 4 3 2 1 2 7 3 2 2 1 2 1 2 3 3	Tot 4 4 4 4 4 1 2 8 3 3 2 2 2 2 39	0 4 3 1 0 1 3 0 2 0	12 9 14 21 15 2 6 5 11	2 3 0 3 1 5 1 4 2 1	1 1 1 1 2 0 2	0 3 2 0 0 4 0 0	0 1 2 2 1 0 4 1 0 1	17 20 15 22 17 22 16 22 15 15 15 15 19 200
## 05 25 10 02 04 11 14 15 22 23 32	Player CAPOBIANCO, Bobby PETERS, Alec GUEYE, Moussa COLEMAN, Jordan DORITY, LaVonte YEO, Clay FERNANDEZ, Vashil WILLIAMS, Lexus DAVIDSON, Nick ADEKOYA, Jubril CHADWICK, David Team	f c g g	FG-FGA 5-6 2-4 4-6 5-8 7-8 6-8 0-0 1-3 2-3 4-4 4-7 40-57 d half: 22	FG-FGA 1-1 1-2 0-0 0-1 5-6 2-3 0-0 1-2 0-1 1-2 0-1 1-1 1-1	1-2 4-4 1-2 4-4 2-2 1-1 2-2 3-4 1-1 2-5 0-0 21-27 2% Gat	Off 0 1 2 0 0 1 1 0 1 0 1 0 1 0	Def 4 4 3 2 1 2 7 3 2 2 1 2 2 1 2 3 3 0-57	Tot 4 4 4 4 4 1 2 8 3 3 2 2 2 39 70	0 4 3 1 0 1 3 0 2 0	12 9 14 21 15 2 6 5 11 9	2 3 0 3 1 5 1 4 2 1 1	1 1 1 1 0 1 2 0 2 1	0 3 2 0 4 0 4 0 0 1	0 1 2 2 1 0 4 1 0 1	17 20 15 22 17 22 16 22 15 15 15 19 200
## 05 25 10 02 04 11 14 15 22 23 32	Player CAPOBINCO Bobby PLEYERS, Alec: Source COLEMAN, Jondan DORITY, LaVonte YEO, Clay FERNANDEZ, Vashi WILLIAMS, Lexus DAVIDSON, Nick ADEKOYA, Jubril CHADWICK, David Team Totals F6% 1st Heft: 17-26 65.49	f c g g g	FG-FGA 5-6 2-4 4-6 5-8 7-8 6-8 0-0 1-3 2-3 4-4 4-7 40-57 d half: 22	FG-FGA 1-1 1-2 0-0 0-1 1-2 0-0 0-1 1-1 1-1 1-1 1-1 12-18 131 74: 57 71:	1-2 4-4 1-2 4-4 2-2 1-1 2-2 3-4 1-1 2-5 0-0 21-27 2% Gat 3% Gat 3% Gat 3% Gat	Off 0 1 2 0 1 2 0 1 0 1 0 1 0 1 0 1 0 0 1 0 0 1 0 0 1 0 0 0 1 2 0 0 0 1 2 0 0 0 0	Def 4 4 3 2 1 2 7 3 2 2 1 2 33 0-67 2-18	Tot 4 4 4 4 4 4 4 4 4 4 4 4 4 1 2 8 3 3 2 2 2 2 2 39 70 6	0 0 4 3 1 0 1 3 0 2 0 14 0.2%	12 9 14 21 15 2 6 5 11 9	2 3 0 3 1 5 1 4 2 1 1	1 1 1 1 0 1 2 0 2 1	0 3 2 0 4 0 4 0 0 1	0 1 2 2 1 0 4 1 0 1	17 20 15 22 17 22 16 22 15 15 15 19 200
## 05 25 10 02 04 11 14 15 22 23 32 32 3	Pilayer CAPOGIANCO, Bobby PETERS, Ak: GUEYE, Moussa COLEMAN, Jondan DORITY, LaVonte YEO, Clay PER, Nordan DORITY, LaVonte YEO, Clay HULLIAMS, Lexus DAVIDSON, Nick ADEKOYA, Jubel CHADWICK, David Tolas Tolas FGN tal Hait: 17-26 65.49 FG % tal Hait: 17-26 65.49 FG % tal Hait: 17-26 65.49	f g g 6 2n 6 2n 6 2n	FG-FGA 5-6 2-4 4-6 5-8 6-8 0-0 1-3 2-3 4-4 4-7 40-57 d half: 22 d half: 11	FG-FGA 1-1 1-2 0-0 0-1 1-2 0-0 0-1 1-1 1-1 1-1 1-1 12-18 131 74: 57 71:	1-2 4-4 1-2 4-4 2-2 1-1 2-2 3-4 1-1 2-5 0-0 21-27 2% Gat 3% Gat 3% Gat 3% Gat	Off 0 0 1 2 0 0 1 0 1 0 1 0 1 0 1 0 0 1 0 0 1 0 0 1 0 0 0 1 0	Def 4 4 3 2 1 2 7 3 2 2 1 2 33 0-67 2-18	Tot 4 4 4 4 4 4 4 4 4 4 4 4 4 1 2 8 3 3 2 2 2 2 2 39 70 6	0 0 4 3 1 0 1 3 0 2 0 14 0.2% 3.7%	12 9 14 21 15 2 6 5 11 9	2 3 0 3 1 5 1 4 2 1 1	1 1 1 1 0 1 2 0 2 1	0 3 2 0 4 0 4 0 0 1	0 1 2 2 1 0 4 1 0 1	17 20 15 22 17 22 16 22 15 15 15 19 200
447 05 25 10 02 04 11 14 15 22 23 32 30 0ffit	Player CAPOBIANCO, Bobby PETERS, Alec GUEYE, Moussa COLEXAN, Jordan DORITY, LaVonte YEO, Clay FERNANGEZ, Vashi MAVIDSON, Nick ADEKOYA, Jubri CHADWICK, David Team Totals FC % 1st Hat: 17-26 65 % 1st Hat: 17-26 65 % 1st Hat: 17-26 75 % 1st Hat: 17-26 %	f c g g g s 2n s 2n r, Tyler	FG-FGA 5-6 2-4 4-6 5-8 0-0 1-3 2-3 4-4 4-7 40-57 d half: 25 d half: 11 Kumpf	FG-FGA 1-1 1-2 0-0 0-1 5-6 2-3 0-0 1-2 0-1 1-1 1-1 12-18 31 74: 5-7 71: 1-5 73:	1-2 4-4 1-2 2-2 1-1 2-2 3-4 1-1 2-5 0-0 21-27 2% Gau 3% Gau	Off 0 0 1 2 0 0 1 0 1 0 1 0 1 0 1 0 0 1 0 0 1 0 0 1 0 0 0 1 0	Def 4 4 3 2 1 2 7 3 2 2 1 2 33 0-67 2-18	Tot 4 4 4 4 4 4 4 4 4 4 4 4 4 1 2 8 3 3 2 2 2 2 2 39 70 6	0 0 4 3 1 0 1 3 0 2 0 14 0.2% 3.7%	12 9 14 21 15 2 6 5 11 9	2 3 0 3 1 5 1 4 2 1 1	1 1 1 1 0 1 2 0 2 1	0 3 2 0 4 0 4 0 0 1	0 1 2 2 1 0 4 1 0 1	17 20 15 22 17 22 16 22 15 15 15 19 200
*** 05 25 10 02 04 11 14 15 22 32 32 30 0ffic feed	Pilayer CAPOGIANCO, Bobby PETERS, Ak: GUEYE, Moussa COLEMAN, Jondan DORITY, LaVonte YEO, Clay PER, Nordan DORITY, LaVonte YEO, Clay HULLIAMS, Lexus DAVIDSON, Nick ADEKOYA, Jubel CHADWICK, David Tolas Tolas FGN tal Hait: 17-26 65.49 FG % tal Hait: 17-26 65.49 FG % tal Hait: 17-26 65.49	f c g g g s 2n s 2n r, Tyler	FG-FGA 5-6 2-4 4-6 5-8 0-0 1-3 2-3 4-4 4-7 40-57 d half: 25 d half: 11 Kumpf	FG-FGA 1-1 1-2 0-0 0-1 5-6 2-3 0-0 1-2 0-1 1-1 1-1 12-18 31 74: 5-7 71: 1-5 73:	1-2 4-4 1-2 2-2 1-1 2-2 3-4 1-1 2-5 0-0 21-27 2% Gau 3% Gau	Off 0 0 1 2 0 0 1 0 1 0 1 0 1 0 1 0 0 1 0 0 1 0 0 1 0 0 0 1 0	Def 4 4 3 2 1 2 7 3 2 2 1 2 33 0-67 2-18	Tot 4 4 4 4 4 4 4 4 4 4 4 4 4 1 2 8 3 3 2 2 2 2 2 39 70 6	0 0 4 3 1 0 1 3 0 2 0 14 0.2% 3.7%	12 9 14 21 15 2 6 5 11 9	2 3 0 3 1 5 1 4 2 1 1	1 1 1 1 0 1 2 0 2 1	0 3 2 0 4 0 4 0 0 1	0 1 2 2 1 0 4 1 0 1	17 20 15 22 17 22 16 22 15 15 15 19 200
105 25 10 02 04 11 14 15 22 23 32 32 30 ffic Soc	Player CAPOBINCD, Bobly PETERS, Alle GUEYE, Moussa COLEMAN, Jochim PETRAN, Alle YEO, Clay PERVANDEZ, Vashal WILLIAMS, Leavis DUVISON, Nick ACHOW, John Totals Total	f c g g g 6 2n 6 2n 6 2n 6 2n 7, Tyler alparait	FG-FGA 5-6 2-4 4-6 5-8 7-8 6-8 7-8 6-8 7-8 6-8 7-8 6-8 7-8 6-8 7-8 6-8 7-8 4-4 4-7 40-57 d half: 22 d half: 11 Kumpf so-COLEN 2nd T	FG-FGA 1-1 1-2 0-0 0-1 5-6 2-3 0-0 1-2 0-1 1-1 1-1 1-1 1-1 1-1 1-2 0-0 1-2 0-1 1-1 1-1 1-1 1-1 1-1 1-1 1-1	1-2 4-4 1-2 2-2 1-1 2-2 3-4 1-1 2-5 0-0 21-27 2% Gau 3% Gau	Off 0 1 2 0 0 1 1 0 0 1 0 1 0 1 0 1 0 1 0 0 1 1 0 0 1 1 0 0 1 1 2 0 0 0 1 1 2 0 0 0 1 1 2 0 0 0 1 1 2 0 0 0 0	Def 4 4 3 2 1 2 7 3 2 2 1 2 3 3 0-57 2-18 1-27 	Tot 4 4 4 4 1 2 8 3 3 2 2 2 2 39 7/ 6/ 7/	0 4 3 1 0 1 3 0 2 0 14 3.7% 7.8%	12 9 9 14 21 15 2 6 5 11 9 113	2 3 0 3 1 5 1 4 2 1 1 1 2 3	1 1 1 0 0 2 1 10 20 2 1 2 10	0 0 3 2 0 0 4 0 0 0 1 1 10	0 1 2 2 2 1 0 4 1 0 1 1 2 5 F	17 200 15 22 17 22 16 22 15 15 15 19 200 Deaths sebour 4,1
105 25 10 02 04 11 14 15 22 23 32 32 30 ffic Soc	Player CAPOBIANCO, Bobby PETERS, Alec GOTTER, Musses GOTTER, Musses DORTY, LaVorine YEO, Clay FERMANCE, Vasial DAVIDSON, Nick DEKOYA, Jubril CHADWICK, David FG % tar Hat: 7162 FG % tar Hat: 7162 Star, Lief Sockase, Rob Kruge Instance: 1644	f c g g g g g s c n r, Tyler r, Tyler 32	FG-FGA 5-6 2-4 4-6 5-8 7-8 6-8 6-8 6-8 0-0 1-3 2-3 4-4 4-7 40-57 40-57 d half: 22 d half: 11 Kumpf so-COLEN 2-2 2-2 18	FG-FGA 1-1 1-2 0-0 0-1 5-6 2-3 0-0 1-2 0-1 1-1 1-1 1-1 12-18 i-31 74.1 5-7 71.1 i-5 73.3 IAN, Jordan 50 50	1-2 4-4 1-2 2-2 1-1 2-2 3-4 1-1 2-5 0-0 21-27 2% Gau 3% Gau	Off 0 1 2 0 0 1 2 0 0 1 2 0 0 1 1 0 0 1 1 0 0 1 1 0 0 1 1 0 0 1 1 2 0 0 0 1 2 0 0 0 1 2 0 0 0 0	Def 4 4 3 2 1 2 7 3 2 2 1 2 3 3 3 0-57 2-18 1-27 Point:	Tot 4 4 4 4 1 2 8 3 3 2 2 2 2 39 7/ 6/ 7/	0 4 3 1 0 1 3 0 2 0 14 3.7% 7.8% In Paint	12 9 9 14 21 15 2 6 5 5 11 9 113	2 3 1 5 1 4 2 1 1 2 3 7 5 1 4 2 2 3	1 1 1 2 0 0 2 1 1 10 2 2 1 10 2 2 10 2 2 10 2 2 10 2 2 10 2 2 10 2 2 10 10 10 10 10 10 10 10 10 10 10 10 10	0 0 3 2 0 0 4 0 0 1 10 Fi 8 8	0 1 2 2 2 1 0 4 1 0 1 1 12 F	17 20 15 22 17 22 16 22 15 15 15 19 200
## 05 25 10 02 04 11 14 15 22 32 32 33 0ffic Ted Atte	Player CAPOBINCD, Bobly PETERS, Alle GUEYE, Moussa COLEMAN, Jochim PETRAN, Alle YEO, Clay PERVANDEZ, Vashal WILLIAMS, Leavis DUVISON, Nick ACHOW, John Totals Total	f c g g g 6 2n 6 2n 6 2n 6 2n 7, Tyler alparait	FG-FGA 5-6 2-4 4-6 5-8 7-8 6-8 7-8 6-8 7-8 6-8 7-8 6-8 7-8 6-8 7-8 6-8 7-8 4-4 4-7 40-57 d half: 22 d half: 11 Kumpf so-COLEN 2nd T 18	FG-FGA 1-1 1-2 0-0 0-1 5-6 2-3 0-0 1-2 0-1 1-1 1-1 1-1 1-1 1-1 1-2 0-0 1-2 0-1 1-1 1-1 1-1 1-1 1-1 1-1 1-1	1-2 4-4 1-2 2-2 1-1 2-2 3-4 1-1 2-5 0-0 21-27 2% Gau 3% Gau	Off 0 1 2 0 0 1 2 0 0 1 2 0 0 1 1 0 0 1 1 0 0 1 1 0 0 1 1 0 0 1 1 2 0 0 0 1 2 0 0 0 1 2 0 0 0 0	Def 4 4 3 2 1 2 7 3 2 2 1 2 3 3 0-57 2-18 1-27 	Tot 4 4 4 4 1 2 8 3 3 2 2 2 2 39 7/ 6/ 7/	0 4 3 1 0 1 3 0 2 0 14 3.7% 7.8%	12 9 9 14 21 15 2 6 5 11 9 113	2 3 1 5 1 4 2 1 1 2 3 7 5 1 4 2 2 3	1 1 1 0 0 2 1 10 20 2 1 2 10	0 0 3 2 0 0 4 0 0 1 10 Fi 8 8	0 1 2 2 2 1 0 4 1 0 1 1 2 5 F	Da

Game #3 Wednesday, Nov. 13, 2013 Illinois 64, Valparaiso 52

Valparaiso 52 • 2-1 G-FGA FG-FGA FT-FTA ## Player 05 CAPOBIANCO, Bobby Min 22 30 19 33 26 18 20 26 CAPOBIANCO, Bobb PETERS, Alec GUEYE, Moussa COLEMAN, Jordan DORITY, LaVonte YEO, Clay FERNANDEZ, Vashil 1 5 0 1 0 0 0 3 3 2 3 1 2 1 0 0 0 0 0 0 1 1 0 0 2-5 3-9 0-1 4-11 4-12 1-4 1-2 1-7 0-0 1-1 0-0 0-1 0-0 2-6 2-5 0-2 0-0 1-2 0-0 0-0 0-0 0-0 1-3 0-0 5-9 2-4 1-2 0-0 2-2 0-0 2-2 0-0 0-0 0-0 0-0 1 2 3 2 8 2 4 5 4 0 0 0 7 0 15 12 3 2 5 0 2 0 3 2 1 3 3 0 0 0 1 2 1 1 2 6 0 2 1 3 0 5 1 3 0 0 0 0 0 0 0 0 2 0 0 1 FERNANDEZ, Vash WILLIAMS, Lexus DAVIDSON, Nick ADEKOYA, Jubril CHADWICK, David Team Totals 00 000 1 1 4 17-52 7-18 11-20 200 FG % 1st Half: 7-21 33.3% 2nd half: 10-31 32.3% Game: 17-52 32.7% 3FG % 1st Half: 3-7 42.9% 2nd half: 4-11 36.4% Game: 17-18 38.9% FT % 1st Half: 8-13 6.1.5% 2nd half: 3-7 42.9% Game: 11-20 55.0% Deadball Rebounds Illinois 64 • 3-0 ## Player 33 Ekey, Jon 32 Egwu, Nnanna 23 Egwu, Nnanna 24 Bertrand, Joseph 13 Abrams, Tracy 24 Rice, Rayvonte 20 Tate, Jaylon 20 LaTulip, Mike 21 Hill, Malcolm 22 Morgan, Maverick 25 Nunn, Kendrick FG-FGA 2-7 4-11 4-10 4-16 7-14 0-3 0-0 0-2 0-0 0-1 0-2 Off Def Tot 8 7 15 0 3 3 2 4 6 0 5 5 3 5 8 0 1 1 0 0 0 1 1 1 2 0 1 1 0 0 0 1 1 1 2 0 1 1 0 0 0 4 27 24 35 33 32 14 2 14 13 2 4 N 10 Bik 0 0 1 0 0 3 1 3 0 4 3 2 3 0 0 1 1 0 0 0 0 1 1 0 0 0 0 0 0 1 0 1 1 2-4 0-0 2-3 0-4 1-4 0-1 0-0 0-1 0-0 0-1 0-0 0-0 2-2 4-6 3-3 0-0 0-2 4-4 0-0 0-0 0-0 0-0 6 10 14 12 18 0 0 4 0 0 0 0 0 4 5 3 0 2 2 0 1 0 1 0 0 0 002010000 0 0 0 0 21-66 5-18 17-23 18 31 49 17 Team 3 200 FG % 1st Half: 10-33 30.3% 2nd half: 11-33 33.3% Game: 21-66 31.8% 3FG % 1st Half: 4-10 40.0% 2nd half: 1-8 12.5% Game: 5-18 27.8% FT % 1st Half: 9-12 75.0% 2nd half: 8-11 72.7% Game: 17-23 73.9% Officials: Mike Sanzere, Pat Driscoll, Bill Eck Technical fouls: Valparaiso-TEAM. Illinois-None. Attendance: 13504 Score by periods Valparaiso Illinois 1st 2nd Total In Off 2nd Fast Points Paint T/O Chance Break Bench VALPO 14 7 4 4 12 ILL 20 14 11 0 4

Score tied - 1 time. Lead changed - 0 times.

Valparaiso	25	27	52	
Illinois	33	31	64	
Last FG - VALPO 2nd-00:11. ILL 2	nd-00-	10		
Largest lead - VALPO None, ILL by			7.	

Game #4 Sunday, Nov. 17, 2013 Ohio 76, Valparaiso 72

	oaraiso 72 • 2-1														
			Total	3-Ptr			boun								
##	Player			FG-FGA		Off				TP		то		Sti	
05		F	2-6	1-2	0-0	1	3	4	2	5	1	1	0	0	17
25	PETERS, Alec	F	6-14	2-5	2-4	4	9	13	3	16	1	6	0	3	33
10		2	2-3	0-0	3-3	3	2	5	4	7	1	2	2	1	22
02	COLEMAN, Jordan	3	1-5	0-3	9-10	1	6	7	4	11	1	3	1	1	34
04	DORITY, LaVonte	3	6-13	2-6	6-7	1	1	2	4	20	3	2	0	0	31
11	YEO, Clay		3-5	1-2	0-0	1	1	2	3	7	0	1	0	0	23
14	FERNANDEZ, Vashil		0-2	0-0	4-4	2	3	5	2	4	0	1	0	0	13
	WILLIAMS, Lexus		0-5	0-3	2-4	0	1	1	2	2	1	2	1	0	21
23	ADEKOYA, Jubril		0-1	0-0	0-0	0	0	0	0	0	0	0	0	0	4
32	CHADWICK, David		0-0	0-0	0-0	0	0	0	0	0	0	0	0	0	2
	Team					3	1	- 4				1			
	Totals		20-54	6-21	26-32	16	27	43	24	72	8	19	4	5	200
	G % 1st Half: 8-24 33.3%	2~	d half 12	-30 40 i	1% Gw	ner :	20.54	3	7 0%						Deadball
				10 30.		ne:			B.6%						Rebounds
	T% 1st Half: 9-11 81.8%	Zn	d half: 17	-21 81.	0% Gar	ne: 3	26-32	8	1.3%						2
Ohi	n 76 • 1-1														
010	070-1-1		Total	3-Ptr		0.	houn								
	Plaver	1		FG-FGA	CT CTA		Def		00	TP		то	DII.	Stil	Min
05		F	9-13	1-1	4-7	1	5	6	4	23	1	2	5	4	29
21		F	3-5	0-0	1-3	4	3	7	3	23	0	0	4	2	29
21	KELLOGG, Nick		5-11	4-9	2-2	4	3	4	3	16	3	1	4	2	29
15 20	JOHNSON, Ricardo		2-5	0-0	7-13	2	4	6	1	11	2	2	1	1	28
20			2-3	0-0	0-0	2	- 1	1	2	4	4	2	0	2	20
00	SETTY, Treg	1	0-3	0-4	0-0	0	0	0	3	4	-4	0	0	0	29
00	WILLIS, JAVAREZ	1	0-3	0-2	0-0	0	1	1	0	0	1	1	0	0	11
13	HALL T.J.	ł	3-6	1-2	4-5	1	1	2	4	11	0	0	0	1	19
13	WILKINS, Travis	1	0-3	0-2	2-2	0	1	1	4	2	0	1	0	2	13
24	CAMPBELL, Antonio		1-1	0-2	0-1	1	0	1	2	2	0	0	0	0	4
33	Team	1	1-1	0-0	0-1	1	3	4	2	2	0	U	U	"	4
_	Totals	-	25-57	6-22	20-33	11	22	33	22	76	12	9	10	12	200
		1								10	12	3	10		
			d half: 11			ne: 3			3.9%						Deadball Rebounds
			d half: 2 d half: 12	-8 25		ne: ne: 3			7.3%					P	recounce 7
	1.		u mun. 14		04	ing	20-00		0.070						
	als: Jim Schipper, Todd Williams, D														
	nical fouls: Valparaiso-None. Ohio-N	lo	te.												
Atten	dance: 6144														
Scor	e by periods 1st	Т	2nd Te	otal					In	c	e	2nd	E	ist	
		t		72			Point	-	Paint	- T	0 0	hanor	Bo	nak	Bench
Valo															
Valp		t		76			VAL	20	26	1		18 10	1		13 15

Score tied - 3 times. Lead changed - 4 tim

Last FG - VALPO 2nd-02:49, OHIO 2nd-07:19. Largest lead - VALPO by 2 2nd-02:17, OHIO by 16 2nd-09:49



Contact: AARON LEAVITT Aaron.Leavitt@valpo.edu

Office: 219.464.6953 Cell: 219.476.6680 www.valpoathletics.com Valpo Sports Media Relations Athletics-Recreation Center 1009 Union Street Valparaiso IN 46383

Game #5 Wednesday, Nov. 20, 2013 Evansville 100, Valpo 92

Official Basketball Box Score -- Game Totals -- Fin al Statistics o vs Eva Valparaiso vs Evansville 11/20/13 8:05 p.m. at Ford Center, Evansville, Ind. Valparaiso 92 · 2-3 3-Pt # Player FG-FGA FG-FGA FT-FTA Off Def Tot PF TP A TO Blk Stl Min CAPOBIANCO, Bobby PETERS, Alec 30 GUEYE, Moussa COLEMAN, Jordan 21 30 25 20 14 29 14 DORITY, LaVonte YEO, Clay FERNANDEZ, Vashil WILLIAMS, Lexus ADEKOYA, Jubril Toom 3 2 0 0 Team Totals 4 200 FG % 1st Half: 12-21 57.1% 2nd half: 23-36 63.9% Game: 35-57 61.4% 3FG % 1st Half: 3-9 33.3% 2nd half: 9-16 56.3% Game: 12-25 48.0% FT % 1st Half: 3-6 50.0% 2nd half: 7-9 77.8% Game: 10-15 66.7% Evansville 100 • 4-0 # Player FG-FGA FG-FGA FT-FTA Off Def Tot PF TP A TO Blk Stl Min Player Wing, Adam Mockevicius, Egidiju Gibson, Duane Balentine, D.J. Simmons, Blake Sawvell, Ryan Brown, Jaylon Moore, Jaylon Team 0 0 0 0 6 6 3 4 1 1 2 6 2 2 1 2 1 2 6-7 1-4 4-6 8-14 4-5 7-10 1-3 2-5 0-0 0-0 6-8 3-4 0-0 0-0 0-0 6-6 0-0 4-8 10-10 4-6 0-0 0-0 1-4 36 16 35 38 28 16 20 11 0 0 1 0 4 0 4 25 14 100 24 33-54 9-12 25-34 6 200 FG % 1st Half: 21-32 65.6% 2nd half: 12-22 54.5% Game: 33-54 61.1% 3FG % 1st Half: 5-7 71.4% 2nd half: 4-5 80.0% Game: 9-12 75.0% FT % 1st Half: 8-9 88.9% 2nd half: 17-25 68.0% Game: 25-34 73.5% Deadball Rebounds Officials: Hal Lusk, Terry Davis, Randy Heimerman Technical fouls: Valparaiso-None. Evansville-None Attendance: 4018 Score b Valpara Evansv

anoc. 4010										
by periods	1st	2nd	Total]		In	Off	2nd	Fast	
aiso	30	62	92	1	Points VALPO	Paint 42	T/O 19	Chance 11	Break 8	Bench 18
ville	55	45	100]	UE	42	25	9	6	21
- VALPO 2nd-00:09, UE 2nd-03 lead - VALPO None, UE by 27 2		i0.						0 times. Jed - 0 time	ś.	

Game #8 Friday, Nov. 29, 2013 Mercer 117, Valpo 108 (3ot)

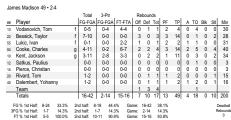
Official Basketball Box Score -- Game Totals -- Fin al Statistics Mercer vs Valparaiso 11/29/13 7:05 p.m. at Valparaiso, Ind. (ARC)

Last FG Largest

Mer	rcer 117 • 5-3													
			Total	3-Ptr			bounds							
**	Player		FG-FGA	FG-FGA	FT-FTA	Off	Def To	t PF	TP	A	TO	Blk	Sti	Min
05	THOMAS, Bud	f	9-14	5-8	0-1	1	1 2		23	4	0	1	3	43
20	GOLLON, Jakob	f	11-17	3-4	12-13	1	6 7	4	37	7	4	0	1	51
52	COURSEY, Daniel	f	6-11	0-0	1-1	2	2 4	1 5	13	0	1	1	0	34
15	WHITE, Anthony Jr.	g	0-4	0-0	8-10	2	4 6	3	8	1	1	0	1	21
21	HALL, Langston	ġ	2-16	2-9	2-2	1	4 5	5 1	8	9	2	0	2	54
01	LEONARD, Phillip		1-2	0-0	2-2	0	1 1	1	4	1	1	0	0	10
63	CANEVARI, Kevin		0-0	0-0	0-0	0	1 1	0	0	1	1	0	0	3
10	NWAMU, Ike		3-6	0-0	8-10	2	1 3	5	14	5	1	2	2	29
14	HALLICE, TJ		0-0	0-0	0-0	0	0 0		0	0	0	0	0	5
22	MOTEN, Darious		1-2	0-0	0.0	0	0 0	0	2	0	0	0	0	4
34	BRYAN, Jibri		0-0	0-0	0-0	0	1 1		0	0	1	0	0	4
45	BROWN, Monty		3-6	0-0	2-2	3	4 7		8	0	2	ő	Ő	17
**	Team		00		~~	3	3 6		Ŭ		-			
	Totals		36-78	10-21	35-41	15	28 43		117	28	14	4	9	275
	FT % 1st Half: 13-15 86.7% paraiso 108 • 4-4	2r		8-9 88.1	9% OT:	14-1		1%	Game:	35-	41	85.4	6	2
			Total	3-Ptr		Rei	bounds							
	Player		FG-FGA	FG-FGA	FT-FTA	Off	Def To	t PF	TP	Α	TO	Blk	Stl	Min
23	ADEKOYA, Jubril	f	3-6	0-1	0-0	1	2 3	3 3	6	2	2	0	0	34
25	PETERS, Alec	f	8-17	3-9	3-4	2	7 9	4	22	5	2	0	1	49
10	GUEYE, Moussa	С	1-3	0-0	4-4	3	3 6	5 5	6	0	3	0	1	20
04	DORITY, LaVonte	g	7-14	3-6	14-15	0	5 5	5 0	31	6	5	0	1	52
15	WILLIAMS, Lexus	ġ	6-11	3-8	0-0	1	3 4	2	15	3	1	0	2	51
02	COLEMAN, Jordan		0-1	0-0	0-0	0	1 1		0	0	2	0	0	8
05	CAPOBIANCO, Bobby		8-15	0-3	7-8	1	9 10	5	23	2	2	0	1	38
11	YEO, Clay		1-6	0-2	1-1	2	0 2	2 3	3	1	2	0	0	13
14	FERNANDEZ, Vashil		1-1	0-0	0-0	0	0 0	5	2	0	1	0	0	10
	Team					1	1 2	2						
	Totals		35-74	9-29	29-32	11	31 42	29	108	19	20	0	6	275
ЗF	G % 1st Half: 17-29 58.6% G % 1st Half: 4-10 40.0% FT % 1st Half: 7-7 100.0%	2r	id half: 3	-23 34.1 -11 27.3 I-16 87.3	3% OT:	10-2 2-8 8-9	25.0	1%	Game: Game: Game:	9-2	29	47.3 31.0 90.6	6 F	Deadba teboun: 3
Tech Atter	als: Steven Skiles, Jerry Heater, nical fouls: Mercer-None. Valpar dance: 2574	aiso-f	None.											
		1st 33	2nd OT 45 13		T3 Tot		Points	In Pair	0 4 T/		2nd Chance	Fa		Bench
Mere		33	45 13 33 13		7 10		MER	42	2	1	16	1	0	28
valp	araiso	40	33 13	1 10	/ 10	0	VALPO	50	7		12	-	2	28
	-G - MER OT3-01:00, VALPO OT3-0 st lead - MER by 9 OT3-00:16, VALP		15 1st-02-55	i.					Score tie Lead chi					

Game #6 Saturday, Nov. 23, 2013 Valpo 81, James Madison 49

Official Basketball Box Score – Game Totals – Fin al Statistics James Madison vs Valparaiso 11/23/13 2:05 p.m. at Valparaiso, Ind. (ARC)



			Total	3-Ptr		Rel	boun	ds .							
au	Player		FG-FGA	FG-FGA	FT-FTA	Off	Def	Tot	PF	TP	Α	TO	Blk	Sti	Min
23	ADEKOYA, Jubril	f	3-6	0-1	2-2	2	2	4	2	8	0	1	0	0	23
25	PETERS, Alec	f	4-10	2-5	5-5	1	1	2	1	15	1	0	0	1	28
10	GUEYE, Moussa	С	2-3	0-0	0-0	4	7	11	3	4	1	3	0	2	26
04	DORITY, LaVonte	g	5-7	2-4	3-4	1	2	3	1	15	5	2	0	3	26
15	WILLIAMS, Lexus	g	5-7	2-3	0-0	1	0	1	1	12	2	4	0	4	27
02	COLEMAN, Jordan		6-7	1-2	3-3	0	3	3	2	16	4	2	0	2	23
06	CAPOBIANCO, Bobby		2-3	1-2	1-2	1	2	3	4	6	1	1	0	0	13
11	YEO, Clay		1-5	1-3	0-0	0	0	0	3	3	2	2	0	0	14
14	FERNANDEZ, Vashil		1-2	0-0	0-0	1	1	2	0	2	0	0	0	0	14
22	DAVIDSON, Nick		0-0	0-0	0-0	0	0	0	0	0	0	0	0	0	6
	Team					1	2	3							
	Totals		29-50	9-20	14-16	12	20	32	17	81	16	15	0	12	200
Totals 29-50 9-20 14-16 12 20 32 17 81 16 15 0 12 200 76% tai Hait 12-55 52.0% -0.044 16-35 64.0% Game: 9-20 55.0% Bame: 9-20 45.0% Restored 97% tai Hait 4-11 54.4% 20.0444 54 55.6% Game: 9-20 45.0% Restored Restored 1 97% tai Hait 5-6 83.3% 20.0444 50.9% Game: 9-20 45.0% Restored 1															

 1st
 2nd
 Total

 22
 27
 49

 35
 46
 81
 ore by period

Last FG - JMU 2nd-00:27, VALPO 2nd-00:44. Largest lead - JMU by 6 1st-12:22, VALPO by 34 2nd-01:38

raieo 94 • 5-4

Game #9 Saturday, Nov. 30, 2013 Valpo 94, Cincinnati Christian 58

Points JMU

In Off 2nd Fast Paint T/O Chance Break Bench 22 17 14 4 4 34 25 18 13 27

Score tied - 2 times. Lead changed - 4 times

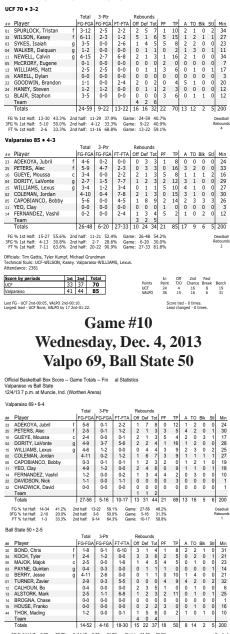
Official Basketball Box Score -- Game Totals -- Fin al Statistics Cincinnati Christian vs Valparaiso 11/30/13 7:05 p.m. at Valparaiso, Ind.

			Total	3-Ptr		Re	boun	ds							
w	Player		FG-FGA	FG-FGA	FT-FTA	Off	Def	Tot	PF	TP	Α	TO	Blk	Stl	Min
10	MASSE, Will	f	1-7	0-2	0-0	0	1	1	3	2	0	0	0	0	18
21	McLEISH, Mitch	f	6-17	3-9	1-2	1	4	5	3	16	3	1	0	2	38
33	SHELTON, Drew	f	2-5	0-0	0-0	2	0	2	4	4	0	1	0	0	26
80	McCOMMONS, DJ	g	3-7	2-4	0-0	0	0	0	3	8	4	2	0	3	32
12	HILL, Mike	ġ	6-17	2-7	5-7	3	5	8	2	19	4	3	0	2	35
34	MOTES, Avery		2-4	1-2	0-0	0	2	2	5	5	2	0	0	1	15
12	SEIBERT, Nick		2-7	0-3	0-0	1	1	2	1	4	0	1	0	0	22
15	STRASSER, Aiden		0-3	0-3	0-0	0	0	0	1	0	0	0	0	0	8
23	WILLIAMS, Robby		0-0	0-0	0-0	0	0	0	2	0	0	0	0	0	6
	Team					2	0	2							
	Totals		22-67	8-30	6-9	9	13	22	24	58	13	8	0	8	200
3	FG % 1st Half: 9-32 28.1% FG % 1st Half: 2-14 14.3% FT % 1st Half: 3-5 60.0%	21	d half: 6	-35 37. -16 37.9	5% Gai	ne:	22-67 8-30 6-9	2	2.8% 6.7% 6.7%						Deadball Rebounds

vai	paraiso 94 • 5-4													
		Total	3-Ptr			boun	ds							
88	Player	FG-FGA	FG-FGA	FT-FTA	Off	Def	Tot	PF	TP	Α	TO	Blk	Stl	Min
23	ADEKOYA, Jubril f	2-6	0-1	3-4	1	7	8	1	7	1	1	0	0	21
25	PETERS, Alec f	5-5	2-2	1-2	0	0	0	2	13	1	2	0	1	16
10	GUEYE, Moussa d	3-4	0-0	4-4	2	2	4	2	10	0	2	2	0	15
04	DORITY, LaVonte g	1-5	0-3	0-0	0	4	4		2	3	1	0	0	22
15	WILLIAMS, Lexus g	3-4	0-1	5-5	1	7	8	2	11	4	3	0	3	27
05	CAPOBIANCO, Bobby	3-3	1-1	1-2	0	1	1	1	8	4	1	0	0	12
11	YEO, Clay	4-5	3-4	0-0	0	2	2	3	11	5	0	1	0	30
14	FERNANDEZ, Vashil	3-4	0-0	5-10	3	9	12	1	11	0	3	1	0	24
22	DAVIDSON, Nick	1-3	1-1	4-4	0	2	2		7	5	2	0	0	16
32	CHADWICK, David	6-9	1-3	1-2	1	1	2	0	14	2	0	0	0	17
	Team				0	3	3							
	Totals	31-48	8-16	24-33	8	38	46	13	94	25	15	4	4	200
3i Offic	FG % 1st Half: 4-9 44.4% 2 FT % 1st Half: 15-20 75.0% 2 ials: Peter Juzenas, Craig Murley, Ma	nd half: nd half: § rk Schnur	7-25 68. 4-7 57. 3-13 69.	1% Ga	me: me: me:	8-16	5	4.6% 0.0% 2.7%						Deadb Rebour 5
Atter	nical fouls: Cincinnati Christian-None idance: 1965 re by periods 1st		o-None.					In	0	er	2nd	Fa	ıst	
	innati Christian 23	35	58			Poin		Paint	T/		Chance			Bench
Valp	araiso 47		94			CCU VAL		20 46	19		11 16	1		9 51
	FG - CCU 2nd-03:26, VALPO 2nd-00:57. st lead - CCU by 2 1st-19:08, VALPO by 3	36 2nd-00:51					-	s	ore tie	- sd - 11				51

Game #7 Tuesday, Nov. 26, 2013 Valpo 85, UCF 70

Official Basketball Box Score -- Game Totals -- Final Statistics UCF vs Valparaiso 11/26/13 7:05 p.m. at Valparaiso, Ind. (ARC)



14-52 4-16 18-30
 FG % 1st Half:
 6-29
 20.7%
 2nd half:
 8-23
 34.8%
 Game:
 14-52
 26.9%

 3FG % 1st Half:
 1-10
 10.0%
 2nd half:
 3-6
 50.0%
 Game:
 4-16
 25.0%

 FT % 1st Half:
 7-11
 63.6%
 2nd half:
 11-19
 57.9%
 Game:
 18-30
 60.0%

Officials: Chris Beaver, Kyle Ingram, Jeff Albright Technical fouls: Valparaiso-None. Ball State-None. Attendanos: 2953 Valparaiso #10 fouled out at 4:25

Team

Score by periods	1st	2nd	Total		In	Off	2nd	Fast	
Valparaiso	31	38	69	Points	Paint	T/O	Chance	Break	Benc
Ball State	20	30	50	VALPO BSU	40	15 20	12	10 7	23 22

200

Deadball Rebounds



Contact: AARON LEAVITT Aaron.Leavitt@valpo.edu

Office: 219.464.6953 Cell: 219.476.6680 www.valpoathletics.com Valpo Sports Media Relations Athletics-Recreation Center 1009 Union Street Valparaiso IN 46383

Game #11 Saturday, Dec. 7, 2013 Saint Louis 67, Valpo 65

ial Basketball Box Score -- Game Totals -- Fin al Statistics Saint Louis vs Valparaiso 12/07/13 7:05 p.m. at Valparaiso, Ind. (ARC) Saint Louis 67 • 8-2 Player
 EVANS, Dwayne
 BARNETT, Jake
 LOE, Rob
 JETT, Jordair
 MCCALL JR, Mike
 GLAZE, Grandy
 MOBROOM, Austin
 LANCONA Tanone LANCONA, Tanner CRAWFORD, Mike AGBEKO, Reggie MANNING, John Team Totals 8 200 15 6 7 FG % 1st Half: 15-29 51.7% 2nd half: 9-30 30.0% 3FG % 1st Half: 2-7 28.6% 2nd half: 2-5 40.0% FT % 1st Half: 7-11 63.6% 2nd half: 8-13 61.5% Game: 24-59 40.7% Game: 4-12 33.3% Game: 15-24 62.5% Deadball Rebounds Valnaraiso 65 • 6-5 Tota 3.Ph Player ADEKOYA, Jubril PETERS, Alec GUEYE, Moussa DORITY, LaVonte
 PF
 TP

 1
 7

 3
 8

 4
 6

 2
 21

 0
 1

 2
 8

 5
 14

 0
 0

 2
 0
 A TO Blk 3 0 0 0 2 4 1 2 1 4 1 4 0 ## Min 14 35 26 32 23 30 27 3 10 0 0 2 1 0 2 3 2 1 0 3 0 0 0 1 WILLIAMS, Lexus COLEMAN, Jordan CAPOBIANCO, Bobby YEO, Clay FERNANDEZ, Vashil 0 0 0 Team Totals 4 200
 FG % 1st Half:
 9-26
 34.6%
 2nd half:
 13-32
 40.6%
 Game:
 22-58
 37.9%

 3FG % 1st Half:
 2-7
 28.6%
 2nd half:
 2-7
 28.6%
 Game:
 4-14
 28.6%

 FT % 1st Half:
 10-15
 66.7%
 2nd half:
 7-10
 70.0%
 Game:
 17-25
 68.0%
 Deadball Rebounds als: Steve Skiles, Pic Russell, Ed Crenshaw nical fouls: Saint Louis-None. Valparaiso-None Off 2nd Fast T/O Chance Break Bench 15 9 7 19 8 20 4 22 In Paint 34 34 39 28 67 30 35 65 Points SLU VALPO Last FG - SLU 2nd-00:00, VALPO 2nd-00:05. Game #14 Sunday, Dec. 22, 2013 **UCF 90, Valpo 62** Official Basketball Box Score -- Game Totals -- Final Statistics Valparaiso vs UCF 12/22/13 2:30 p.m. at Orlando, Fla. (CFE Arena) Valparaiso 62 • 8-6 Player
 ADEKOYA, Jubril
 PETERS, Alec
 GUEYE, Moussa
 CARTER, Keith
 DORITY, LaVonte
 COLEMAN, Jordan
 CAPOBLANCO, Bobby
 YEO, Clay
 WILLIAMS, Lexus
 FERNANDEZ, Vashil
 DAVIDSON, Nick 3. Ph TP A TO BIK Stl 18 22 18 28 24 21 24 11 16 12 DAVIDSON, Nick CHADWICK, David 3 22 32 Team Totals 20-51 9-28 13-17 6 23 29 24 62 10 17 2 2 200 FG % 1st Half: 4-20 20.0% 2nd half: 16-31 51.6% Game: 20-51 39.2% 3FG % 1st Half: 1-10 10.0% 2nd half: 8-18 44.4% Game: 9-28 32.1% FT % 1st Half: 11-15 73.3% 2nd half: 2-2 10.0.0 Game: 13-17 76.5% Deadball Rebounds 3.1 UCF 90 • 8-3
 PF
 TP
 A
 TO
 Bit
 Still

 0
 22
 2
 0
 0
 0
 0

 2
 0
 0
 1
 0
 0
 0
 0

 10
 0
 1
 0
 0
 0
 0
 0

 4
 10
 2
 1
 0
 1
 0
 0

 2
 7
 4
 1
 0
 4
 0
 3
 1
 1
 0

 2
 7
 4
 1
 0
 1
 0
 1
 0
 2
 1
 0
 1
 0
 1
 0
 1
 0
 1
 0
 0
 0
 0
 0
 0
 0
 0
 0
 0
 0
 0
 0
 0
 0
 0
 0
 0
 0
 0
 0
 0
 0
 0
 0
 0
 0
 0
 0
 0
 0
 0
 0
 < A TO Blk Stl Min ? 0 0 4 29 A FG-FG/ 4-5 0-0 2-3 0-1 1-3 0-2 0-0 2-3 0-0 2-3 0-0 1-1 1-1 1-1 0-0 7-8 0-1 3-9 4-9 3-9 1-5 4-5 3-4 0-0 4-6 1-2 1-2 0-0 2-2 2-6 0-0 1-2 3-4 0-0 0-0 3-5 0-0 2-2 8 28 21 24 17 16 15 20 7 12 1 1 2 9 25 34 14 90 16 8 3 12 200 31-60 11-19 17-25 FG % 1st Half: 14-29 48.3% 2nd half: 17-31 54.8% Game: 31-60 51.7% SFG % 1st Half: 8-12 66.7% 2nd half: 3-7 42.9% Game: 11-19 57.9% FT % 1st Half: 7-9 77.8% 2nd half: 10-16 62.5% Game: 17-25 68.0% Deadball Rebounds 4.1 Officials: Duke Edsall, Kevin Mathis, Bill Jacobson Technical fouls: Valparaiso-None. UCF-WILSON, Kasev Attendance: 4345 Jackson Hewitt UCF Holiday Classic Score by periods
 1st
 2nd
 Total

 20
 42
 62

 43
 47
 90

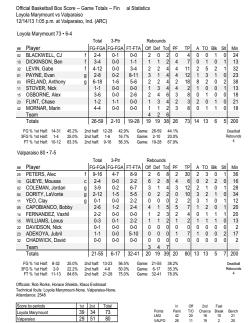
 In
 Off
 2nd
 Fast

 Points
 Paint
 T/O
 Chance
 Break
 Bend

 VALPO
 22
 4
 2
 2
 28

 UCF
 34
 21
 15
 8
 41
 Last FG - VALPO 2nd-00:41, UCF 2nd-00:13. Largest lead - VALPO by 2 1st-20:00, UCF by 33 2nd-08:44. Score tied - 1 time. Lead changed - 5 times.

Game #12 Saturday, Dec. 14, 2013 Valpo 80, Loyola Marymount 73



Game #15 Sunday, Dec. 29, 2013 ETSU 73, Valpo 62

Score tied - 4 times.

Deadball Rebounds

Official Basketball Box Score -- Game Totals -- Final Statistics

Debaund

Valparaiso vs ETSU 12/29/13 4:00pm at MSHA Athletic Center (Johnson City, TN)

Last FG - LMU 2nd-00:01, VALPO 2nd-03:54.

			Total	3-Ptr		Rel	bour	Ids .							
	Player		FG-FGA	FG-FGA	FT-FTA	Off	Def	Tot	PF	TP	Α	TO	Blk	Stl	Min
23	ADEKOYA, Jubril 1	F	2-3	0-0	0-0	1	5	6	1	4	0	3	0	0	18
25	PETERS, Alec 1	E	3-10	1-5	6-8	2	7	9	2	13	2	5	0	2	31
10	GUEYE, Moussa d	:	0-0	0-0	0-0	2	0	2	2	0	0	3	1	0	6
00	CARTER, Keith	1	2-3	1-1	0-0	0	2	2	4	5	0	3	0	0	14
04	DORITY, LaVonte		5-12	1-6	3-3	0	3	3	3	14	2	2	0	0	38
02	COLEMAN, Jordan		1-3	0-2	3-5	1	2	3	2	5	0	2	1	2	15
05	CAPOBIANCO, Bobby		1-2	0-0	0-0	0	0	0	2	2	0	2	1	0	13
14	FERNANDEZ, Vashil		5-9	0-0	0-0	8	6	14	2	10	0	0	3	0	31
15	WILLIAMS, Lexus		3-11	1-5	0-0	0	2	2	4	7	5	2	0	0	26
32	CHADWICK, David		1-3	0-0	0-0	1	2	3	1	2	1	0	0	1	8
_	Team					1	0	1				2			
	Totals	Ī	23-56	4-19	12-16	16	29	45	23	62	10	24	6	5	200

FG % 1st Half: 8-25 32.0% 2nd half: 15-31 48.4% Game: 23-56 41.1% 3FG % 1st Half: 1-8 12.5% 2nd half: 3-11 27.3% Game: 4-19 21.1% FT % 1st Half: 4-6 66.7% 2nd half: 8-10 80.0% Game: 12-16 75.0% ETSU 73 • 7-6

			Total	3-Ptr		Rel	bour	ids							
<i>a a</i>	Player		FG-FGA	FG-FGA	FT-FTA	Off	Def	Tot	PF	TP	Α	TO	Blk	Stl	Min
13	MERRIWEATHER, A.J.	f	3-8	0-1	3-4	2	1	3	1	9	0	3	0	5	31
20	HARRIS, Hunter	f	1-2	0-0	0-0	1	7	8	2	2	1	0	5	2	30
35	GADSDEN-GILLIARD,	Κf	5-12	3-4	0-0	0	3	3	5	13		2	1	2	30
01	McCLAIN, Petey	g	1-1	0-0	2-5	1	4	5	3	4	5	1	0	1	18
04	REMBERT, Rashawn	g	3-8	3-7	7-8	1	0	1	2	16	1	1	0	0	37
05	RILEY, Jalen		5-15	2-4	7-8	0	0	0	3	19		2	0	4	21
15	WILSON, Lester		4-10	2-5	0-0	1	1	2	0	10	0	0	0	0	19
34	PODERIS, Lukas		0-1	0-0	0-0	0	3	3	3	0	1	0	1	0	14
_	Team					2	1	3							
	Totals		22-57	10-21	19-25	8	20	28	19	73	11	9	7	14	200
FG	5 % 1st Half: 12-28 42.9%	6 2ni	i half: 10	-29 34.5	5% Gan	ne: 2	22-57	7 38	.6%						Deadball
3FG	6 % 1st Half: 6-12 50.0%	6 2ni	i half: 4	-9 44.4	1% Gan	ne: :	10-21	47	.6%					R	ebounds
FI	F % 1st Half: 12-14 85.7%	6 2n	d half: 7	11 63.6	5% Gan	ne: 3	19-25	5 76	.0%						4
Tech Atte	Officials: Pat Adams, Alfred Smith, Brian Shay Technial fous: Vanarias-Niene, ETSU-None. Attendance: 2462														
	re by periods	1st		otal					In	0		2nd		ist	
	paraiso	21		52			Poin VAI		Paint 36	T/		hance 11		eak 5	Bench 26
ETS	U	42	31 7	73			ETS		18	2		14		9	29

VALPO 36 11 11 6 26 ETSU 18 27 14 9 29 Last FG - VALPO 2nd-00:18, ETSU 2nd-00:51. Laroest lead - VALPO by 4 1st-18:34, ETSU by 23 2nd-18:47 Score tied - 1 time. Lead changed - 1 time

Game #13 Saturday, Dec. 21, 2013 Valpo 89, Southeastern 46

Official Basketball Box Score Game Totals Final Statistics Southeastern vs Valparaiso 12/21/13 6:30 p.m. at Orlando, Fia. (CFE Arena)														
Official Basketball Box	Scor	e Gar	ne Tota	als Fi	inal Statistics									
Southeastern vs Valpar 12/21/13 6:30 n m at	aiso Orlai	ndo El:	(CFF	Arena)										
Southeastern 46														
Southeastern 46		Total	3-Ptr		Rebounds									
## Player		FG-FGA		FT-FTA	Off Def Tot PF TP A TO Blk Stl Min									
21 Moore, Brandon 32 Mitchell, Timothy	f c	2-13 5-13	1-6	0-0 5-7	3 6 9 1 5 0 3 0 1 28 3 4 7 2 15 0 1 3 0 28									
32 Mitchell, Timothy 03 Thomas, Dana	g	2-6	0-0	1-4	2 4 6 2 5 3 2 1 1 26									
12 Wilcox, Deshawn	g	0-4	0-2	0-0	0 1 1 1 0 0 2 0 1 21									
33 Hodges, Jake 01 Johnson, Dwayne	g	2-7 1-7	1-2	0-0	0 1 1 0 5 0 1 0 2 21 0 0 0 1 2 0 2 0 0 16									
os Talley, Jordan		0-4	0-2	4-6										
os Talley, Jordan 10 Royal, Amir		3-4	0-0	1-3	0 2 2 0 7 0 4 1 1 16									
 Konieczny, Caleb Little, Joe 		1-2	1-2	0-0	0 1 1 1 3 0 0 0 0 14 1 1 2 0 0 1 0 1 0 9									
Team					4 1 5									
Totals		16-60	3-15	11-23	13 22 35 10 46 5 15 6 6 200									
FG % 1st Half: 7-33 21.29 3FG % 1st Half: 2-8 25.09	6 2nd	i half: 9 i half: 1	-27 33.3	5% Gar 5% Gar	me: 16-60 26.7% Deadbal me: 3-15 20.0% Rebound									
3FG % 1st Half: 2-8 25.09 FT % 1st Half: 4-8 50.09	6 2nd	i half: 7	-7 14.3 -15 46.7	™ Gar % Gar										
Valparaiso 89 • 8-5														
		Total	3-Ptr		Rebounds									
## Player			FG-FGA	FT-FTA										
23 ADEKOYA, Jubril 25 PETERS, Alec	f	3-4	0-1	0-0	0 2 2 3 6 2 2 0 0 21 1 3 4 1 16 2 0 0 2 16									
10 GUEYE, Moussa c 1-1 0-0 2-2 0 4 4 3 4 1 3 3 2 13														
00 CARTER, Keith g 3-5 2-3 0-0 0 3 3 1 8 5 3 0 2 18 04 DORITY, LaVonte g 7-9 4-5 0-0 1 1 2 1 18 3 2 0 0 17														
04 DORITY, LaVonte g 7-9 4-5 0-0 1 1 2 1 18 3 2 0 0 17 02 COLEMAN, Jordan 1-7 0-1 3-4 1 1 2 1 5 2 1 1 0 18														
02 COLEMAN, Jordan 1-7 0-1 3-4 1 1 2 1 5 2 1 1 0 18 05 CAPOBIANCO. Bobby 2-5 2-2 0-0 0 5 5 1 6 3 1 0 1 17														
os CAPOBIANCO, Bobby 2-5 2-2 0-0 0 5 5 1 6 3 1 0 1 17 11 YEO, Clay 2-5 1-2 2-2 0 2 2 1 7 2 1 0 2 18 VEO, Clay 2-5 1-2 2-2 0 2 2 1 7 2 1 0 2 18 4 EEDMANDEZ Vachili 3-4 0-0 1-2 2 7 4 1 0 2 18														
11 YEO, Clay 2-5 1-2 2-2 0 2 2 1 7 2 1 0 2 18 14 FERMANDEZ Vachil 3-4 0-0 1-2 2 5 7 4 7 0 0 3 0 22														
11 10<														
15 WILLIAMS, Lexus 2-4 1-2 0-0 0 1 1 4 5 1 2 0 1 15 22 DAVIDSON, Nick 0-2 0-1 0-0 0 2 2 1 0 2 1 0 2 1 2 1 0 2 1 2 1 0 2 1 2 1 0 2 1 2 1 0 2 1 2 1 0 2 1 2 1 0 2 1 2 1 0 2 1 2 1 0 2 1 2 1 2 1 2 1 0 2 1 2 1 2 1 2 1 2 1 2 1 2 1 2 1 1 2 1 2 1 2 2 1 2 2 1														
leam IIIIIIII45														
Ieam 1 4 5 Totals 33-60 15-24 8-10 7 37 44 21 89 23 16 8 12 200														
FG % 1st Half: 18-27 66.7% 2nd half: 15-33 45.5% Game: 33-60 55.0% Deadball														
Officials: Steve Pyatt, Kevin Ma Technical fouls: Southeastern-M Attendance: 364 Jackson Hewitt UCF Holiday Cla Exhibition for Southeastern	lone. V ssic	'alparaiso	-None.											
Score by periods	1st		otal		In Off 2nd Fast									
Southeastern	20		16		Points Paint T/O Chance Break Bench SEU 22 4 8 2 16 VALPO 28 13 4 6 37									
Valparaiso	48		39											
			39											
Valparaiso Last FG - SEU 2nd-00:24, VALPO 2 Largest lead - SEU None, VALPO by		24. 1-05:02.	1 24		Score tied - 0 times. Lead changed - 0 times.									
		24. 1-05:02.	an	ne i	Score tied - 0 times. Lead changed - 0 times.									
Last FG - SEU 2nd-00:24, VALPO 2 Largest lead - SEU None, VALPO by	nd-01:: 45 2ni	^{24.} 1-05:02.			Score tied - 0 times. Lead changed - 0 times.									
Last FG - SEU 2nd-00:24, VALPO 2 Largest lead - SEU None, VALPO by	nd-01:: 45 2ni	^{24.} 1-05:02.			Score tied - 0 times. Lead changed - 0 times.									
Last FG - SEU 2nd-00:24, VALPO 2 Largest lead - SEU None, VALPO by	nd-01:: 45 2nr	^{24.} 9-05:02. G	ay,	Ja	Score tied - 0 times. Lead charged - 0 times. #16 nn. 2, 2014									
Last FG - SEU 2nd-00:24, VALPO 2 Largest lead - SEU None, VALPO by	nd-01:: 45 2nr	^{24.} 9-05:02. G	ay,	Ja	Score tied - 0 times. Lead charged - 0 times. #16 nn. 2, 2014									
Last FG - SEU 2nd-00:24, VALPO 2 Largest lead - SEU None, VALPO by	nd-01:: 45 2nr	^{24.} 9-05:02. G	ay,	Ja	Score tied - 0 times. Lead changed - 0 times.									
Last FG - SEU 2rd-00:24, VALPO 2 Largest lead - SEU Hone, VALPO by This Official Basketball Box Score	ur Ve	ent G sd	ay, o 8	Ja	^{Screted - 0 times.} #16 in. 2, 2014 UIC 72									
Last FG - SEU 2rd-00:24, VALPO 2 Largest lead - SEU Rone, VALPO by This Official Basketball Box Score UIC vs Valparaiso	ur Va Ga	24. 9-05:02. sd sd up	ay, 0 8 s - Fin	Ja 7, 1	^{Screted - 0 times.} #16 in. 2, 2014 UIC 72									
Last FG - SEU 2rd-00:24, VALPO 2 Largest lead - SEU Hone, VALPO by This Official Basketball Box Score	ur Va Ga	24. 9-05:02. sd sd up	ay, 0 8 s - Fin	Ja 7, 1	^{Screted - 0 times.} #16 in. 2, 2014 UIC 72									
Last FG - SEU 2rd-00:24, VALPO 2 Largest lead - SEU Rone, VALPO by This Official Basketball Box Score UIC vs Valparaiso	ur Va Ga	24. 1-05:02. Sd Ip me Total nd. (ARC	ay, 08 ^{s - Fin}	Ja 7, 1	^{Screted - 0 times.} #16 in. 2, 2014 UIC 72									
Last FG - SEU 2nd-00-24, VALPO 2 Laspest and - SEU from, VALPO 2y Cofficial Basketball Box Score UIC vs Valparaiso 01/02/14 7.05 p.m. at Valpare UIC 72 - 5-10 (0-1)	nd-01:: 45 2nr UII Va Ga aiso, Ir	rsd me Total	ay, 0 8 s Fin) 3-Ptr	Ja 7, 1 al Statis	Bere tid - 0 times. #16 m. 2, 2014 UIC 72 stcs									
Lee FG - SEU 2nd 40.24, VLUO 3 Largest Init - SEU None, VLUO 3 Official Basketball Rox Score UIC 34 Valparaiso 01/02/14 7.05 p.m. at Valpare UIC 72 - 610 (0-1) # Player	nd-01:: 45 2nr UI Va Ga aiso, Ir	eta s-os:o2. G sd sd blp me Total nd. (ARC Total FG-FGA	ay, 0 8 s - Fin) 3.Ptr FG-FGA	Ja 7, V al Statis	Source for - 0 times. #16 un. 2, 2014 UIC 72 stics									
Lest FG - SEU 2nd-00-24, VALPO 2 Langest tead - SEU floret, VALPO 2y Official Basketball Box Score UIC vs Valparaiso 01/02/14 7.05 p.m. at Valpare UIC 72 - 5-10 (0-1) <u>at Player</u> 1 BIRT, Pat	ur 45 2ni 45 2ni Va Va aiso, li	24. 5-05:02. G sd sd p me Total me Total <u>FG-FGA</u> 1-4	ay, 0 8 s - Fin) 3-Ptr <u>FG-FGA</u> 0-0	Ja 7, 1 al Statis	Score field - 0 times. #16 m. 2, 2014 UIC 72 stos Rebounds $\left[\frac{\text{Off } $									
Last FG - SEU 2nd-00-24, VALPO 2 Laspett and - SEU from, VALPO 2y Official Basketball Box Score UIC vs Valparaiso 01/02/14 7.05 p.m. at Valpare UIC 72 - 5-10 (0-1) <u># Player</u> 13 BIRT, Pat 13 BIRT, Pat 13 HARS, Sordan	nd-01:: 45 2nr UI Va Ga aiso, Ir	24. -05:02. G -sd -sd -sd -sd -sd -sd -sd -sd	ay, 08 s Fin) 3-Ptr <u>FG-FGA</u> 0-0 2-5 0-0	Ja 7, 1 al Statis	$\frac{1}{12} \begin{array}{c} \text{Score field - 0 times.} \\ \text{H16} \\ \text{m. 2, 2014} \\ \text{UIC 72} \\ \text{stos} \\ \end{array}$									
Left RC - SBU 2nd 40:34, VAUIO 2 Largest lead - SBU None, VAUIO 2 UIC vs Valparatio UIC vs Valparatio 01/02/14 7:05 p.m. at Valpara UIC 72 - 5-10 (0-1) <u># Player</u> TI BIRT Pat TI HUMES, Hayden S HARKS, Jordan BROYN Marc	ur 45 2ni Va Ga aiso, li	24. -05:02. G -sd -sd -sd -sd -sd -sd -sd -sd	ay, 08 s Fin) 3-Ptr <u>FG-FGA</u> 0-0 2-5 0-0 0-0	Ja 7, 1 al Statis FT-FTA 2-2 0-0 1-4 5-5	Between terms Series Rebounds 0 0 1 4 0 0 1 4 0 0 1 4 1 0 0 1 4 1 0 0 1 4 1 0 1 1 2 1 0 0 1 1 2 1 0 0 1 1 2 1 0 1 1 2 1 0 1 1 2 1 0 1 1 1 0 1 1 1 0 1 1 1 1 0 1 1 1 1 0 1									
Last RG - SEU 2nd-00-24, VALPO 2 Laspett and - SEU fune, VALPO 2 Cofficial Basketball Box Score UIC vs Valparaiso 01/02/14 7.05 p.m. at Valpare UIC 72 - 5-10 (0-1) <u># Player</u> 11 BIRT, Pat 13 HIMES, Hayden 13 HARKS, Jordan 10 BRAVM, Marc 4 BARLOW, Kelsey	nd-01:: 45 2ni V2 Ga aiso, h f f f	24. -05:02. G sd sd p 	ay , o 8 s - Fin) 3-Ptr <u>FG-FGA</u> 0-0 2-5 0-0 2-5 0-1 2-7	Ja 7, 1 al Statis FT-FTA 2-2 0-0 1-4 5-5 1-5	$\frac{1}{10} \frac{1}{100} \frac{1}{$									
Lief RC - SEU 2nd 40:34, VAURO 2 Largest inid - SEU None, VAURO 2 Official Basketball Box Score UIC vs Valparaiso 01/02/14 7:05 p.m. at Valpare UIC 72 - 5-10 (-1) <u>em Player</u> 11 BIRT Pat 13 HUMES, Hayden 15 HARKS, Jordan 16 BROWN, Marc 46 BRALOW, Kelsey 40 SINIER, Gabe	nd-01:: 45 2mi V2 Ga aiso, h f f f f g	24, -05:02. G sd ig ig rotal rotal rG-FGA 1-4 5-9 4-6 7-13 5-14 2-3	ay, o 8 s Fin) 3-Ptr <u>FG-FGA</u> 0-0 2-5 0-0 0-1 2-7 2-2	Ja 7, 1 al Statis FT-FTA 2-2 0-0 1-4 5-5 1-5 0-0	$\begin{tabular}{lllllllllllllllllllllllllllllllllll$									
Last RG - SEU 2nd-00-24, VALPO 2 Laspett tead - SEU florer, VALPO 2 Cofficial Basketball Box Score UIC vs Valparaiso 01/02/14 7.05 p.m. at Valpare UIC 72 - 5-10 (0-1) <u># Player</u> 11 BIRT, Pat 13 HIMES, Hayden 13 HARKS, Jordan 10 BRAVM, Kelsey 2 PARKER, Jay	nd-01:: 45 2mi V2 Ga aiso, h f f f f g	24, -05:02. G -Sd -100 -100 -100 -100 -100 -100 -100 -10	ay , o 8 s - Fin) 3-Ptr <u>FG-FGA</u> 0-0 2-5 0-0 2-5 0-1 2-7	Ja 7 , 1 al Statis FT-FTA 2-2 0-0 1-4 5-5 1-5 0-0 0-0	$\label{eq:linear} \begin{array}{c} \text{Screttind - 0 times.} \\ \text{#16} \\ \text{m. 2, 2014} \\ \text{UIC 72} \\ \text{stcs} \\ \end{array}$									
Let FG - SED Jack-GO-24, VLMO 3 Largest Isad - SED Note, VLMO 5 UC 54 Valparaiso UIC 54 Valparaiso UIC 72 - 5-10 (0-1) Player Player Player Player Player S HUMES, Hayden 5 HUMES, HAYDEN	nd-01:: 45 2mi V2 Ga aiso, h f f f f g	At 4:05:02. G Sd Ipp me Total FG-FGA 1-4 FG-FGA 5-9 4-6 7-13 5-14 2-3 0-0 1-2 0-0	ay, o 8 s Fin) 3-Ptr <u>FG-FGA</u> 0-0 2-5 0-0 2-5 0-0 0-1 2-7 2-2 0-0 0-0 0-0	Ja 7, 1 al Statis FT-FTA 2-2 0-0 1-4 2-5 1-5 0-0 1-5 0-0 0-0 1-2 0-0	$\frac{\text{Set eff} - 0 \text{ inves.}}{\text{ind} \text{ changed} - 0 \text{ inves.}}$ #16 n. 2, 2014 UIC 72 store $\frac{\text{fedounds}}{10 \text{ of } 0 \text{ i } 1 \text{ changed} - 0 \text{ inves.}}{10 \text{ changed} - 0 \text{ inves.}}$									
Lief RG - SBU 2nd 40:34, VAURO 2 Largent Inid - SBU None, VAURO 2 UC vs Valparatio 0102/14 / 7:05 p.m. at Valpara UI C vz - 5:10 (0-1) <u>W Player</u> 11 BIRT Pat 13 HUMES Haydon 15 HARKS, Jordan 15 HARKS, Jordan 16 BROVM, Kelsey 20 SNIDER, Gabe 20 SRUER, Gabe 20 FELLS, Ahman 34 GCUIRE, Markese 40 WIEGAND, Jake	nd-01:: 45 2mi V2 Ga aiso, h f f f f g	24, 4-05:02. G Sd 100 100 100 100 100 100 100 10	ay, o 8 s Fin) 3-Ptr <u>FG-FGA</u> 0-0 2-5 0-0 0-1 2-5 0-0 0-1 2-2 0-0 0-0 0-0 0-0	Ja 7, 1 al Statis FT-FTA 2-2 0-0 1-4 5-5 1-5 1-5 1-5 0-0 0-0 1-2 0-0 0-1	$\label{eq:entropy} \begin{array}{c} \text{Generalized barriers} \\ \text{H16} \\ \text{m. 2, 2014} \\ \text{UIC 72} \\ \text{sites} \\ \end{array}$									
Let R. Sty Jack Josk, AUG 3 Largent Ind SEU Note, VALID 3 Cofficial Basketball Box Score UIC vs Valparaiso UIC 72 • 5-10 (c-1) Player I BIRS, Hayden I BIRS, HAYS, John J BIRS, Hayden I BIRS, HAYS, John J BIRS, HA	nd-01:: 45 2mi V2 Ga aiso, h f f f f g	At 4:05:02. G Sd Ipp me Total FG-FGA 1-4 FG-FGA 5-9 4-6 7-13 5-14 2-3 0-0 1-2 0-0	ay, o 8 s Fin) 3-Ptr <u>FG-FGA</u> 0-0 2-5 0-0 2-5 0-0 0-1 2-7 2-2 0-0 0-0 0-0	Ja 7, 1 al Statis FT-FTA 2-2 0-0 1-4 2-5 1-5 0-0 1-5 0-0 0-0 1-2 0-0	$\label{eq:entropy} \begin{array}{c} \text{Generating} \\ \text{H16} \\ \text{m. 2, 2014} \\ \text{UIC 72} \\ \text{stars} \\ \hline \\ $									
Lief RG - SBU 2nd 40:34, VAURO 2 Largent Inid - SBU None, VAURO 2 UC vs Valparatio 0102/14 / 7:05 p.m. at Valpara UI C vz - 5:10 (0-1) <u>W Player</u> 11 BIRT Pat 13 HUMES Haydon 15 HARKS, Jordan 15 HARKS, Jordan 16 BROVM, Kelsey 20 SNIDER, Gabe 20 SRUER, Gabe 20 FELLS, Ahman 34 GCUIRE, Markese 40 WIEGAND, Jake	nd-01:: 45 2mi V2 Ga aiso, h f f f f g	24, 4-05:02. G Sd 100 100 100 100 100 100 100 10	ay, o 8 s Fin) 3-Ptr <u>FG-FGA</u> 0-0 2-5 0-0 0-1 2-5 0-0 0-1 2-2 0-0 0-0 0-0 0-0	Ja 7, 1 al Statis FT-FTA 2-2 0-0 1-4 5-5 1-5 1-5 1-5 1-5 0-0 0-0 1-2 0-0 0-1	$\label{eq:product} \begin{array}{c} \text{Soft Bird - 0 times.} \\ \text{#16} \\ \text{m. 2, 2014} \\ \text{UIC 72} \\ \text{sites} \\ \end{array}$									
Les RG - SEU 2nd-00.24, VALPO 2 Largest test - SEU Hone, VALPO 2 Official Basketball Box Score UIC vs Valparaiso 01/02/14 7-05 p.m. at Valpar UIC 2vs 5-10 (0-1) # Player 11 BIRT, Pat 13 BIRT, Pat 14 BIRT, Pat 19 BIRT, Pat 10 BIRT, Pat 19 B	nd-01:: 45 2nd V2 Ga aiso, h f f f f g g	²⁴ + 95:02. G - sd - sd	ay, o 8 s - Fin) FG-FGA 0-0 2-5 0-0 0-1 2-7 0-0 0-0 0-0 0-0 0-0 0-0 0-0 0-0 0-0 0	Ja 7 , 1 al Statis FT-FTA 2 -2 0 1 -4 5 -5 5 1 -5 5 1 -5 1 -5 1 -10 1 -19	$\label{eq:product} \begin{array}{c} Grade and a bised of a bise$									
Lief RC - SEU 2nd 40:34, VAUIO 2 Largest insd - SEU None, VAUIO 2 UIC vs Valparaiso 01/02/14 / Co5 p.m. at Valpara UIC 72 - S-10 (c-1) 4 9 Player 11 BIRT. Pat 13 HUMES, Hayden 15 HARKS, Jordan 16 BROWN, Marc 16 BROWN, Marc 10 BROWN, Jake 10 YELES, Annan 11 Gata 10 YELES, Annan 11 Gata 10 YELES, Annan 11 Gata 11 Gata	f f f g g	20. 3-05:02. G sd ippo rotal FG-FGA 1-4 5-9 4-6 7-13 5-14 2-0 0-0 1-2 2-8-55 0-0 0-12 2-2-55 0-0 0-12 0-0 0-12 0-0 0-12 0-0 0-12 0-0 0-12 0-0 0-0 0-0 0-0 0-0 0-0 0-0 0-	ay, o 8 s - Fin) 3Ptr <u>FG-FGA</u> 0-0 0-0 0-0 0-0 0-0 0-0 0-0 0-0 0-0 0-	Ja 7 , 1 al Statis FI-FTA 2 ·2 0 1.4 5-5 1-5 0-0 0-1 0-1 0-1 0-1 0-1 0-0 0-1 0-0 0-1 0-0 0-1 0-0 0-1 0-1	$\label{eq:product} \begin{array}{c} \text{Higher} \\ Hi$									
Lief RC - SEU 2nd -00-34, VALPO 2 Largest inid - SEU None, VALPO 2 COfficial Basketball Box Score UIC vs Valparaiso 01/02/14 7-05 p.m. at Valpare 01/02/14 7-05 p.m. at Valpare 1 BIRT, Pat 1 BIRT, Pa	f f f g g	20. 3-05:02. G sd ippo rotal FG-FGA 1-4 5-9 4-6 7-13 5-14 2-0 0-0 1-2 2-8-55 0-0 0-12 2-2-55 0-0 0-12 0-0 0-12 0-0 0-12 0-0 0-12 0-0 0-12 0-0 0-0 0-0 0-0 0-0 0-0 0-0 0-	ay, o 8 s - Fin) FG-FGA 0-0 2-5 0-0 0-1 2-7 0-0 0-0 0-0 0-0 0-0 0-0 0-0 0-0 0-0 0	Ja 7 , 1 al Statis FI-FTA 2 ·2 0 1.4 5-5 1-5 0-0 0-1 0-1 0-1 0-1 0-1 0-0 0-1 0-0 0-1 0-0 0-1 0-0 0-1 0-1	$\label{eq:product} \begin{array}{c} \text{Higher} \\ Hi$									
Lief RC - SEU 2nd 40:34, VAUIO 2 Largest insd - SEU None, VAUIO 2 UIC vs Valparaiso 01/02/14 / Co5 p.m. at Valpara UIC 72 - S-10 (c-1) 4 9 Player 11 BIRT. Pat 13 HUMES, Hayden 15 HARKS, Jordan 16 BROWN, Marc 16 BROWN, Marc 10 BROWN, Jake 10 YELES, Annan 11 Gata 10 YELES, Annan 11 Gata 10 YELES, Annan 11 Gata 11 Gata	f f f g g	24, +05:02. G sd point rd-rda	ay, o 8 s - Fin) 3-Ptr F <u>G-FGA</u> 0-0 2-5 0-0 0-1 2-7 2-2 2-0 0-0 0-0 0-0 0-0 0-0 0-0 0-0 0-0	Ja 7 , 1 al Statis FI-FTA 2 ·2 0 1.4 5-5 1-5 0-0 0-1 0-1 0-1 0-1 0-0 0-1 0-0 0-1 0-0 0-1 0-0 0-0	$\begin{array}{c} \text{Higher} \\ \text{Higher} \\$									
Lief RC - SEU 2nd 40.34, VAURO 2 Largent Inid - SEU None, VAURO 2 COfficial Baskethall Box Score UIC vs Valparaiso 01102114 7.05 p.m. at Valpare UIC 72 - 610 (0-1) <u># Player</u> 1 BIRT, Pat 3 HUMES, Hayden 15 HARKS, Jordan 16 BROWN, Marc 4 SINDER, Gabe 2 PARCER, Jay 3 FELLS, Ahman 4 MUCNTON, Will Team Totals 16 Nathat: 15-29 S171 36 N KitHait: 15-29 S171 37 N KitHait: 15-29 S171 36 N KitHait: 15-29 S171 36 N KitHait: 15-29 S171 36 N KitHait: 15-29 S171 37 N KitHait: 15-29 S171 36 N KitHait: 15-29 S171 36 N KitHait: 15-29 S171 37 N KitHait: 15-29 S171 36 N KitHait: 15-29 S171 37 N KitHait: 15-29 S171 38 N KitHait:	10-01:: 10-	24, 4-05:02. G sd alpo me Total fG-FGA 1-4 2-9 4-6 -0 -0 -0 -0 -0 -0 -0 -0 -0 -0	ay, o 8 s - Fin) 3-Ptr FG-FGA 0-0 2-5 0-0 0-1 2-7 2-2 0-0 0-0 0-0 0-0 0-0 0-0 0-0	Ja 7 , 1 al Static 7 , 1 al Static 7 , 1 2 , 2 0 , 0 1 , 4 5 , 5 0 , 0 0 , 1 1 , 5 0 , 0 0 , 0 1 , 1 5 , 0 0 , 0 1 , 1 5 , 0 0 , 0 1 , 1 5 , 0 1 ,	$\label{eq:product} \begin{tabular}{lllllllllllllllllllllllllllllllllll$									
Lief RG - SEU 2nd 00.24, VALPO 2 Largent had - SEU Hone, VALPO 2y Control of the second secon	1452ni 452ni Ga aiso, li f f f g g g	24, 5-05:02. G Sd 100 100 100 100 100 100 100 10	ay, o 8 s - Fin) 3-Ptr FG-FGA 0-0 0-0 0-0 0-0 0-0 0-0 0-0 0-	Ja 7, 1 al Statis 1.4 5.5 1.5 5.5 1.5 5.5 1.5 1.5 0.0 0.0 0.1 0.0 0.1 0.0 0.1 0.0 0.1 0.0 0.1 0.0 0.1 0.0 0.1 1.4 5.5 1.5 5 1.5 5 1.5 5 1.5 5 1.5 5 1.5 5 1.5 5 5 5	$\begin{tabular}{ c c c c c c c c c c c c c c c c c c c$									
Lee FG - SEU 2nd 40:34, VAUG 2 Largent insd - SEU None, VAUG 2 Control - SEU None, VAUG 2 VALUE - SEU None, VAUG 2 VEC - SEU -	Ga aiso, li f f 6 2r	24. +05:02. G sd ipp me Total r <u>G-FGA</u> 1.4 2.9 4.6 7.13 5.9 4.6 7.13 5.9 4.6 7.13 0.0 1.2 2.8 5.5 1.2 0.0 0.2 1.2 1.2 1.2 1.2 1.2 1.2 1.2 1	ay, ay, ay, ay, ay, ay, by ay, by constants constants constants constants constants constants constants constants constants constants constants constants constants constants constants constants constants constants constants constants constants constants constants constants constants constants constants constants constants constants constants constants constants constants constants constants constants constants constants constants constants constants constants constants constants constants constants constants constants constants constants constants constants constants constants constants constants constants constants constants constants constants constants constants constants constants constants constants constants constants constants constants constants constants constants constants constants constants constants constants constants constants constants constants constants constants constants constants constants constants constants constants constants constants constants constants constants constants constants constants constants constants constants constants constants constants constants constants constants constants constants constants constants constants constants constants constants constants constants constants constants constants constants constants constants constants constants constants constants constants constants constants constants constants constants constants constants constants constants constants constants constants constants constants constants constants constants constants constants constants constants constants constant	Ja 7, 1 al Statis 1-5 0-0 1-2 0-0 1-2 0-0 1-2 0-0 0-1 0-1 0-0 1-2 0-0 1-2 0-0 0-1 0-0 1-2 0-0 0-1 0-0 1-2 0-0 1-2 0-0 1-2 1-5 5 5 5 5 5 5 5 5 5 5 5 5 5 5 5 5 5 5	$\label{eq:product} \begin{array}{c} \text{General} \\ \text{H16} \\ \text{In 2, 2, 2014} \\ \text{UIC 72} \\ \text{uic 3, 2, 2014} \\ \text{UIC 72} \\ \text{sics} \\ \end{array}$									
Las R.G SEU 2nd - 40-34, VALPO 2 Laspet Initial - SEU None, VALPO 2 UIC vs Valparaiso 0110/214 7-05 p.m. at Valpare UIC 72 - 5-10 (0-1) 49 Player 11 BIRT, Pat 13 HUMES, Hayden 15 HARKS, Jordan 16 BROWN, Marc 16 BROWN, Marc 16 BROWN, Marc 16 BROWN, Marc 16 BROWN, Marc 16 BROWN, Marc 17 Statust 15-29 5171 37 CK Lashart 15-20 5171 37 CK Lasha	1452ni 452ni Ga aiso, li f f f g g g	24. 5-05-02. G sd Ip me Total reg-rega 4-6 7-13 5-14 2-3 0-0 1-2 0-0 3-4 0-0 1-2 28-55 5-14 2-3 0-0 1-2 0-0 3-4 0-0 1-2 1-2 0-0 3-4 0-0 1-2 1-2 1-2 1-2 1-2 1-2 1-2 1-2	ay, 3 -Ptr FG-FGA 0 -0 2 -5 0 -0 0 -0 1 -2 1 -2 1 -2 1 -2 2 -2 1 -2 1 -2 2 -2 1 -2 1 -2 2 -2 1 -2 1 -2 2 -2 1 -	Ja 7, 1 al Statis FT-FTA 2-2 0-0 1-4 5-5 1-5 1-5 1-5 1-5 1-5 1-5 1-5 1-5 1-5	$\label{eq:product} \begin{array}{c} \text{Bornething} \\ \text{H16} \\ \text{In 2, 2, 2014} \\ \text{UIC 72} \\ \text{uic 3, 2, 2014} \\ \text{UIC 72} \\ \text{uic 3, 2, 2014} \\ \text{uic 3, 2014} \\ uic 3, 20$									
Let FG - 580 Joed -0.24, VLM 0 J Largent Ind - 580 Mone, VLM 0 J Largent Ind - 580 Mone, VLM 0 J UC Valparaiso UIC Valparaiso UIC Valparaiso UIC 72 - 510 (c.1) <u># Player</u> 1 BIRC/H, Marce 9 HUMES, Hayden 1 BIRC/H, HAYDEN 1 BIR	145 2m 45 2m 45 2m 45 2m 45 2m 5 2m 5 2m 6 2m 6 2m 6 2m 7 6 6 2m 7 7 8 2m 7 7 7 7 7 7 7 7 7 7 7 7 7 7 7 7	Att + 05:02. G sd ibox ibo	ay, ay, a -Fin b a -Fin b a -Fin b a -Fin b a -Fin b a -Fin b a -Fin b a -Fin b b -Constant b -Constant c	Ja 7, 1 al Statist 7, 1 2-2 0-0 1-4 5-5 1-5 5-1-5 1-5 5-1-5 1-5 0-0 0-0 1-2 0-0 0-1 0-0 0-1 0-0 0-1 0-0 0-1 0-0 0-1 1-2 0-0 0 1-4 1-5 5-5 1-5 1	$\begin{array}{c} \text{Methad} \\ \text{H16} \\ \text{m. 2, 2014} \\ \text{UIC 72} \\ \text{stars} \\ with the set of the$									
Lief RG - SEU 2nd 40:34, VAUID 2 Largest inid - SEU None, VAUID 2 UT - SEU 2nd 40:34,	nd-01:: 45 2nd V2 Ga aiso, li f f f g g g	Att 4-05-02. G Sd Sd Ippo me Total FG-FGA 14 5-9 4-6 7-13 5-2 0-0 0-3-4 0-0 1-2 0-0 0-3-4 0-0 1-2 0-0 0-3-4 0-1 0-1 0-1 0-1 0-1 0-1 0-1 0-1	ay, 3 -Pir 6 - 6 - 0 - 0 2 - 5 0 - 0 0 - 0 1 - 1 2 - 2 - 5 1 - 2 1 - 2 2 - 5 0 - 0 1 - 2 2 - 5 0 - 0 1 - 2 2 - 5 1 - 2 1 - 2 2 - 5 1 - 2 - 1 - 2 - 1 - 2 1 - 2 - 1 - 2 - 1 - 1 - 2 - 1 - 2 - 1 - 1 - 1 - 2 - 1	Ja 7, 1 al Statis 7, 1 2-2 0-0 1-4 5-5 1-5 5-5 1-5 0-0 0-0 1-2 0-0 0-0 1-2 0-0 0-0 1-2 0-0 0-0 1-2 0-0 0-0 1-4 1-5 5 5 5 5 5 5 5 5 5 5 5 5 5 5 5 5 5 5	$\label{eq:product} \begin{array}{c} \text{Bornet} \\ \text{H16} \\ \text{D1000} \\ \text{D10000} \\ \text{D1000000} \\ \text{D100000} \\ \text{D1000000} \\ \text{D1000000} \\ \text{D1000000} \\ \text{D1000000} \\ \text{D10000000} \\ \text{D1000000000 \\ \text{D10000000} \\ D100000000000 \\ \text{D10000000000 \\ \text{D10000000000000 \\ \text{D10000000000000000 \\ \text{D10000000000000000000000000 \\ \text{D1000000000000000000000000000000000000$									
Let R. S. SU 264 30.24, VLU0 3, Largent Ind 3 SEU None, VLU0 3, Largent Ind 3 SEU None, VLU0 9, VLUC Valparaiso UIC Valparaiso UIC 72 - 510 (c.1) Mark J. S. S. J. S. J. S. J. S. J. S. J. S. J. Valparaiso UIC 72 - 510 (c.1) Mark J. S. J	145 2m 45 2m 45 2m 45 2m 45 2m 5 2m 5 2m 6 2m 6 2m 6 2m 7 6 6 2m 7 7 8 2m 7 7 7 7 7 7 7 7 7 7 7 7 7 7 7 7	Att + 05:02. G sd in the state of the sta	ay, o 8 s - Fin) 3 -Ptr FG-FGA 0 -0 0 -2-5 0 -0 0 -2-5 0 -0 0 -2-4 2 -3 2 -3 2 -3 2 -3 1 -3	Ja 7 , 1 al Statis 7 , 1 2 .2 0.0 1.4 5.5 1.5 1.5 1.5 0.0 0.1 0.0 10.19 0.6 6 6 6 7 / 8 6 6 7 / 8 6 6 7 / 8 7 1 4 5 - 5 1 1 4 5 - 5 1 1 4 5 - 5 1 1 1 2 2 2 0 0 0 1 1 1 2 2 2 0 0 0 1 1 1 1 2 2 2 0 0 0 1 1 1 1 1 1 2 1 1 1 1 1 1 1 1 1 1	$\begin{array}{c} Methandown of the formet is an experience of the form$									
Lief RG - SEU 2nd 40:34, VAURO 2 Largent insd - SEU None, VAURO 2 UIC vs Valparaiso 01/02/14 / 7:05 p.m. at Valpara UIC 72 - 5:10 (c-1) *** Player 11 BIRT. Pat 13 HUMES, Hayden 15 HARKS, Jordan 16 BROWN, Marc 16 BROWN, Marc 16 BROWN, Marc 16 BROWN, Marc 16 BROWN, Marc 17 Set 14 Hart 15:29 19 FELS, Alman 17 Gals 17 Set 14 Hart 15:29 St.71 39 FELS, Alman 17 Gals 17 Set 14 Hart 15:29 St.71 39 COLEMAN, Jordan 19 FOR St. Hart 15:29 St.71 30 COLEMAN, Jordan 19 FOR St. Hart 15:20 St.71 30 COLEMAN, Jordan 20 COLEMAN, Jordan 20 CAPCBIANCO, Bobby 10 COLEMAN, Jordan	145 2m 45 2m 45 2m 45 2m 45 2m 5 2m 5 2m 6 2m 6 2m 6 2m 7 6 6 2m 7 7 8 2m 7 7 7 7 7 7 7 7 7 7 7 7 7 7 7 7	Att 4:05:02. G Sd IDD mme Total FG-FGA 1.2 0.0 1.2 0.4 1.2 0.0 0.4 0.4 0.4 0.4 0.4 0.5 0.4 0.4 0.4 0.5 0.4 0.4 0.4 0.4 0.5 0.4 0.4 0.4 0.4 0.4 0.4 0.4 0.4	ay, 3 -Pir 6 - 6 - 0 - 0 2 - 5 0 - 0 0 - 0 1 - 1 2 - 2 - 5 1 - 2 1 - 2 2 - 5 0 - 0 1 - 2 2 - 5 0 - 0 1 - 2 2 - 5 1 - 2 1 - 2 2 - 5 1 - 2 - 1 - 2 - 1 - 2 1 - 2 - 1 - 2 - 1 - 1 - 2 - 1 - 2 - 1 - 1 - 1 - 2 - 1	Ja 7, 1 al Statis 7, 1 2-2 0-0 1-4 5-5 1-5 5-5 1-5 0-0 0-0 1-2 0-0 0-0 1-2 0-0 0-0 1-2 0-0 0-0 1-2 0-0 0-0 1-4 1-5 5 5 5 5 5 5 5 5 5 5 5 5 5 5 5 5 5 5	$\begin{array}{c} \text{Beconds} \\ \hline \textbf{CPT Def Tel PF TP A TO BK SK Mn} \\ \hline \textbf{CPT Def Tel PF TP A TO BK SK Mn} \\ \hline \textbf{OT Def Tel PF TP A TO BK SK Mn} \\ \hline \textbf{OT Def Tel FF TP A TO BK SK Mn} \\ \hline \textbf{OT Def Tel FF TP A TO BK SK Mn} \\ \hline \textbf{OT Def Tel FF TP A TO BK SK Mn} \\ \hline \textbf{OT Def Tel FF TP A TO BK SK Mn} \\ \hline \textbf{OT Def Tel FF TP A TO BK SK Mn} \\ \hline \textbf{OT Def Tel FF TR A TO BK SK Mn} \\ \hline \textbf{OT Def Tel FF TR A TO BK SK Mn} \\ \hline \textbf{OT Def Tel FF TR A TO BK SK Mn} \\ \hline \textbf{OT Def Tel FF TR A TO BK SK Mn} \\ \hline \textbf{OT Def Tel FF TR A TO BK SK Mn} \\ \hline \textbf{OT Def Tel FF TR A TO BK SK Mn} \\ \hline \textbf{OT Def Tel FF TR A TO BK SK Mn} \\ \hline \textbf{OT Def Tel FF TP A TO BK SK Mn} \\ \hline \textbf{OT DEF TE B FF TR A TO BK SK Mn} \\ \hline \textbf{OT DET Tel FF TR A TO BK SK Mn} \\ \hline \textbf{OT DET Tel FF TP A TO BK SK Mn} \\ \hline \textbf{OT DET Tel FF TP A TO BK SK Mn} \\ \hline \textbf{OT DET Tel FF TP A TO BK SK Mn} \\ \hline \textbf{OT DET Tel FF TP A TO BK SK Mn} \\ \hline \textbf{OT DET TE FF TR A TO BK SK Mn} \\ \hline \textbf{OT DET TE FF TR A TO BK SK Mn} \\ \hline \textbf{OT DET TE FF TR A TO BK SK Mn} \\ \hline \textbf{OT DET TE FF TR A TO BK SK Mn} \\ \hline \textbf{OT DET TE FF TR A TO BK SK Mn} \\ \hline \textbf{OT DET TE FF TR A TO BK SK Mn} \\ \hline \textbf{OT DET TE FF TR A TO BK SK Mn} \\ \hline \textbf{OT DET TE FF TR A TO BK SK Mn} \\ \hline \textbf{OT DET TE FF TR A TO BK SK Mn} \\ \hline \textbf{OT DET TE FF TR A TO BK SK Mn} \\ \hline OT DET TE FF TR A TO BK SK Mn MN A TO A T$									
Lief RG - 58U 2nd 40:34, VAURO 2 Largent insd - 58U None, VAURO 2 UIC vs Valparaiso 01/02/14 / 7:05 p.m. at Valpara UIC 72 - 5-10 (c-1) # Player 11 BIRT Pat 13 HUMES, Hayden 15 HARKS, Jordan 16 HARKS, Jordan 16 HARKS, Jordan 16 HARKS, Jordan 16 HARKS, Jordan 16 HARKS, Jordan 17 HARKS, Jordan 10 BROWN, Marc 14 BIRT, Pat 18 HARKS, Jordan 19 HARKS, Jordan 10 BROWN, Marc 10 BROWN, Marc 10 BROWN, José 19 FELS, Alman 10 BROWN, Jake 4 SIMONTON, Will 10 Tatals 17 Statist 57 77.41 Valparaiso 87 - 9-7 (1-0) 11 FERS, Adde 14 FERNAND, Jake 14 FERNAND, JA	145 2m 145 2m	24. 3. 3. 1. 1. 1. 1. 1. 1. 1. 1. 1. 1	ay, ay, ay, ay, ay, ay, ay, by ay, by by cy, cy, cy, cy, cy, cy, cy, cy, cy, cy, cy, cy, cy, cy, cy, cy, cy, cy, cy, cy, cy, cy, cy, cy, cy, cy, cy, cy, cy, cy, cy, cy, cy, cy, cy, cy, cy, cy, cy, cy, cy, cy, cy, cy, cy, cy, cy, cy, cy, cy, cy, cy, cy, cy, cy, cy, cy, cy, cy, cy, cy, cy, cy, cy, cy, cy, cy, cy, cy, cy, cy, cy, cy, cy, cy, cy, cy, cy, cy, cy, cy, cy, cy, cy, cy, cy, cy, cy, cy, cy, cy, cy, cy, cy, cy, cy, cy, cy, cy, cy, cy, cy, cy, cy, cy, cy, cy, cy, cy, cy, cy, cy, cy, cy, cy, cy, cy, cy, cy, cy, cy, cy, cy, cy, cy, cy, cy, cy, cy, cy, cy, cy, cy, cy, cy, cy, cy, cy, cy, cy, cy, cy, cy, cy, cy, cy, cy, cy, cy, cy, cy, cy, cy, cy, cy, cy, cy, cy, cy, cy, cy, cy, cy, cy, cy, cy, cy, cy, cy, cy, cy, cy, cy, cy, cy, cy, cy, cy, cy, cy, cy, cy, cy, cy, cy, cy, cy, cy, cy, cy, cy, cy, cy, cy, cy, cy, cy, cy, cy, cy, cy, cy, cy, cy, cy, cy, cy, cy, cy, cy, cy, cy, cy, cy, cy, cy, cy, cy, cy, cy, cy, cy, cy, cy, cy, cy, cy, cy, cy, cy, cy, cy, cy, cy, cy, cy, cy, cy, cy, cy, cy, cy, cy, cy, cy, cy, cy, cy, cy, cy, cy, cy, cy, cy, cy, cy, cy, cy, cy, cy, cy, cy, cy, cy, cy, cy, cy, cy, cy, cy, cy, cy, cy, cy, cy, cy, cy, cy, cy, cy, cy, cy,	Ja 7, 1 al Statis FT-FTA 2-2 0-0 1-4 1-5 0-0 0-1 10-19 0% Ga 3% Ga 3% Ga 3% Ga 3% Ga 3% Ga 10-19 0% 10-19 0% 10-19 0% 10-19 0% 10-19 10-19 0% 10-19 10 10-19 10 10-19 10 10-19 10 10 10 10 10 10 10 10 10 10 10 10 10	$\begin{array}{c} \text{Becomes}\\ \hline \textbf{H16}\\ \textbf{h16}\\ \textbf{h26}\\ \textbf$									
Late RG - SEU 2004 00-24, VALUO 3 Latepet Inad - SEU None, VALUO 3 Cofficial Basketball Box Score UIC vs Valparaiso 0102/14 7.05 p.m. at Valpare UIC 72 - 510 (c-1) # Player 11 BHRT, Pat 13 HUMES, Hayden 15 HUMES, Hayden 15 HUMES, Hayden 16 BROWN, Marc 26 BROWN, Marc 26 BROWN, Marc 26 BROWN, Marc 27 Status, Hawkaso 27 Status, Hawkaso 28 WCER, Cabo 29 Status, Hawkaso 20 WCER, Cabo 20 Status, Hawkaso 20 WCER, Cabo 20 Status, Hawkaso 20 WCER, Cabo 20 Status, Hawkaso 20 WCER, Cabo 20 Status, Server, Ser	145 2m 145 2m	Att 1	ay, o 8 s - Fin) 3-Ptr FG-FGA 0-0 0-0 0-0 0-0 0-0 0-0 0-0 0-	Ja 7 , 1 al Static 2-2 0-0 1-4 5-5 1-5 1-5 0-0 0-1 0-1 0-1 0-1 0-1 0-1 0-1 0-1 0-1	$\begin{array}{c} \text{Becounds} \\ \hline \\ $									

25	PETERS, Alec	f	3-6	2-5	1-2	0	4	4	0	9	0	3	0	1	29
14	FERNANDEZ, Vashil	С	2-3	0-0	0-7	1	2	3	2	4	0	0	2	1	16
04	DORITY, LaVonte	g	3-10	2-4	6-7	0	3	3	2	14	6	2	0	0	36
15	WILLIAMS, Lexus	g	4-7	2-3	1-2	0	1	1	3	11	3	0	0	1	22
00	CARTER, Keith		7-8	2-3	3-7	1	1	2	2	19	0	0	0	2	24
05	CAPOBIANCO, Bobby		1-2	0-0	5-6	1	4	5	2	7	0	1	1	0	17
10	GUEYE, Moussa		1-1	0-0	0-0	1	2	3	1	2	0	3	0	0	7
22	DAVIDSON, Nick		0-0	0-0	0-0	0	0	0	0	0	0	0	0	0	1
23	ADEKOYA, Jubril		2-3	1-1	3-6	1	3	4	4	8	2	2	1	1	22
_	Team					1	0	1							
	Totals		27-47	10-18	23-41	8	24	32	18	87	14	11	5	6	200
	Costs Link Link <thlink< th=""> Link Link <th< td=""><td>ebounds</td></th<></thlink<>														ebounds
Tec	Officials: Tom O'Nell, Kevin Mathis, Chris Beaver Technical fouls: UIC-WIEGAND, Jake. Valparaiso-None. Allendance: 275														

Score by periods	1st	2nd	Total		In	Off	2nd	Fast	
UIC	40	32	72	Points UIC	Paint	T/O 12	Chance	Break	Bench
Valparaiso	32	55	87	VALPO	32 34	23	10 7	17	15 36
Last FG - UIC 2nd-00:20, VALPO 2nd- Largest lead - UIC by 8 1st-00:04, VAL		7 2nd-0	0:43.				- 5 times. ged - 10 tim	ies.	



Contact: AARON LEAVITT Aaron.Leavitt@valpo.edu

Office: 219.464.6953 Cell: 219.476.6680 www.valpoathletics.com Valpo Sports Media Relations Athletics-Recreation Center 1009 Union Street Valparaiso IN 46383

Game #17 Saturday, Jan. 4, 2014 Oakland 75, Valpo 70

Official Basketball Box Score – Game Totals – Fin al Statistics Valparaiso vs Oakland 01/04/14 6:00 p.m. at Rochester, Mich. (Ath. Center O'rena)

raiso 70 • 9-8 1-1 HI
 Total
 3-Prir
 Rebounds

 FG-FG-B(FS-FGA
 FT-FTA
 OP
 Pr
 P
 A
 TO
 BK
 SE
 Mn

 0-0
 0-0
 0-2
 1
 4
 1
 0
 0
 1
 3
 0
 1
 1
 2
 3
 12
 0
 2
 1
 0
 2
 3
 12
 0
 2
 1
 0
 0
 2
 9
 3
 1
 0
 0
 1
 0
 0
 1
 0
 0
 1
 0
 0
 1
 0
 0
 1
 0
 0
 1
 0
 0
 1
 0
 0
 1
 0
 0
 0
 2
 1
 0
 0
 0
 0
 0
 0
 0
 0
 0
 0
 0
 0
 0
 0
 0
 0
 0
 0
 0
 0
 0
 0
 0
 0
 0
 0
 0
 0
 <td Higher Player FERNANDEZ, Vashil PETERS, Alec
 Off Def
 Tot I
 I

 1
 4
 5

 1
 1
 2

 1
 1
 2

 0
 1
 1

 0
 1
 1

 0
 5
 5

 0
 2
 2

 3
 8
 11

 0
 0
 0

 0
 3
 3

 A
 TO
 Bik
 Still

 0
 1
 3
 0

 0
 2
 1
 0

 3
 1
 0
 0

 5
 1
 0
 0

 5
 1
 0
 0

 1
 2
 0
 1

 1
 0
 0
 0

 0
 2
 2
 0

 1
 1
 0
 4

 PP
 IP

 1
 0

 3
 12

 4
 12

 4
 20

 3
 11

 0
 10

 2
 0

 4
 3

 2
 2
 COLEMAN, Jordan DORITY, LaVonte 5-5 4-6 0-0 0-0 0-0 1-3 2-2 6-13 4-6 4-11 0-1 1-2 0-0 WILLIAMS, Lexus CARTER, Keith CAPOBIANCO, Bobby GUEYE, Moussa 0-0 0-0 20 16 ADEKOYA, Jubril Tea Tot 24-48 10-23 12-18 5 200 6 26 32 23 70 12 12 FG % 1st Half: 15-28 53.6% 3FG % 1st Half: 6-14 42.9% FT % 1st Half: 8-9 88.9%
 2nd half:
 9-20
 45.0%
 Game:
 24-48
 50.0%

 2nd half:
 4-9
 44.4%
 Game:
 10-23
 43.5%

 2nd half:
 4-9
 44.4%
 Game:
 12-18
 66.7%
 Deadbal Rebound Oakland 75 • 6-11, 1-1 HL 3.Ph
 Total
 3-Pir
 Restounds

 F67GA; F5-FGA
 F1-FTA
 Off Duf Tal
 Pi

 3.5
 0-1
 2.2
 2
 3.5
 2

 4.14
 0-0
 1.4
 5
 3.8
 4

 6-12
 5-10
 3.3
 0
 3.8
 1

 8-12
 4-4
 4.8
 1
 3.4
 1
 1

 1.4
 0-2
 4.6
 1
 3.4
 0.1
 1
 1

 1.4
 0-2
 4.6
 0.0
 0.3
 3
 2
 0.0
 0.0
 0.3
 2

 0-0
 0-0
 0.0
 0.0
 0.3
 3
 2
 0.0
 0.0
 0.0
 0.3
 2

 0-0
 0-0
 0.0
 0.0
 0.1
 1
 1
 3
 0.0
 0.3
 2
 0.0
 0.0
 0.0
 0.0
 0.0
 0.0
 0.0
 0.0
 0.0
 0.0
 0.0
 0.0
 0.0
 0.0
 0.0

 A
 TO
 Blk
 Sti

 0
 0
 1
 0

 2
 1
 0
 0

 0
 2
 0
 0

 3
 0
 0
 2

 5
 0
 0
 0

 4
 1
 0
 2

 2
 1
 0
 0

 0
 1
 0
 0
 Player McCUNE, Tommie PETROS, Corey BADER, Travis MONDY, Duke FELDER, Kahlil WILLIAMS, Dante
 Sti
 Min

 0
 15

 0
 38

 0
 40

 2
 37

 0
 23

 2
 27

 0
 17

 0
 3

 PF
 TP

 2
 8

 4
 9

 1
 20

 4
 24

 1
 5

 1
 6

 2
 3

 2
 0
 群 23 42 WILLIAMS, Dante BAENZIGER, Mitch 15 NEELY II, Lloyd 24-54 10-21 17-27 29 17 4 200 9 20 FG % 1st Half: 13-26 50.0% 2nd half: 11-28 39.3% 3FG % 1st Half: 4-8 50.0% 2nd half: 6-13 46.2% FT % 1st Half: 3-4 75.0% 2nd half: 14-23 60.9% Game: 24-54 44.4% Game: 10-21 47.6% Game: 17-27 63.0% Deadball Rebounds Officials: Glenn Mayborg, Todd Williams, Nathan Bernis Technical fouls: Valparaiso-None. Oakland-None. Attendance: 2709
 1st
 2nd
 Total

 44
 26
 70

 33
 42
 75
 Score by periods Off T/O 7 8 2nd Fast Chance Break 10 2 9 0 Paint 20 14 Bend 15 Points VALPO Valparais Last FG - VALPO 2nd-01:11, OAK 2nd-00:50. Laroest lead - VALPO by 15 2nd-12:44, OAK by 5 2nd-00:28 Score tied - 6 times. Lead changed - 4 times Game #20 Saturday, Jan. 18, 2014 Valpo 75, Milwaukee 62 Official Basketball Box Score - Game Totals - Fin al Statistics Milwaukee vs Valparaiso 01/18/14 1:00 p.m. at Valparaiso, Ind. (ARC) Milwaukee 62 • 13-7 (3-3) 3-Pt Total
 A
 TO
 Bik
 Stil

 3
 2
 0
 1

 2
 0
 0
 0

 1
 0
 0
 1

 1
 1
 0
 2

 5
 3
 0
 2

 0
 1
 0
 0

 0
 0
 0
 1

 2
 0
 1
 0

 0
 0
 0
 1

 2
 0
 0
 0

 0
 0
 0
 0
 W Player B KELM, Kyle TIBY, Matt ARIANS, Austin
 PF
 TP

 2
 9

 4
 22

 3
 8

 3
 13

 3
 7

 1
 1

 2
 2

 0
 0

 0
 0
 Min 27 32 38 35 38 12 11 AARON Jordan MCWHORTER Steve MOORE, Mak WICHMANN, Cody 23 PANOSKE, J.J. 5 2 LYLE, JeVon 6 30 18 Team Totals 20-62 6-31 16-23 7 200 9 21
 FG % 1st Half:
 11-31
 35.5%
 2nd half:
 9-31
 29.0%
 Game:
 20-62
 32.3%

 3FG % 1st Half:
 4-15
 26.7%
 2nd half:
 2-16
 12.5%
 Game:
 6-31
 19.4%

 FT % 1st Half:
 4-5
 80.0%
 2nd half:
 12-18
 66.7%
 Game:
 16-23
 69.6%
 Deadball Rebounds Valparaiso 75 • 11-9 (3-2) 3.Ph FG-FGA FG-FGA FT-FTA Off Def Tot PF TP A TO Bik Stil Min f 0.2 0.1 0.0 0 5 5 4 0 2 3 0 0 20 ADEKOYA, Jubril

2.5	ADEROTA, JUDII		0-2	0-1	0-0		9	- 1	-	~ ~	~	9	0	4	20
25	PETERS, Alec	f	2-7	0-1	0-0	2	4	6	2	4	1	2	0	0	26
14	FERNANDEZ, Vashil	С	2-4	0-0	3-4	1	5	6	4	7	1	0	2	0	22
04	DORITY, LaVonte	g	9-16	5-10	4-4	1	4	5	2	27	0	0	0	2	35
15	WILLIAMS, Lexus	g	2-7	1-3	7-8	0	4	4	1	12	2	2	0	1	21
00	CARTER, Keith		3-3	2-2	2-2	0	3	3	5	10	5	1	1	0	18
02	COLEMAN, Jordan		3-4	0-1	2-3	0	1	1	1	8	0	1	0	0	20
05	CAPOBIANCO, Bobby		0-4	0-4	3-4	1	3	4	1	3	1	1	0	1	21
10	GUEYE, Moussa		2-6	0-0	0-0	5	7	12	3	4	0	4	2	0	17
	Team					0	1	1				1			
	Totals		23-53	8-22	21-25	10	37	47	23	75	12	15	5	4	200
3	FG % 1st Half: 16-28 57.19 FG % 1st Half: 5-13 38.59 FT % 1st Half: 3-4 75.09 ials: Steven Skiles, Larry Martin	6 2r 6 2r	id half: 3 id half: 18	-25 28.1 1-9 33.3 1-21 85.3	3% Ga		23-53 8-22 21-25	3	3.4% 5.4% 1.0%						Deadball tebounds 3,1
Tech	iais: Steven Skies, Lany Marin inical fouls: Milwaukee-None. V idance: 3281														
Sco	re by periods	1st		otal					In	0		2nd	Fast		
Milw	aukee	30		62			Points		Paint 24	T/0 16		2hance 5	Brea 8	¢ I	Bench
Valp	araiso	40	35 7	75			VALP		26	6		2	4		25

Score tied - 1 time. Lead changed - 1 time

Last FG - UWM 2nd-03:13, VALPO 2nd-02:37. Largest lead - UWM by 9 1st-13:02, VALPO by 15 2nd-01:39.

Game #18 Friday, Jan. 10, 2014 Wright State 62, Valpo 45

Official Basketball Box Score -- Game Totals -- Fin al Statistics Wright State vs Valparaiso 01/10/14 8:00 p.m. at Valparaiso, Ind. (ARC)

Wr	ight State 62 • 10-8 (2-1)														
			Total	3-Ptr		Re	boun	ds							
88	Player		FG-FGA	FG-FGA	FT-FTA	Off	Def	Tot	PF	TP	Α	TO	Blk	Stl	Min
00	DAVIS, Steven	f	0-0	0-0	1-2	0	2	2	3	1	1	2	1	1	6
22	DARLING, Cole	f	4-14	1-2	0-0	3	2	5	5	9	0	0	1	2	22
23	PACHER, AJ	f	4-12	1-4	0-0	3	6	9	3	9	0	0	0	0	31
03	ARCENEAUX, Reggie DIXON, Miles		3-7	2-4	2-2	1	7	8	3	10	6	1	0	2	38
05	DIXON, Miles		4-12	0-2	4-4	0	2	2	2	12	1	0	1	0	35
04	YOUNG, Jerran		1-2	0-0	7-8	0	2	2	2	9	1	0	1	2	22
10	HOWELL, Mark		0-0	0-0	0-0	0	0	0	0	0	1	0	0	1	4
20	HOPKINS, Chrishawn		2-4	1-1	2-3	1	1	2	1	7	1	1	0	0	34
44	SLEDGE, Tavares		1-2	1-1	2-2	0	2	2	2	5	0	0	0	0	8
	Team					2	1	3							
	Totals		19-53	6-14	18-21	10	25	35	21	62	11	4	4	8	200
	FG % 1st Half: 13-27 48.1% FG % 1st Half: 3-5 60.0% FT % 1st Half: 8-9 88.9%	2	nd half: 3	-26 23. I-9 33. I-12 83.	3% Gar	ne:	19-53 6-14 18-21	4	5.8% 2.9% 5.7%						Deadball lebounds 2

Valnaraiso 45 • 9-9 (1-2)

			Total	3-Ptr		Re	boun	ds							
aa	Player		FG-FGA	FG-FGA	FT-FTA	Off	Def	Tot	PF	TP	Α	то	Blk	Stl	Min
25	PETERS, Alec	f	4-14	1-5	0-0	2	4	6	2	9	1	2	1	0	28
14	FERNANDEZ, Vashil	С	3-6	0-0	0-4	2	5	7	5	6	0	1	5	0	20
02	COLEMAN, Jordan	g	3-5	1-2	3-3	1	3	4	1	10	2	1	0	0	27
04	DORITY, LaVonte	g	1-4	0-0	4-4	1	0	1	0	6	2	2	0	0	32
15	WILLIAMS, Lexus	ġ	1-6	0-2	0-0	0	0	0	1	2	2	2	0	3	29
00	CARTER, Keith		1-4	1-2	2-3	0	1	1	2	5	2	1	0	1	23
05	CAPOBIANCO, Bobby		0-1	0-0	0-0	0	1	1	1	0	0	0	0	0	3
10	GUEYE, Moussa		2-4	0-0	3-4	0	7	7	5	7	0	3	1	0	16
11	YEO, Clay		0-2	0-0	0-0	0	0	0	2	0	0	1	0	0	2
23	ADEKOYA, Jubril		0-1	0-0	0-0	1	4	5	2	0	1	1	0	0	20
	Team					3	0	3							
	Totals		15-47	3-11	12-18	10	25	35	21	45	10	14	7	4	200
	FG % 1st Half: 7-21 33.3%	21	nd half: 8	-26 30.	3% Gai	me:	15-47	3	1.9%						Deadball
3	FG % 1st Half: 1-2 50.0%			-9 22.			3-11		7.3%					F	lebounds
	ET % 1ct Holf: 7.7 100.0%			11 46			12 10								3

 FG % 1st Half:
 1-2
 50.0%
 2nd half:
 2-9
 22.2%
 Game:
 3-11
 27.3%

 FT % 1st Half:
 7-7
 100.0%
 2nd half:
 5-11
 45.5%
 Game:
 12-18
 66.7%

Officials: Patrick Adams, Peter Juzenas, Jeffrey Smith Technical fouls: Wright State-None. Valparaiso-None. Attendance: 4117



Paint 22 22 Points WSU VALPO

Off 2nd T/O Chance 10 0 5 6 Fast Break Bench 8 21 4 12 Score tied - 2 times. Lead changed - 5 times **Game #21**

Thursday, Jan. 23, 2014

Valpo 74, Youngstown State 71

Official Basketball Box Score – Game Totals – Fin al Stati Valparaiso vs Youngstown State 01/23/14 7:05 p.m. at Youngstown, Ohio (Beeghly Cen ter)

			Total	3-Ptr			boun	ds .							
w	Player		FG-FGA	FG-FGA	FT-FTA	Off	Def	Tot	PF	TP	A	TO	Blk	Sti	Min
23	ADEKOYA, Jubril	f	4-7	0-0	5-7	3	2	5	2	13	1	2	0	1	28
25	PETERS, Alec	f	4-10	1-7	0-0	2	5	7	3	9	0	1	0	0	25
14	FERNANDEZ, Vashil	с	0-0	0-0	0-0	0	5	5	5	0	0	0	2	1	20
04	DORITY, LaVonte	g	8-12	3-4	8-8	0	2	2	4	27	0	4	0	1	34
15	WILLIAMS, Lexus	g	1-6	0-1	0-0	1	0	1	4	2	2	3	0	1	18
00	CARTER, Keith		3-6	0-1	2-3	1	0	1	3	8	1	1	0	1	18
02	COLEMAN, Jordan		0-3	0-0	2-2	1	2	3	0	2	0	1	0	0	20
16	CAPOBIANCO, Bobby		1-1	0-0	0-0	1	3	4	1	2	1	1	0	0	12
10	GUEYE, Moussa		3-6	0-0	5-5	3	3	6	2	11	1	1	0	1	20
11	YEO, Clay		0-1	0-0	0-0	0	1	1	1	0	1	0	0	0	5
	Team					0	0	0							
	Totals		24-52	4-13	22-25	12	23	35	25	74	7	14	2	6	200
3	FG % 1st Half: 9-26 34.6% FG % 1st Half: 1-4 25.0% FT % 1st Half: 8-9 88.9%	2r	id half: 3	-26 57.3 -9 33.3 -16 87.5	3% Gar	ne:	24-52 4-13 22-25	3	6.2% 0.8% 8.0%						Deadba teboun: 1,1
You	ungstown State 71 • 12-9,	「% 1st Half: 8-9 88.9% 2nd half: 14-16 Igstown State 71 • 12-9, 3-3 HL													
		3-Ptr			boun	ds .									
88	Player	Total er FG-FG				Off	Def	Tot	PF	TP	A	то	Blk	Sti	Min
06	BELIN, Kamren	f	1-6	1-4	4-4	0	2	2	5	7	3	0	0	1	34
33	WEBER, Ryan	f	2-6	2-5	8-9	1	1	2	2	14	2	3	0	1	36

33	WEBER, Ryan	f	2-6	2-5	8-9	1	1	2	2	14	2	3	0	1	36
20	HAIN, Bobby	С	7-11	0-2	2-2	2	6	8	2	16	0	3	1	0	23
13	PERRY, Kendrick	g	6-13	1-3	2-8	1	3	4	4	15	3	1	0	2	39
11	COLE, DJ	g	3-8	1-2	5-5	0	1	1	4	12	3	2	0	1	37
12	STEWARD, Kyle		0-0	0-0	0-0	0	0	0	0	0	0	0	0	0	0+
14	AMIKER, Shawn		0-0	0-0	0-0	0	0	0	0	0	0	0	0	0	9
10	KEENE, Marcus		1-2	1-2	4-4	0	0	0	1	7	2	0	0	1	5
14	CHOJNACKI, Josh		0-0	0-0	0-0	0	1	1	2	0	0	0	0	0	17
34	PODOLSKY, Mike		0-0	0-0	0-0	0	0	0	0	0	0	0	0	0	0+
	Team					0	2	2							
	Totals		20-46	6-18	25-32	4	16	20	20	71	13	9	1	6	200
3	FG % 1st Half: 11-23 47.8% FG % 1st Half: 4-8 50.0% FT % 1st Half: 10-13 76.9%	21		-23 39. -10 20.0 i-19 78.9	0% Gar		10-46 6-18 15-32	33	3.5% 3.3% 3.1%						Deadball lebounds 5,2
Tech	ials: Jamie Luckie, Terry Wymer, nical fouls: Valparaiso-None. You idance: 1938			PERRY, Ke	endrick.										

In Off 2nd Fast Points Paint T/O Chance Break VALPO 36 9 14 11 VSU 20 22 2 4

Score tied - 12 times.

Bench 23 7

1st 2nd Total 27 47 74 36 35 71

Valparaiso

Last FG - VALPO 2nd-01:37, YSU 2nd-00:03. Largest lead - VALPO by 5 2nd-13:08, YSU by 11 1st-01:04.

Game #19 Wednesday, Jan. 15, 2014 Valpo 78, Detroit 70

Official Basketball Box Score -- Game Totals -- Fin al Statistics Valparaiso vs Detroit 01/15/14 7:00 pm at Detroit, Mich. (Calihan Hall) Valparaiso 78 • 10-9 (2-2 HL) 3-Pt Total # Player 4 FERNANDEZ, Vas TP A TO BIK
 Stl
 Min

 0
 25

 1
 34

 0
 25

 0
 31

 1
 30

 0
 8

 1
 21

 0
 15

 1
 11

 On
 Definition
 PF

 1
 4
 5
 5

 2
 7
 9
 3

 0
 1
 1
 1

 0
 1
 1
 3

 1
 3
 4
 1

 0
 3
 3
 2

 1
 2
 3
 1

 2
 4
 6
 2

 1
 1
 2
 2
 14 FERNANDEZ, Vash 23 ADEKOYA, Jubril 25 PETERS, Alec 04 DORITY, LaVonte 15 WILLIAMS, Lexus 00 CARTER, Keith 1 1 2 1 3 2 0 4 4 4 0 4 0 0 0 0 0 2 0 1 0 11 20 22 0 10 2 5 CAPOBIANCO, Bobby GUEYE, Moussa YEO, Clay Team 2 36 19 19-39 4-14 36-44 4 200 28 78 10 19 2nd half: 11-19 57.9% Game: 19-39 48.7% 2nd half: 3-7 42.9% Game: 4-14 28.6% 2nd half: 23-31 74.2% Game: 36-44 81.8% FG % 1st Half: 8-20 40.0% 3FG % 1st Half: 1-7 14.3% FT % 1st Half: 13-13 100.0% Deadball Rebounds 4,1 Detroit 70 • 8-11 (1-3 HL) # Playe FG-FGA FG-FGA FT-FTA Off Def Tot PF
 Off Def Tot
 PF
 TP

 1
 3
 4
 2
 35

 0
 2
 2
 4
 10

 4
 1
 5
 5
 0

 1
 1
 2
 3
 2

 0
 2
 2
 2
 0

 1
 5
 5
 1
 5
 5

 1
 0
 1
 2
 2
 2

 2
 0
 2
 3
 14

 1
 0
 1
 2
 2
 1

 1
 1
 2
 1
 1
 2
 2
 102 HOWARD JR., Juwar 33 BRUINSMA, Evan 3-6 0-2 0-0 0-1 6-9 6-6 0-0 0-0 13-23 2-6 0-1 1-6 0-4 1-10 1-1 5-11 1-1 NJOKU, Ugochukwu WILLIAMS, Jarod WILLIAMS, Jarod BRUNDIDGE, Carlton WILSON, Anton ONWENU, Patrick GRANT, Matthew LIPPERT, Jermaine 0-2 0-8 0-0 4-9 0-0 0-0 3-5 0-0 0-0 0-0 Team 7-28 15-20 12 15 27 28 24-63 1 200 FG % 1st Half: 11-31 35.5% 2nd half: 13-32 40.6% Game: 3FG % 1st Half: 5-16 31.3% 2nd half: 2-12 16.7% Game: FT % 1st Half: 4-5 80.0% 2nd half: 11-15 73.3% Game: 24-63 38.1% 7-28 25.0% Deadball Rebounds Officials: Jeff Spedoske, Gerald Morrow, Bryan Anslinger Technical fouls: Valparaiso-None. Detroit-None. Attendance: 1602 Score by 1st 2nd Total In Off 2nd Fast Points Paint T/O Chance Break Bench VALPO 30 13 8 13 17 DETROIT 24 23 6 13 23 30 48 78 31 39 70 Valparai Detroit Last FG - VALPO 2nd-00:37, DETROIT 2nd-00:19. Largest lead - VALPO by 12 2nd-05:35, DETROIT by 7 1st-06:13. Score tied - 8 times. Lead changed - 5 time Game #22 Saturday, Jan. 25, 2014 **Cleveland State 69, Valpo 50** Official Basketball Box Score - Game Totals - Fin al Statisti Valparaiso vs Cleveland State 1/25/14 2:00 p.m. at Cleveland, Ohio - Wolstein Cen ter Valparaiso 50 • 12-10 4-3 HI Total 3-Pt Player
 FERNANDEZ, Vashil
 ADEKOYA, Jubril
 ADEKOYA, Jubril
 PETERS, Alec
 DORITY, LaVonte
 WILLIAMS, Lexus
 OCARTER. Keith
 COLEMAN, Jordan
 GAPOBIANCO, Bobb
 UGUEYE. Moussa Min 29 26 26 22 20 17 15 9 7 16 4 9
 A
 IO
 Blk

 0
 3
 2

 2
 3
 1

 1
 1
 0

 1
 1
 1

 3
 1
 0

 2
 1
 1

 3
 1
 0

 0
 0
 0

 0
 0
 0

 0
 4
 1

 1
 0
 0

 0
 0
 0

 0
 0
 0

 0
 2
 0
 0 2 1 0 1 1 1 0 0 0 0 0 0 0 0 WILLIAMS, Lexus CARTER, Keith COLEMAN, Jordan CAPOBIANCO, Bol GUEYE, Moussa

YEO, Clay DAVIDSON, Nick CHADWICK, David 22 32 Team Totals 5 200 10 16 6
 FG % 1st Half:
 5-24
 20.8%
 2nd half:
 11-21
 52.4%
 Game:
 16-45
 35.6%

 3FG % 1st Half:
 3-10
 30.0%
 2nd half:
 5-11
 45.5%
 Game:
 8-21
 38.1%

 FT % 1st Half:
 7-11
 63.6%
 2nd half:
 3-4
 75.0%
 Game:
 10-15
 66.7%
 Deadball Rebounds 2,1 Cleveland State 69 • 13-9, 5-3 HL Total 3-Pt Player
 GRADY, Anton
 GRADY, Anton
 MASON, Martin
 CORBES, Bryn
 LEVE, Charlie
 LONG, Devon
 DAUDA, Ismaila
 VEIRA, Raphael
 FLANKIGAN. Der A TO BI Min 31 33 29 38 31 5 4 1 1 3 24
 A
 TO
 Bik

 2
 1
 0

 2
 3
 3

 0
 0
 0

 4
 2
 1

 4
 1
 0

 0
 0
 0

 0
 0
 0

 0
 0
 0

 0
 0
 0

 0
 0
 0

 0
 0
 0

 0
 0
 0

 0
 0
 0

 0
 0
 0

 0
 0
 0

 0
 0
 0

 0
 0
 0

 0
 0
 0

 0
 0
 0

 2
 1
 1 0 1 1 0 0 0 0 0 FLANNIGAN, Demonte HARRIS, Jon Team Totals 5 200
 FG % 1st Half:
 12-29
 41.4%
 2nd half:
 13-26
 50.0%
 Game:
 25-55
 45.5%

 3FG % 1st Half:
 5-10
 50.0%
 2nd half:
 2-7
 28.6%
 Game:
 7-17
 41.2%

 FT % 1st Half:
 2-3
 66.7%
 2nd half:
 10-11
 90.9%
 Game:
 12-14
 85.7%
 Deadball Rebounds Officials: Charles Russell, Greg Langsdorf, Alfred Smith Technical fouls: Valparaiso-None. Cleveland State-None Attendance: 2331 Score by pr Valparaiso Cleveland

Last FG - VALPO 2nd-01:14, CS Laroest lead - VALPO by 5 1st-1						ne tied -	1 time. red - 1 time		
Cleveland State	31	38	69	CSU	26	15	8	6	11
Valparaiso	20	30	50	Points VAI PO	Paint 12	T/O	Chance	Break	Bench 22
Score by periods	1st	2nd	Total		In	Off	2nd	Fast	



Contact: AARON LEAVITT Aaron.Leavitt@valpo.edu

Office: 219.464.6953 Cell: 219.476.6680 www.valpoathletics.com Valpo Sports Media Relations Athletics-Recreation Center 1009 Union Street Valparaiso IN 46383

Game #23 Wednesday, Jan. 29, 2014 Valpo 75, Green Bay 60

Official Basketball Box Score -- Game Totals -- Fin al Statistics Green Bay vs Valparaiso 01/29/14 7:05 p.m. at Valparaiso, Ind. (ARC) Green Bay 60 • 17-4 (7-1) Player
 FOUSE, Jordan
 FOUSE, Jordan
 MAYS, Greg
 LOVE, Carrington
 SYKES, Keifer
 GARRETT, Vince
 BOTZ, Turner
 FULTON, Lamin
 HUMPHREY, Josh
 SEINDLAY, Taxin 32 FINDLAY, Tevin 45 LOWE, Kenneth Team Totals 23-60 3-11 11-21 13 1 4 15 28 20 10 200 FG % 1st Haif: 10-29 34.5% 2nd haif: 13-31 41.9% Game: 23-60 38.3% 3FG % 1st Haif: 1-6 16.7% 2nd haif: 2-5 40.0% Game: 3-11 27.3% FT % 1st Haif: 8-11 72.7% 2nd haif: 3-10 30.0% Game: 11-21 52.4% Valparaiso 75 • 13-10 (5-3) Player
 ADEKOYA, Jubril
 PETERS, Alec
 FERNANDEZ, Vashil
 DORITY, LaVonte
 WIII LLAMS, Lexus A TO Blk Stl Min Off Def Tot 0 5 5 1 6 7 2 4 6 TP 12 8 5 26 5 7 2 6 4 0 0 0 5-6 3-7 2-3 9-12 2-5 1-3 1-4 2-3 2-2 0-0 0-0 0-1 1-G-FGA 0-1 0-0 2-3 1-1 1-2 0-0 0-1 0-0 0-0 0-0 0-0 0-0 0-1 2-2 2-2 1-4 6-6 0-0 4-4 0-2 2-5 0-1 0-0 0-0 0-0 0-0 0
4 . 0 1 4 28 25 31 24 14 17 14 15 2 2 2 3 1 0 4 0 0 0 WILLIAMS, Lexus CARTER, Keith COLEMAN, Jordan CAPOBIANCO, Bobby GUEYE, Moussa YEO, Clay DAVIDSON, Nick CHADWICK, David 2 Team Totals 27.46 4.10 17.26 9 29 75 14 19 4 200
 FG % 1st Half:
 17-24
 70.8%
 2nd half:
 10-22
 45.5%
 Game:
 27-46
 58.7%

 3FG % 1st Half:
 4-5
 80.0%
 2nd half:
 0-5
 0.0%
 Game:
 4-10
 40.0%

 FT % 1st Half:
 4-10
 40.0%
 2nd half:
 13-16
 81.3%
 Game:
 17-26
 65.4%
 Deadball Rebounds 4,1 Officials: Kevin Mathis, Glenn Mayborg, Jeb Hartness Technical fouls: Green Bay-None. Valparaiso-TEAM. Attendance: 3524 Score by periods
 1st
 2nd
 Total

 29
 31
 60

 42
 33
 75
 In Off 2nd Fast Paint T/O Chance Break Bench 28 19 12 8 20 38 12 7 2 19 Points GB VALPO Green Bay Last FG - GB 2nd-00:22, VALPO 2nd-02:22. Largest lead - GB by 2 1st-18:57, VALPO by 26 2nd-14:05 Score tied - 1 time. Lead changed - 1 time. Game #26 Sunday, Feb. 9, 2014 Valpo 63, Oakland 60 Official Basketball Box Score - Game Totals -- Fin al Statistics Oakland vs Valparaiso 02/09/14 1:35 p.m. at Valparaiso, Ind. (ARC) Oakland 60 • 9-17 (4-7) 3-Pt Total
 Image: Player

 23
 McCUNE, Tommie

 42
 PETROS, Corey

 03
 BADER, Travis

 10
 MONDY, Duke

 20
 FELDER, Kahlil
 TP A TO BK 9 39 36 33 38 29 3 13 WILLIAMS, Dante BAENZIGER, Mitch 13 BAENZIGER, Millor 15 NEELY II, Lloyd Team Totals 22-55 8-22 8-17 11 19 30 21 15 10 0 3 200
 2nd half:
 14-27
 51.9%
 Game:
 22-55

 2nd half:
 6-12
 50.0%
 Game:
 8-22

 2nd half:
 3-7
 42.9%
 Game:
 8-17
 FG % 1st Half: 8-28 28.6% 3FG % 1st Half: 2-10 20.0% FT % 1st Half: 5-10 50.0% 40.0% 36.4% 47.1% Deadball Rebounds Valparaiso 63 • 15-11 (7-4) Player 23 ADEKOYA, Jubril 25 PETERS C
 Total
 3-Pr
 Resolution

 1-1
 000
 2-44
 0
 4
 4
 5
 4
 1
 2
 0
 0
 6
 4
 4
 5
 4
 1
 2
 0
 0
 6
 4
 5
 4
 1
 2
 0
 0
 6
 4
 4
 5
 4
 1
 2
 0
 0
 0
 2
 2
 6
 0
 0
 2
 2
 0
 0
 0
 0
 2
 2
 0
 0
 0
 0
 0
 0
 0
 0
 0
 0
 0
 0
 0
 0
 0
 0
 0
 0
 0
 0
 0
 0
 0
 0
 0
 0
 0
 0
 0
 0
 0
 0
 0
 0
 0
 0
 0
 0
 0
 0
 0
 0
 0
 0
 0
 0
 0
 0
 0
 0</td 2.DI PETERS, Alec FERNANDEZ, Vashil DORITY, LaVonte WILLIAMS, Lexus CARTER, Keith COLEMAN, Jordan 05 CAPOBIANCO, Bobby GUEYE, Moussa 10 GUETE, MUUSSU 11 YEO, Clay 21-46 7-25 14-19 9 25 34 21 Team 5 200 63 14 Totals
 FG % 1st Half:
 14-23
 60.9%
 2nd half:
 7-23
 30.4%

 3FG % 1st Half:
 2-9
 22.2%
 2nd half:
 5-16
 31.3%

 FT % 1st Half:
 3-5
 60.0%
 2nd half:
 11-14
 78.6%
 Game: 21-46 45.7% Game: 7-25 28.0% Game: 14-19 73.7% cials: Paul Szelc, Jason Baker, Pic Russell hnical fouls: Oakland-None. Valparaiso-CAPOBIANCO, Bol ndance: 2448 Score by periods 1st 2nd Total In Off 2nd Fast Points Paint T/O Chance Break Bench OAK 24 16 5 4 9 VALPO 24 11 12 6 33 23 37 60 33 30 63 Last FG - OAK 2nd-00:41, VALPO 2nd-00:07. Largest lead - OAK by 2 2nd-04:00, VALPO by 14 1st-01:52 Score tied - 4 times. Lead changed - 4 times

Game #24 Saturday, Feb. 1, 2014 Valpo 70, UIC 46

Official Basketball Box Score -- Game Totals -- Fin al Statistics

Valparaiso vs UIC 2-1-14 3 p.m. CT at UIC Pavilion (Chicago, III.) Valparaiso 70 • 14-10, 6-3 3.Pt Player FERNANDEZ, Vashil FERNANDEZ, Vashi ADEKOYA, Jubril PETERS, Alec WILLIAMS, Lexus DORITY, LaVonte CARTER, Keith GUEYE, Moussa VEO, Clay COLEMAN, Jordan DAVIDSON, Nick CAPOBIANCO, Bobby Team Totals 22-48 10-23 16-22 6 34 40 23 13 10 10 4 200
 FG % 1st Half:
 11-27
 40.7%
 2nd half:
 11-21
 52.4%
 Game:
 22-48
 45.8%

 3FG % 1st Half:
 5-13
 38.5%
 2nd half:
 5-10
 50.0%
 Game:
 10-23
 43.5%

 FT % 1st Half:
 9-14
 64.3%
 2nd half:
 7-8
 87.5%
 Game:
 16-22
 72.7%
 Deadball Rebounds UIC 46 • 5-18, 0-9
 Total
 3-Ptr
 Rebounds

 FG-FGA
 FG-FGA
 FT-FTA
 Off Def Tot
 PF
 TP
 A
 TO
 Bik
 Min

 f
 0-1
 0-0
 2-2
 0
 2
 2
 1
 2
 1
 1
 0
 0
 16

 f
 2-8
 0-1
 4-4
 4
 4
 8
 4
 8
 0
 1
 0
 0
 31
 # Player 40 WIEGAND Jake

1	5	HARKS, Jordan	с	2-8	0-0	2-4	3	2	5	2	6	1	2	0	1	26
1	0	BROWN, Marc	g	2-7	1-2	3-5	2	1	3	2	8	3	1	0	0	26
4	5	BARLOW, Kelsey	g	3-12	0-5	2-6	1	3	4	4	8	5	1	0	2	37
1		WHITE, Marcus		0-0	0-0	0-0	0	0	0	0	0	0	0	0	0	2
2		SNIDER, Gabe		2-6	1-3	0-0	1	1	2	2	5	0	0	0	0	20
2	3	PARKER, Jay		0-3	0-0	0-0	0	2	2	1	0	1	1	0	0	8
3	2	LAUER, HansChristian		0-0	0-0	0-0	0	0	0	0	0	0	0	0	0	1
3	3	FELLS, Ahman		3-4	0-0	0-0	1	1	2	2	6	0	2	0	1	13
3	4	McGUIRE, Markese		1-6	1-2	0-1	1	0	1	1	3	0	0	0	1	13
4	4	SIMONTON, Will		0-1	0-0	0-0	0	1	1	2	0	0	1	1	0	7
		Team					2	6	8							
		Totals		15-56	3-13	13-22	15	23	38	21	46	11	10	1	5	200

FG % 1st Half: 8-27 29.6% 2nd half: 7-29 24.1% Game: 15-56 26.8% 3FG % 1st Half: 1-4 25.0% 2nd half: 2-9 22.2% Game: 3-13 23.1% FT % 1st Half: 6-13 46.2% 2nd half: 7-9 77.8% Game: 13-22 59.1%

Officials: William Jacobson, Bill Neketis, Jeff Spedi Technical fouls: Valparaiso-None. UIC-None. Attendance: 3197 Score by periods

Valparaiso UIC 36 34 70 23 23 46 Last FG - VALPO 2nd-01:28, UIC 2nd-07:59. Largest lead - VALPO by 24 2nd-01:28. UIC by 1 1st-10:54.

Game #27

Saturday, Feb. 15, 2014 Valpo 77, Milwaukee 62

Official Basketball Box Score – Game Totals – Fin al St Valparaiso vs Milwaukee 02/15/14 7 p.m. at Milwaukee, Wis. (U.S. Cellular A rena)

	Blaver		Total	3-Ptr FG-FGA	CT CTA		bound Def		PF	тр		то	Blk	Stl	Min
12	Player	f	FG-FGA 2-2			011		Tot	PF 5		A 0				Min 16
4	FERNANDEZ, Vashil	f		0-0	0-0		4	4	5	4		1	1	0	
13	ADEKOYA, Jubril		3-6	0-1	2-4	0		2		8	2	1	0	2	27
15	PETERS, Alec	f	3-4	0-1	2-2	1	3		4	8		2	1		28
14	DORITY, LaVonte	g	6-13 1-6	0-2	7-9	1	3	4	1	19	2	1	0	1	32
15	WILLIAMS, Lexus	g													
10	CARTER, Keith		2-5	2-5	2-2	0	1	1	0	8	2	1	0	1	16
12	COLEMAN, Jordan		5-5	1-1	3-4	3	8	11	1	14	1	1	0	0	25
16	CAPOBIANCO, Bobby		1-3	0-1	0-0	0	2	2	5	2	1	2	0	0	11
10	GUEYE, Moussa		1-3	0-0	0-0	2	3	5	5	2	0	4	4	0	12
11	YEO, Clay		1-2	1-1	0-0	0	3	3	0	3	0	0	0	0	8
_	Team					2	1	3		_		1		_	
	Totals		25-49	5-16	22-27	9	31	40	26	77	10	15	6	6	200
	FG % 1st Half: 5-12 41.7% FT % 1st Half: 5-7 71.4% waukee 62 • 16-10, 6-6 HL		id half: 17	-20 85.			22-27	8	1.3% 1.5%					8	Rebound 3
			Total	3-Ptr			bound								
¥	Player		FG-FGA	FG-FGA	FT-FTA		Def			TP		TO	Blk	Stl	Min
3	KELM, Kyle	f	8-13	0-3	8-10	1	2	3	3	24	1	2	0	1	29
1	TIBY, Matt	f	2-4	0-1	10-14	3	5	8	3	14	2	3	1	2	31
4	ARIANS, Austin	f	3-14	1-12	1-1	1	3	4	3	8	1	1	0	0	38
0	NIANG, Thierno	g	3-7	0-3	0-0	0	1	1	5	6	0	1	0	0	22
5	MCWHORTER, Steve	g	1-12	0-4	1-2	4	2	6	2	3	2	3	1	1	40
4	MOORE, Malcolm		1-5	1-2	0-2	3	1	4	2	3	0	1	1	1	11
16	WICHMANN, Cody		0-1	0-1	0-0	1	0	1	0	0	0	0	0	0	7
20	ROELKE, Mitch		1-2	1-2	0-0	1	0	1	2	3	1	0	0	0	14
13	PANOSKE, J.J.		0-1	0-0	0-0	0	2	2	0	0	0	0	0	0	2
10	LYLE, JeVon		0-0	0-0	0-0	0	0	0	1	0	0	0	0	0	1
13	GUSTAVSON, Quinton		0-1	0-1	1-2	0	1	1	2	1	0	0	0	1	5
	Team					2	0	2							
	Totals		19-60	3-29	21-31	16	17	33	23	62	7	11	3	6	200
	G % 1st Half: 7-29 24.1%	20	d half: 12	531 381	7% Ga		19-60	3	1.7%						Deadbail
	G % 1st Half: 2-15 13.3%						3-29		0.3%						Rebound
	FT % 1st Half: 10-14 71.4%	21	d half: 11	-17 64.	7% Ga	ne: :	21-31	6	7.7%						4
ech Iter ALI ALI	ials: Brad Gaston, Archibald Wha nical fouls: Valparaiso-None. Mih idance: 5815 20 #14 Vashil Fernandez fouled 20 #10 Moussa Gueye fouled ou 20 #05 Bobby Capobianco fouled M #10 Thierno Niang fouled out wi	vauke out w with out	ee-None. ith 10:54 re 9:32 rema with 9:05 re	emaining ining emaining											
Sco	re by periods	Ist	2nd T	otal					In	0	ff	2nd	Fa	ast	
		34	43	77			Points VAI P		Paint 38	TA		hanc 10			Bench
		26	36	62			VALP	U	38 24	8		10 11	4		29 7
		-					51110		**					-	
	FG - VALPO 2nd-00:43. UWM 2nd-00									ore tie					

Game #25 Friday, Feb. 7, 2014 Detroit 59, Valpo 57

Official Baskatball Box Score -- Game Totals -- Fin al Statistics Detroit vs Valparaiso 02/07/14 8:00 p.m. at Valparaiso, Ind. (ARC)

Detroit 59 • 11-14 (4-6)

						-									
			Total	3-Ptr			bound								
群	Player				FT-FTA		Def			TP			Blk	Stl	Min
02	HOWARD JR., Juwan	f	8-20	3-6	0-0	1	2	3	3	19	2	2	0	0	36
33	BRUINSMA, Evan	f	4-8	4-6	0-0	2	8	10	3	12	2	9	1	0	37
15	NJOKU, Ugochukwu	С	0-1	0-0	0-0	0	0	0	2	0	1	0	1	0	18
05	GRANT, Matthew	g	1-4	1-3	2-4	0	2	2	2	5	0	2	0	1	23
11	WILLIAMS, Jarod	g	2-6	0-1	1-2	1	4	5	1	5	2	1	0	0	23
01	WILSON, Anton		1-3	1-2	0-0	0	2	2	1	3	1	2	0	0	21
04	ONWENU, Patrick		0-4	0-1	7-10	4	3	7	3	7	1	2	4	0	19
21	LIPPERT, Jermaine		0-0	0-0	0-0	0	1	1	4	0	1	0	0	0	4
23	BRUNDIDGE, Carlton		3-4	1-1	1-3	1	1	2	5	8	2	1	0	5	19
	Team					4	1	5							
	Totals		19-50	10-20	11-19	13	24	37	24	59	12	19	6	6	200
	EG % 1st Half: 10-20 50.0%	20	dhalf 9	30 30)	0% Gar		19-50	20	B 0%						headhall
	FG % 1st Half: 3-8 37.5%			-12 58			10-20		0.0%						ebounds
	FT % 1st Half: 6-10 60.0%		d half: 5	-9 55.	6% Gar	ne:	11-19	57	7.9%						4,1
Val	paraiso 57 • 14-11 (6-4)														
			Total	3-Ptr			bound	ls .							
au	Player		FG-FGA	FG-FGA	FT-FTA	Off	Def	Tot	PF	TP	Α	то	Blk	Stl	Min
23	ADEKOYA, Jubril	f	2-6	0-2	1-2	0	4	4	3	5	1	2	0	1	21
25	PETERS, Alec	f	7-12	1-4	1-2	0	4	4	2	16	1	0	1	0	33
14	FERNANDEZ, Vashil	С	1-2	0-0	4-5	1	2	3	4	6	0	2	0	0	17
04	DORITY, LaVonte	g	4-12	2-5	3-5	1	3	4	2	13	4	3	0	0	38
15	WILLIAMS, Lexus	g	3-7	1-3	1-2	0	0	0	5	8	3	2	0	1	25
00	CARTER, Keith	5	0-2	0-1	0-2	0	0	0	0	0	1	3	0	2	15
02	COLEMAN, Jordan		0-3	0-1	0-0	0	2	2	0	0	0	1	0	0	10
05	CAPOBIANCO, Bobby		2-3	1-2	0-0	1	2	3	2	5	0	0	1	2	18
10	GUEYE, Moussa		0-0	0-0	4-5	1	5	6	3	4	1	2	4	1	23
	Team					4	0	4							
	Totals		19-47	5-18	14-23	8	22	30	21	57	11	15	6	7	200
	FG % 1st Half: 10-22 45.5% FG % 1st Half: 2-8 25.0%			-25 36.) -10 30.)			19-47 5-18		0.4% 7.8%						eadball ebounds
	FG % 1st Hair: 2-8 25.0% FT % 1st Hair: 6-12 50.0%			-10 30.0		ne: ne: '			7.8% 1.9%						4
	11 A ISTINI. 0 12 00.0 A		o non. o				14 20	~	0.070						
	ials: Bert Smith, Kipp Kissinger,														
	nnical fouls: Detroit-None. Valpa	raiso-N	lone.												
nte	ndance: 3661														
Sco	re by periods	1st	2nd T	otal					In	0	r	2nd	Fa	st	
Det		29		59			Points		Paint	Τ/	0 0	Chance	Bre	ak	Bench
	paraiso	28		57			DETR		14 20	5		13	5		18 9
							VALP	0	20			~		2	

Last FG - DETROIT 2nd-00:06, VALPO 2nd-00:37. Largest lead - DETROIT by 5 2nd-15:20, VALPO by 4 1st-08:32.

Deadball Rebounds

In Off 2nd Fast Points Paint T/O Chance Break Bench VALPO 22 8 7 8 14 UIC 10 9 5 0 14

Score tied - 3 times. Lead changed - 2 times

5

Score tied - 8 times. Lead changed - 27 times

2013-14 Valparaiso Men's Basketball Valparaiso Combined Team Statistics (as of Feb 17, 2014) All games

RECORD:	OVERALL	HOME	AWAY	NEUTRAL
ALL GAMES	16-11	10-4	5-7	1-0
CONFERENCE	8-4	4-2	4-2	0-0
NON-CONFERENCE	8-7	6-2	1-5	1-0

					Total		3-Poir	nt	F-Thro	w		Rebou	inds									
##	Player	gp-gs	min	avg	fg-fga	fg%	3fg-fga	3fg%	ft-fta	ft%	off	def	tot	avg	pf	dq	а	to	blk	stl	pts	avg
04	DORITY, LaVonte	27-27	827	30.6	140-295	.475	56-128	.438	122-144	.847	14	57	71	2.6	46	0	67	57	2	18	458	17.0
25	PETERS, Alec	27-27	768	28.4	112-246	.455	43-119	.361	52-67	.776	27	103	130	4.8	61	0	41	56	5	22	319	11.8
02	COLEMAN, Jordan	25-9	563	22.5	64-149	.430	11-46	.239	82-103	.796	29	66	95	3.8	46	1	32	31	14	11	221	8.8
15	WILLIAMS, Lexus	27-18	658	24.4	62-152	.408	24-69	.348	48-60	.800	10	51	61	2.3	58	2	71	47	3	29	196	7.3
05	CAPOBIANCO, Bobby	27-5	472	17.5	57-112	.509	17-41	.415	45-63	.714	29	78	107	4.0	61	4	31	37	10	13	176	6.5
23	ADEKOYA, Jubril	27-18	520	19.3	59-107	.551	4-22	.182	42-68	.618	17	80	97	3.6	57	1	31	33	2	13	164	6.1
00	CARTER, Keith	15-3	264	17.6	29-64	.453	14-33	.424	19-28	.679	2	27	29	1.9	31	1	25	28	2	16	91	6.1
10	GUEYE, Moussa	27-15	443	16.4	45-78	.577	0-0	.000	37-48	.771	55	89	144	5.3	96	7	11	62	55	14	127	4.7
11	YEO, Clay	22-1	302	13.7	35-82	.427	18-39	.462	11-14	.786	9	28	37	1.7	31	0	27	18	3	7	99	4.5
14	FERNANDEZ, Vashil	27-12	509	18.9	40-69	.580	0-0	.000	34-70	.486	40	98	138	5.1	80	6	6	30	46	6	114	4.2
32	CHADWICK, David	12-0	84	7.0	15-29	.517	4-10	.400	1-4	.250	5	8	13	1.1	1	0	5	4	2	2	35	2.9
22	DAVIDSON, Nick	12-0	65	5.4	7-15	.467	2-5	.400	6-6	1.000	2	6	8	0.7	1	0	9	3	0	3	22	1.8
	Team										43	51	94		1			5				
	Total	27	5475		665-1398	.476	193-512	.377	499-675	.739	282	742	1024	37.9	570	22	356	411	144	154	2022	74.9
	Opponents	27	5475		606-1559	.389	168-510	.329	445-654	.680	313	538	851	31.5	550	-	344	289	99	198	1825	67.6

TEAM STATISTICS	VALPO	OPP	Date	Opponent		Score	Att.
SCORING	2022	1825	11/08/13	MURRAY STATE	W	77-74	4277
Points per game	74.9	67.6	11/10/13	NORTH PARK	W	113-50	1844
Scoring margin	+7.3	-	11/13/13	at Illinois	L	52-64	13504
FIELD GOALS-ATT	665-1398	606-1559	11/17/13	at Ohio	L	72-76	6144
Field goal pct	.476	.389	11/20/13	at Evansville	L	92-100	4018
3 POINT FG-ATT	193-512	168-510	11/23/13	JAMES MADISON	W	81-49	2453
3-point FG pct	.377	.329	11/26/13	UCF	W	85-70	2381
3-pt FG made per game	7.1	6.2	11/29/13	MERCER	Lo3	108-117	2574
FREE THROWS-ATT	499-675	445-654	11/30/13	CINCINNATI CHRISTIAN	W	94-58	1965
Free throw pct	.739	.680	12/4/13	at Ball State	W	69-50	2953
F-Throws made per game	18.5	16.5	12/07/13	SAINT LOUIS	L	65-67	3564
REBOUNDS	1024	851	12/14/13	LOYOLA MARYMOUNT	W	80-73	2548
Rebounds per game	37.9	31.5	12/21/13	vs Southeastern	W	89-46	364
Rebounding margin	+6.4	-	12/22/13	at UCF	L	62-90	4345
ASSISTS	356	344	12/29/13	at ETSU	L	62-73	2462
Assists per game	13.2	12.7	* 01/02/14	UIC	W	87-72	2775
TURNOVERS	411	289	* 01/04/14	at Oakland	L	70-75	2709
Turnovers per game	15.2	10.7	* 01/10/14	WRIGHT STATE	L	45-62	4117
Turnover margin	-4.5	-	* 01/15/14	at Detroit	W	78-70	1602
Assist/turnover ratio	0.9	1.2	* 01/18/14	MILWAUKEE	W	75-62	3281
STEALS	154	198	* 01/23/14	at Youngstown State	W	74-71	1938
Steals per game	5.7	7.3	* 1/25/14	at Cleveland State	L	50-69	2331
BLOCKS	144	99	* 01/29/14	GREEN BAY	W	75-60	3524
Blocks per game	5.3	3.7	* 2-1-14	at UIC	W	70-46	3197
ATTENDANCE	41412	51382	* 02/07/14	DETROIT	L	57-59	3661
Home games-Avg/Game	14-2958	12-4252	* 02/09/14	OAKLAND	w	63-60	2448
Neutral site-Avg/Game	-	1-364	* 02/15/14	at Milwaukee	W	77-62	5815
Score by Periods 1st	2nd OT OT	2 OT3 Totals	* - Conference	ame			

Score by Ferious	151	ZIIU	U	012	013	TOLAIS
Valparaiso	907	1085	13	10	7	2022
Opponents	873	913	13	10	16	1825

* - Conference game

2013-14 Valparaiso Men's Basketball Valparaiso Combined Team Statistics (as of Feb 17, 2014) Conference games

RECORD:	OVERALL	HOME	AWAY	NEUTRAL
ALL GAMES	8-4	4-2	4-2	0-0
CONFERENCE	8-4	4-2	4-2	0-0
NON-CONFERENCE	0-0	0-0	0-0	0-0

					Total	l	3-Poi	nt	F-Thro	w	I	Rebou	nds									
##	Player	gp-gs	min	avg	fg-fga	fg%	3fg-fga	3fg%	ft-fta	ft%	off	def	tot	avg	pf	dq	а	to	blk	stl	pts	avg
04	DORITY, LaVonte	12-12	394	32.8	67-137	.489	27-55	.491	65-77	.844	5	24	29	2.4	21	0	28	22	1	7	226	18.8
25	PETERS, Alec	12-12	329	27.4	41-97	.423	10-46	.217	12-15	.800	10	40	50	4.2	26	0	12	22	4	6	104	8.7
15	WILLIAMS, Lexus	12-12	289	24.1	27-70	.386	13-33	.394	27-32	.844	4	17	21	1.8	25	1	35	22	1	10	94	7.8
02	COLEMAN, Jordan	11-3	213	19.4	22-45	.489	5-13	.385	25-31	.806	9	28	37	3.4	12	0	9	10	4	1	74	6.7
00	CARTER, Keith	12-0	204	17.0	22-47	.468	10-24	.417	18-26	.692	2	19	21	1.8	23	1	16	21	2	13	72	6.0
23	ADEKOYA, Jubril	12-9	270	22.5	23-50	.460	2-12	.167	23-36	.639	9	43	52	4.3	34	1	17	19	2	10	71	5.9
10	GUEYE, Moussa	12-0	180	15.0	19-33	.576	0-0	.000	15-23	.652	19	50	69	5.8	40	3	3	30	24	3	53	4.4
05	CAPOBIANCO, Bobby	12-0	174	14.5	12-32	.375	3-15	.200	21-28	.750	14	28	42	3.5	21	1	10	8	2	5	48	4.0
14	FERNANDEZ, Vashil	12-12	257	21.4	17-28	.607	0-0	.000	13-35	.371	14	46	60	5.0	41	4	4	14	29	4	47	3.9
11	YEO, Clay	8-0	70	8.8	10-22	.455	8-13	.615	0-0	.000	2	11	13	1.6	8	0	3	4	2	1	28	3.5
22	DAVIDSON, Nick	4-0	9	2.3	2-3	.667	0-0	.000	0-0	.000	1	0	1	0.3	0	0	0	0	0	0	4	1.0
32	CHADWICK, David	2-0	11	5.5	0-3	.000	0-3	.000	0-0	.000	0	0	0	0.0	0	0	0	3	0	0	0	0.0
	Team										17	18	35		1			2				
	Total	12	2400		262-567	.462	78-214	.364	219-303	.723	106	324	430	35.8	252	11	137	177	71	60	821	68.4
	Opponents	12	2400		258-669	.386	75-239	.314	177-266	.665	131	237	368	30.7	252	-	153	119	32	78	768	64.0

TEAM STATISTICS	VALPO	OPP		Date	Opponent		Score	Att.
SCORING	821	768	*	01/02/14	UIC	W	87-72	2775
Points per game	68.4	64.0	*	01/04/14	at Oakland	L	70-75	2709
Scoring margin	+4.4	-	*	01/10/14	WRIGHT STATE	L	45-62	4117
FIELD GOALS-ATT	262-567	258-669	*	01/15/14	at Detroit	W	78-70	1602
Field goal pct	.462	.386	*	01/18/14	MILWAUKEE	W	75-62	3281
3 POINT FG-ATT	78-214	75-239	*	01/23/14	at Youngstown State	W	74-71	1938
3-point FG pct	.364	.314	*	1/25/14	at Cleveland State	L	50-69	2331
3-pt FG made per game	6.5	6.3	*	01/29/14	GREEN BAY	W	75-60	3524
FREE THROWS-ATT	219-303	177-266	*	2-1-14	at UIC	W	70-46	3197
Free throw pct	.723	.665	*	02/07/14	DETROIT	L	57-59	3661
F-Throws made per game	18.3	14.8	*	02/09/14	OAKLAND	W	63-60	2448
REBOUNDS	430	368	*	02/15/14	at Milwaukee	W	77-62	5815
Rebounds per game	35.8	30.7						
Rebounding margin	+5.2	-	*	- Conference	game			
ASSISTS	137	153			-			
Assists per game	11.4	12.8						
TURNOVERS	177	119						
Turnovers per game	14.8	9.9						
Turnover margin	-4.8	-						
Assist/turnover ratio	0.8	1.3						
STEALS	60	78						
Steals per game	5.0	6.5						
BLOCKS	71	32						

Home games-Avg/Gan Neutral site-Avg/Game			6-3301 -	
Coore hy Doriodo			-	
Score by Periods	1 S T	2nd	Totals	
Valparaiso	1 st 388	433	1 otais 821	

5.9

19806

2.7

17592 6-2932 0-0

Blocks per game

ATTENDANCE

2013-14 Valparaiso Men's Basketball Valparaiso Team Game-by-Game (as of Feb 19, 2014) All games

TEAM STATISTICS

				Total		3-Point	ers	Free three	ows		Rebou	inds								
Opponent	Date	Score		fg-fga	pct	3fg-fga	pct	ft-fta	pct	off	def	tot	avg	pf	а	t/o	blk	stl	pts	avg
MURRAY STATE	11/08/13	77-74	W	24-55	.436	3-13	.231	26-38	.684	14	30	44	44.0	24	9	16	3	6	77	77.0
NORTH PARK	11/10/13	113-50	W	40-57	.702	12-18	.667	21-27	.778	6	33	39	41.5	14	23	10	10	12	113	95.0
at Illinois	11/13/13	52-64	L	17-52	.327	7-18	.389	11-20	.550	9	27	36	39.7	20	7	12	5	4	52	80.7
at Ohio	11/17/13	72-76	L	20-54	.370	6-21	.286	26-32	.813	16	27	43	40.5	24	8	19	4	5	72	78.5
at Evansville	11/20/13	92-100	L	35-57	.614	12-25	.480	10-15	.667	8	16	24	37.2	28	17	15	7	4	92	81.2
JAMES MADISON	11/23/13	81-49	W	29-50	.580	9-20	.450	14-16	.875	12	20	32	36.3	17	16	15	0	12	81	81.2
UCF	11/26/13	85-70	W	26-48	.542	6-20	.300	27-33	.818	10	24	34	36.0	21	17	9	6	5	85	81.7
MERCER	11/29/13	108-117	Lot	35-74	.473	9-29	.310	29-32	.906	11	31	42	36.8	29	19	20	0	6	108	85.0
CINCINNATI CHRISTIAN	11/30/13	94-58	W	31-48	.646	8-16	.500	24-33	.727	8	38	46	37.8	13	25	15	4	4	94	86.0
at Ball State	12/4/13	69-50	W	27-56	.482	5-16	.313	10-17	.588	13	31	44	38.4	21	13	16	5	6	69	84.3
SAINT LOUIS	12/07/13	65-67	L	22-58	.379	4-14	.286	17-25	.680	20	33	53	39.7	19	9	17	8	4	65	82.5
LOYOLA MARYMOUNT	12/14/13	80-73	W	21-55	.382	6-17	.353	32-41	.780	20	19	39	39.7	20	13	13	5	7	80	82.3
vs Southeastern	12/21/13	89-46	W	33-60	.550	15-24	.625	8-10	.800	7	37	44	40.0	21	23	16	8	12	89	82.8
at UCF	12/22/13	62-90	L	20-51	.392	9-28	.321	13-17	.765	6	23	29	39.2	24	10	17	2	2	62	81.4
at ETSU	12/29/13	62-73	L	23-56	.411	4-19	.211	12-16	.750	16	29	45	39.6	23	10	24	6	5	62	80.1
UIC	01/02/14	87-72	W	27-47	.574	10-18	.556	23-41	.561	8	24	32	39.1	18	14	11	5	6	87	80.5
at Oakland	01/04/14	70-75	L	24-48	.500	10-23	.435	12-18	.667	6	26	32	38.7	23	12	12	6	5	70	79.9
WRIGHT STATE	01/10/14	45-62	L	15-47	.319	3-11	.273	12-18	.667	10	25	35	38.5	21	10	14	7	4	45	77.9
at Detroit	01/15/14	78-70	W	19-39	.487	4-14	.286	36-44	.818	8	28	36	38.4	19	10	19	2	4	78	77.9
MILWAUKEE	01/18/14	75-62	W	23-53	.434	8-22	.364	21-25	.840	10	37	47	38.8	23	12	15	5	4	75	77.8
at Youngstown State	01/23/14	74-71	W	24-52	.462	4-13	.308	22-25	.880	12	23	35	38.6	25	7	14	2	6	74	77.6
at Cleveland State	1/25/14	50-69	L	16-45	.356	8-21	.381	10-15	.667	11	20	31	38.3	13	10	16	6	5	50	76.4
GREEN BAY	01/29/14	75-60	W	27-46	.587	4-10	.400	17-26	.654	9	29	38	38.3	19	14	19	7	4	75	76.3
at UIC	2-1-14	70-46	W	22-48	.458	10-23	.435	16-22	.727	6	34	40	38.3	23	13	10	10	4	70	76.0
DETROIT	02/07/14	57-59	L	19-47	.404	5-18	.278	14-23	.609	8	22	30	38.0	21	11	15	6	7	57	75.3
OAKLAND	02/09/14	63-60	W	21-46	.457	7-25	.280	14-19	.737	9	25	34	37.8	21	14	17	9	5	63	74.8
at Milwaukee	02/15/14	77-62	W	25-49	.510	5-16	.313	22-27	.815	9	31	40	37.9	26	10	15	6	6	77	74.9
Valparaiso		2022		665-1398	.476	193-512	.377	499-675	.739	282	742	1024	37.9	570	356	411	144	154	2022	74.9
Opponents		1825		606-1559	.389	168-510	.329	445-654	.680	313	538	851	31.5	550	344	289	99	198	1825	67.6

Games played: 27 Points/game: 74.9 FG Pct: 47.6 3FG Pct: 37.7 FT Pct: 73.9

Rebounds/game: 37.9 Assists/game: 13.2 Turnovers/game: 15.2 Assist/turnover ratio: 0.9 Steals/game: 5.7 Blocks/game: 5.3

2013-14 Valparaiso Men's Basketball Valparaiso Points-Rebounds-Assists (as of Feb 19, 2014) All games

OpponentDateScoreCARTER,KEICOLEMAN,JODORITY,LAVCAPOBIANCOGUEYE,MOUSYEO,CMURRAY STATE11/08/1377-74WDNP16-8-19-2-19-4-14-6-05-3NORTH PARK11/10/13113-50WDNP14-4-321-1-112-4-29-4-015-2at Illinois11/13/1352-64LDNP15-8-212-2-26-3-10-2-03-4at Ohio11/17/1372-76LDNP11-7-120-2-35-4-17-5-17-2-2at Evansville11/20/1392-100LDNP112-3-117-3-39-1-16-4-06-0-0JAMES MADISON11/23/1381-49WDNP16-3-415-3-56-3-14-11-13-0-0UCF11/26/1385-70WDNP15-3-312-3-314-9-28-3-10-0-0MERCER11/29/13108-117LDNP0-1-031-5-623-10-26-6-03-2-2CINCINNATI CHRISTIAN11/30/1394-58WDNPDNP2-4-38-1-410-4-011-2-2SAINT LOUIS12/07/1369-50WDNP9-7-1164-10-3-14-3-29-6	3 14-7-0 -5 2-8-1 0 2-5-0 0 4-5-0 1 0-1-0 2 2-2-0 0 2-4-1
NORTH PARK 11/10/13 113-50 W DNP 14-4-3 21-1-1 12-4-2 9-4-0 15-2 at Illinois 11/13/13 52-64 L DNP 15-8-2 12-2-2 6-3-1 0-2-0 3-4 at Ohio 11/17/13 72-76 L DNP 11-7.1 20-2-3 5-4-1 7-5-1 7-2: at Evansville 11/20/13 92-100 L DNP 12-3-1 17-3-3 9-1-1 6-4-0 6-0-0 JAMES MADISON 11/23/13 81-49 W DNP 16-3-4 15-3-5 6-3-1 4-11-1 3-0-0 UCF 11/26/13 85-70 W DNP 15-3-3 12-3-3 14-9-2 8-3-1 0-0-0 UCF 11/29/13 108-117 L DNP 0-1-0 31-5-6 23-10-2 6-6-0 3-2 CINCINNATI CHRISTIAN 11/30/13 94-58 W DNP DNP 2-4-3 8-1-4 10-4-0 11-2 a	-5 2-8-1 0 2-5-0 0 4-5-0 .1 0-1-0 .2 2-2-0 .0 2-4-1
NORTH PARK 11/10/13 113-50 W DNP 14-4-3 21-1-1 12-4-2 9-4-0 15-2 at Illinois 11/13/13 52-64 L DNP 15-8-2 12-2-2 6-3-1 0-2-0 3-4 at Ohio 11/17/13 72-76 L DNP 11-7.1 20-2-3 5-4-1 7-5-1 7-2: at Evansville 11/20/13 92-100 L DNP 12-3-1 17-3-3 9-1-1 6-4-0 6-0-0 JAMES MADISON 11/23/13 81-49 W DNP 16-3-4 15-3-5 6-3-1 4-11-1 3-0-0 UCF 11/26/13 85-70 W DNP 15-3-3 12-3-3 14-9-2 8-3-1 0-0 UCF 11/29/13 108-117 DNP 0-1-0 31-5-6 23-10-2 6-6-0 3-2 CINCINNATI CHRISTIAN 11/30/13 94-58 W DNP DNP 2-4-3 8-1-4 10-4-0 11-2 at Ball State	-5 2-8-1 0 2-5-0 0 4-5-0 .1 0-1-0 .2 2-2-0 .0 2-4-1
at Illinois 11/13/13 52-64 L DNP 15-8-2 12-2-2 6-3-1 0-2-0 3-4 at Ohio 11/17/13 72-76 L DNP 11-7-1 20-2-3 5-4-1 7-5-1 7-2 at Evansville 11/20/13 92-100 L DNP 12-3-1 17-3-3 9-1-1 6-4-0 6-0 JAMES MADISON 11/23/13 81-49 w DNP 16-3-4 15-3-5 6-3-1 4-11-1 3-0 UCF 11/26/13 85-70 w DNP 15-3-3 12-3-3 14-9-2 8-3-1 0-0 MERCER 11/29/13 108-117 L DNP 0-1-0 31-5-6 23-10-2 6-6-0 3-2 CINCINNATI CHRISTIAN 11/30/13 94-58 w DNP DNP 2-4-3 8-1-4 10-4-0 11-2 at Ball State 12/4/13 69-50 W DNP 9-7-1 16-4-1 0-3-1 4-3-2 9-6	0 2-5-0 0 4-5-0 1 0-1-0 2 2-2-0 0 2-4-1
at Ohio 11/17/13 72-76 L DNP 11-7-1 20-2-3 5-4-1 7-5-1 7-2-7-2 at Evansville 11/20/13 92-100 L DNP 12-3-1 17-3-3 9-1-1 6-4-0 6-0-0 JAMES MADISON 11/23/13 81-49 w DNP 16-3-4 15-3-5 6-3-1 4-11-1 3-0-0 UCF 11/26/13 85-70 w DNP 15-3-3 12-3-3 14-9-2 8-3-1 0-0-0 MERCER 11/29/13 108-117 L DNP 0-1-0 31-5-6 23-10-2 6-6-0 3-2-2 CINCINNATI CHRISTIAN 11/30/13 94-58 w DNP DNP 2-4-3 8-1-4 10-4-0 11-2 at Ball State 12/4/13 69-50 W DNP 9-7-1 16-4-1 0-3-1 4-3-2 9-6-0	0 4-5-0 1 0-1-0 2 2-2-0 0 2-4-1
at Evansville 11/20/13 92-100 L DNP 12-3-1 17-3-3 9-1-1 6-4-0 6-0-0 JAMES MADISON 11/23/13 81-49 w DNP 16-3-4 15-3-5 6-3-1 4-11-1 3-0-0 UCF 11/26/13 85-70 w DNP 15-3-3 12-3-3 14-9-2 8-3-1 0-0-0 MERCER 11/29/13 108-117 L DNP 0-1-0 31-5-6 23-10-2 6-6-0 3-2-2 CINCINNATI CHRISTIAN 11/30/13 94-58 w DNP DNP 2-4-3 8-1-4 10-4-0 11-2 at Ball State 12/4/13 69-50 w DNP 9-7-1 16-4-1 0-3-1 4-3-2 9-6-0	-1 0-1-0 -2 2-2-0 -0 2-4-1
JAMES MADISON 11/23/13 81-49 W DNP 16-3-4 15-3-5 6-3-1 4-11-1 3-0-0 UCF 11/26/13 85-70 W DNP 15-3-3 12-3-3 14-9-2 8-3-1 0-0-0 MERCER 11/29/13 108-117 L DNP 0-1-0 31-5-6 23-10-2 6-6-0 3-2-2 CINCINNATI CHRISTIAN 11/30/13 94-58 W DNP DNP 2-4-3 8-1-4 10-4-0 11-2 at Ball State 12/4/13 69-50 W DNP 9-7-1 16-4-1 0-3-1 4-3-2 9-6-	2 2-2-0 0 2-4-1
UCF 11/26/13 85-70 w DNP 15-3-3 12-3-3 14-9-2 8-3-1 0-0- MERCER 11/29/13 108-117 L DNP 0-1-0 31-5-6 23-10-2 6-6-0 3-2- CINCINNATI CHRISTIAN 11/30/13 94-58 w DNP DNP 2-4-3 8-1-4 10-4-0 11-2 at Ball State 12/4/13 69-50 w DNP 9-7-1 16-4-1 0-3-1 4-3-2 9-6-	0 2-4-1
MERCER 11/29/13 108-117 L DNP 0-1-0 31-5-6 23-10-2 6-6-0 3-2-2 CINCINNATI CHRISTIAN 11/30/13 94-58 w DNP DNP 2-4-3 8-1-4 10-4-0 11-2 at Ball State 12/4/13 69-50 w DNP 9-7-1 16-4-1 0-3-1 4-3-2 9-6-	-0 2-4-1
CINCINNATI CHRISTIAN 11/30/13 94-58 w DNP DNP 2-4-3 8-1-4 10-4-0 11-2 at Ball State 12/4/13 69-50 w DNP 9-7-1 16-4-1 0-3-1 4-3-2 9-6-	-1 2-0-0
at Ball State 12/4/13 69-50 w DNP 9-7-1 16-4-1 0-3-1 4-3-2 9-6-	
ALDAII SIAIE 12/4/13 09-50 W DINP 9-7-1 10-4-1 0-5-1 4-5-2 9-0 SAINT LOUIS 12/07/19 65 67 , DND 9-2-0 01.4.1 14.0.0 6.4.0.0 0.0	
	1 2-4-0
SAINT LOUIS 12/07/13 65-67 L DNP 8-3-2 21-4-1 14-8-0 6-13-2 0-0	0 0-5-0
LOYOLA MARYMOUNT 12/14/13 80-73 w DNP 12-4-2 10-2-3 7-5-1 6-8-0 2-0	3 4-3-0
vs Southeastern 12/21/13 89-46 w 8-3-5 5-2-2 18-2-3 6-5-3 4-4-1 7-2-	2 7-7-0
at UCF 12/22/13 62-90 L 6-3-4 9-2-1 14-2-2 7-5-1 0-0-0 0-1-	·1 5-1-0
at ETSU 12/29/13 62-73 ∟ 5-2-0 5-3-0 14-3-2 2-0-0 0-2-0 DNI	P 10-14-0
UIC 01/02/14 87-72 w 19-2-0 13-6-3 14-3-6 7-5-0 2-3-0 DNI	- 4-3-0
at Oakland 01/04/14 70-75 ∟ 10-5-1 12-2-3 20-1-5 0-2-1 3-11-0 DNI	0-5-0
NRIGHT STATE 01/10/14 45-62 ∟ 5-1-2 10-4-2 6-1-2 0-1-0 7-7-0 0-0-	0 6-7-0
AI Detroit 01/15/14 78-70 w 0-3-0 DNP 20-1-0 10-3-0 2-6-0 5-2- MILWAUKEE 01/18/14 75-62 w 10-3-5 8-1-0 27-5-0 3-4-1 4-12-0 DNI	0 8-5-1
MILWAUKEE 01/18/14 75-62 w 10-3-5 8-1-0 27-5-0 3-4-1 4-12-0 DNI	7-6-1
at Youngstown State 01/23/14 74-71 w 8-1-1 2-3-0 27-2-0 2-4-1 11-6-1 0-1-	·1 0-5-0
at Cleveland State 1/25/14 50-69 L 3-0-2 6-3-0 10-1-1 0-0-0 1-0-0 8-2-	1 2-6-0
GREEN BAY 01/29/14 75-60 w 7-0-1 2-4-0 26-0-1 6-5-1 4-3-0 0-1-	
	0 3-7-1
at UIC 2-1-14 70-46 w 0-3-0 7-1-0 33-5-2 3-4-3 4-5-1 0-0	
DETROIT 02/07/14 57-59 L 0-0-1 0-2-0 13-4-4 5-3-0 4-6-1 DNI	
DAKLAND 02/09/14 63-60 w 2-2-1 0-0-0 11-2-5 10-9-2 9-5-0 12-4	-1 2-3-0
at Milwaukee 02/15/14 77-62 w 8-1-2 14-11-1 19-4-2 2-2-1 2-5-0 3-3-	0 4-4-0
15 22 23 25 32	
Opponent Date Score WILLIAMS,L DAVIDSON,N ADEKOYA,JU PETERS,ALE CHADWICK,D	
MURRAY STATE 11/08/13 77-74 w 8-1-1 DNP 0-0-0 12-8-1 0-0-1	
NORTH PARK 11/10/13 113-50 w 6-3-4 5-3-2 11-2-1 9-4-3 9-2-1	
NORTH PARK 11/10/13 113-50 w 6-3-4 5-3-2 11-2-1 9-4-3 9-2-1 at Illinois 11/13/13 52-64 ∟ 5-4-1 0-0-0 2-0-0 7-3-1 0-0-0	
NORTH PARK 11/10/13 113-50 w 6-3-4 5-3-2 11-2-1 9-4-3 9-2-1 at Illinois 11/13/13 52-64 ∟ 5-4-1 0-0-0 2-0-0 7-3-1 0-0-0	
NORTH PARK 11/10/13 113-50 w 6-3-4 5-3-2 11-2-1 9-4-3 9-2-1 at Illinois 11/13/13 52-64 L 5-4-1 0-0-0 2-0-0 7-3-1 0-0-0 at Ohio 11/17/13 72-76 L 2-1-1 DNP 0-0-0 16-13-1 0-0-0	
NORTH PARK 11/10/13 113-50 w 6-3-4 5-3-2 11-2-1 9-4-3 9-2-1 at Illinois 11/13/13 52-64 L 5-4-1 0-0-0 2-0-0 7-3-1 0-0-0 at Ohio 11/17/13 72-76 L 2-1-1 DNP 0-0-0 16-13-1 0-0-0 at Evansville 11/20/13 92-100 L 8-2-4 DNP 4-3-6 30-3-1 DNP	
NORTH PARK 11/10/13 113-50 w 6-3-4 5-3-2 11-2-1 9-4-3 9-2-1 ut Illinois 11/13/13 52-64 L 5-4-1 0-0-0 2-0-0 7-3-1 0-0-0 ut Ohio 11/17/13 72-76 L 2-1-1 DNP 0-0-0 16-13-1 0-0-0 ut Evansville 11/20/13 92-100 L 8-2-4 DNP 4-3-6 30-3-1 DNP AMES MADISON 11/23/13 81-49 w 12-1-2 0-0-0 8-4-0 15-2-1 DNP	
NORTH PARK 11/10/13 113-50 w 6-3-4 5-3-2 11-2-1 9-4-3 9-2-1 at Illinois 11/13/13 52-64 L 5-4-1 0-0-0 2-0-0 7-3-1 0-0-0 at Ohio 11/17/13 72-76 L 2-1-1 DNP 0-0-0 16-13-1 0-0-0 at Evansville 11/20/13 92-100 L 8-2-4 DNP 4-3-6 30-3-1 DNP JAMES MADISON 11/23/13 81-49 w 12-1-2 0-0-0 8-4-0 15-2-1 DNP JCF 11/26/13 85-70 w 10-1-4 DNP 8-3-0 16-3-3 DNP	
NORTH PARK 11/10/13 113-50 w 6-3-4 5-3-2 11-2-1 9-4-3 9-2-1 at Illinois 11/13/13 52-64 L 5-4-1 0-0-0 2-0-0 7-3-1 0-0-0 at Ohio 11/17/13 72-76 L 2-1-1 DNP 0-0-0 16-13-1 0-0-0 at Evansville 11/20/13 92-100 L 8-2-4 DNP 4-3-6 30-3-1 DNP JAMES MADISON 11/23/13 81-49 w 12-1-2 0-0-0 8-4-0 15-2-1 DNP JCF 11/26/13 85-70 w 10-1-4 DNP 8-3-0 16-3-3 DNP MERCER 11/29/13 108-117 L 15-4-3 DNP 6-3-2 22-9-5 DNP	
NORTH PARK 11/10/13 113-50 w 6-3-4 5-3-2 11-2-1 9-4-3 9-2-1 tt Illinois 11/13/13 52-64 L 5-4-1 0-00 2-00 7-3-1 0-00 tt Ohio 11/17/13 72-76 L 2-1-1 DNP 0-0-0 16-13-1 0-0-0 tt Evansville 11/20/13 92-100 L 8-2-4 DNP 4-3-6 30-3-1 DNP AMES MADISON 11/23/13 81-49 w 12-1-2 0-0-0 8-4-0 15-2-1 DNP JCF 11/26/13 85-70 w 10-1-4 DNP 8-3-0 16-3-3 DNP MERCER 11/29/13 108-117 L 15-4-3 DNP 6-3-2 22-9-5 DNP CINCINNATI CHRISTIAN 11/30/13 94-58 w 11-8-4 7-2-5 7-8-1 13-0-1 14-2-2	
NORTH PARK 11/10/13 113-50 w 6-3-4 5-3-2 11-2-1 9-4-3 9-2-1 at Illinois 11/13/13 52-64 L 5-4-1 0-00 2-00 7-3-1 0-00 at Ohio 11/17/13 72-76 L 2-1-1 DNP 0-00 16-13-1 0-00 at Evansville 11/20/13 92-100 L 8-2-4 DNP 4-3-6 30-3-1 DNP JAMES MADISON 11/23/13 81-49 w 12-1-2 0-0-0 8-4-0 15-2-1 DNP JCF 11/26/13 85-70 w 10-1-4 DNP 8-3-0 16-3-3 DNP MERCER 11/29/13 108-117 L 15-4-3 DNP 6-3-2 22-9-5 DNP CINCINNATI CHRISTIAN 11/30/13 94-58 w 11-8-4 7-2-5 7-8-1 13-0-1 14-2-2 at Ball State 12/4/13 69-50 w 9-4-2 3-0-0 12-8-1 5-3-4 0-0-0	
NORTH PARK 11/10/13 113-50 w 6-3-4 5-3-2 11-2-1 9-4-3 9-2-1 tt Illinois 11/13/13 52-64 L 5-4-1 0-00 2-00 7-3-1 0-00 tt Ohio 11/17/13 72-76 L 2-1-1 DNP 0-00 16-13-1 0-00 tt Evansville 11/20/13 92-100 L 8-2-4 DNP 4-3-6 30-3-1 DNP IAMES MADISON 11/20/13 92-100 L 8-2-4 DNP 4-3-6 30-3-1 DNP JCF 11/26/13 85-70 w 10-1-2 0-0-0 8-4-0 15-2-1 DNP JCF 11/26/13 85-70 w 10-1-4 DNP 8-3-0 16-3-3 DNP JCRCINNATI CHRISTIAN 11/29/13 108-117 L 15-4-3 DNP 6-3-2 22-9-5 DNP CINCINNATI CHRISTIAN 11/30/13 94-58 w 11-8-4 7-2-5 7-8-1 13-0-1 14-2-2 X1 Ball State 12/07/13 69-50 w 9-4-2	
NORTH PARK 11/10/13 113-50 w 6-3-4 5-3-2 11-2-1 9-4-3 9-2-1 at Illinois 11/13/13 52-64 L 5-4-1 0-00 2-00 7-3-1 0-00 at Illinois 11/17/13 72-76 L 2-1-1 DNP 0-00 16-13-1 0-00 at Evansville 11/20/13 92-100 L 8-2-4 DNP 4-3-6 30-3-1 DNP JAMES MADISON 11/20/13 92-100 L 8-2-4 DNP 4-3-6 30-3-1 DNP JAMES MADISON 11/20/13 92-100 L 8-2-4 DNP 4-3-6 30-3-1 DNP JAMES MADISON 11/20/13 92-100 L 8-2-4 DNP 8-3-0 16-3-3 DNP JCF 11/26/13 85-70 w 10-1-4 DNP 8-3-0 16-3-3 DNP MERCER 11/29/13 108-117 L 15-4-3 DNP 6-3-2 22-9-5 DNP CINCINNATI CHRISTIAN 11/30/13 94-58 w 11-8-4 <	
NORTH PARK 11/10/13 113-50 w 6-3-4 5-3-2 11-2-1 9-4-3 9-2-1 at Illinois 11/13/13 52-64 L 5-4-1 0-00 2-00 7-3-1 0-00 at Ohio 11/17/13 72-76 L 2-1-1 DNP 0-00 16-13-1 0-00 at Evansville 11/20/13 92-100 L 8-2-4 DNP 4-3-6 30-3-1 DNP JAMES MADISON 11/20/13 92-100 L 8-2-4 DNP 4-3-6 30-3-1 DNP JAMES MADISON 11/20/13 92-100 L 8-2-4 DNP 4-3-6 30-3-1 DNP JAMES MADISON 11/20/13 92-100 L 8-2-4 DNP 4-3-6 30-3-1 DNP JCF 11/20/13 85-70 w 12-1-2 0-0-0 8-4-0 15-2-1 DNP VERCER 11/29/13 108-117 L 15-4-3 DNP 6-3-2 22-9-5 DNP CINCINNATI CHRISTIAN 11/30/13 94-58 w 11-8-4 <td< td=""><td></td></td<>	
NORTH PARK 11/10/13 113-50 w 6-3-4 5-3-2 11-2-1 9-4-3 9-2-1 at Illinois 11/13/13 52-64 L 5-4-1 0-00 2-00 7-3-1 0-00 at Ohio 11/17/13 72-76 L 2-1-1 DNP 0-00 16-13-1 0-00 at Evansville 11/20/13 92-100 L 8-2-4 DNP 4-3-6 30-3-1 DNP JAMES MADISON 11/23/13 81-49 w 12-1-2 0-00 8-4-0 15-2-1 DNP JCF 11/26/13 85-70 w 10-1-4 DNP 8-3-0 16-3-3 DNP VERCER 11/29/13 108-117 L 15-4-3 DNP 6-3-2 22-9-5 DNP CINCINNATI CHRISTIAN 11/30/13 94-58 w 11-8-4 7-2-5 7-8-1 13-0-1 14-2-2 at Ball State 12/4/13 69-50 9-4-2 3-0-0 12-8-1 5-3-4 0-0-0 COVOLA MARYMOUNT 12/07/13 65-67 L 1-5-2 DNP	
NORTH PARK 11/10/13 113-50 w 6-3-4 5-3-2 11-2-1 9-4-3 9-2-1 tt Illinois 11/13/13 52-64 L 5-4-1 0-00 2-00 7-3-1 0-00 tt Ohio 11/17/13 72-76 L 2-1-1 DNP 0-00 16-13-1 0-00 tt Evansville 11/20/13 92-100 L 8-2-4 DNP 4-3-6 30-3-1 DNP IAMES MADISON 11/20/13 92-100 L 8-2-4 DNP 4-3-6 30-3-1 DNP IAMES MADISON 11/20/13 92-100 L 8-2-4 DNP 4-3-6 30-3-1 DNP IAMES MADISON 11/20/13 81-49 w 12-1-2 0-0-0 8-4-0 15-2-1 DNP JCF 11/26/13 85-70 w 10-1-4 DNP 8-3-0 16-3-3 DNP AERCER 11/29/13 108-117 L 15-4-3 DNP 6-3-2 22-9-5 DNP CINCINNATI CHRISTIAN 11/30/13 94-58 w 11-8-4 <td< td=""><td></td></td<>	
NORTH PARK 11/10/13 113-50 w 6-3-4 5-3-2 11-2-1 9-4-3 9-2-1 at Illinois 11/13/13 52-64 L 5-4-1 0-0-0 2-0-0 7-3-1 0-0-0 at Ohio 11/17/13 72-76 L 2-1-1 DNP 0-0-0 16-13-1 0-0-0 at Evansville 11/20/13 92-100 L 82-4 DNP 4-3-6 30-3-1 DNP JAMES MADISON 11/23/13 81-49 w 12-1-2 0-0-0 8-4-0 15-2-1 DNP JCF 11/26/13 85-70 w 10-1-4 DNP 8-3-0 16-3-3 DNP MERCER 11/29/13 108-117 L 15-4-3 DNP 6-3-2 22-9-5 DNP CINCINNATI CHRISTIAN 11/30/13 94-58 w 11-8-4 7-2-5 7-8-1 13-0-1 14-2-2 at Ball State 12/4/13 69-50 9-4-2 3-0-0 12-8-1 5-3-4 0-0-0 COYOLA MARYMOUNT 12/14/13 80-73 w 2-2-1 0-0	
NORTH PARK 11/10/13 113-50 w 6-3-4 5-3-2 11-2-1 9-4-3 9-2-1 at Illinois 11/13/13 52-64 L 5-4-1 0-00 2-00 7-3-1 0-00 at Ohio 11/17/13 72-76 L 2-1-1 DNP 0-00 16-13-1 0-00 at Evansville 11/20/13 92-100 L 82-4 DNP 4-3-6 30-3-1 DNP JAMES MADISON 11/23/13 81-49 w 12-12 0-00 8-4-0 15-2-1 DNP JCF 11/26/13 85-70 w 10-1-4 DNP 8-3-0 16-3-3 DNP WERCER 11/29/13 108-117 L 15-4-3 DNP 6-3-2 22-9-5 DNP CINCINNATI CHRISTIAN 11/30/13 94-58 w 11-8-4 7-2-5 7-8-1 13-0-1 14-2-2 at Ball State 12/4/13 69-50 w 9-4-2 3-0-0 12-8-1 5-3-4 0-0-0 SAINT LOUIS 12/07/13 65-67 L 1-5-2 <t< td=""><td></td></t<>	
NORTH PARK 11/10/13 113-50 w 6-3-4 5-3-2 11-2-1 9-4-3 9-2-1 at Illinois 11/13/13 52-64 L 5-4-1 0-0-0 2-0-0 7-3-1 0-0-0 at Illinois 11/17/13 72-76 L 2-1-1 DNP 0-0-0 16-13-1 0-0-0 at Evansville 11/20/13 92-100 L 8-2-4 DNP 4-3-6 30-3-1 DNP JAMES MADISON 11/23/13 81-49 w 12-12 0-0-0 8-4-0 15-2-1 DNP JCF 11/26/13 85-70 w 10-1-4 DNP 8-3-0 16-3-3 DNP MERCER 11/29/13 108-117 L 15-4-3 DNP 6-3-2 22-9-5 DNP CINCINNATI CHRISTIAN 11/30/13 94-58 w 11-8-4 7-2-5 7-8-1 13-0-1 14-2-2 at Ball State 12/4/13 69-50 w 9-4-2 3-0-0 12-8-1 5-3-4 0-0-0 SAINT LOUIS 12/07/13 65-67 L 1-5-2 <td></td>	
NORTH PARK 11/10/13 113-50 w 6-3-4 5-3-2 11-2-1 9-4-3 9-2-1 at Illinois 11/13/13 52-64 L 5-4-1 0-0-0 2-0-0 7-3-1 0-0-0 at Illinois 11/17/13 72-76 L 2-1-1 DNP 0-0-0 16-13-1 0-0-0 at Evansville 11/20/13 92-100 L 8-2-4 DNP 4-3-6 30-3-1 DNP JAMES MADISON 11/26/13 85-70 w 10-1-4 DNP 8-3-0 16-3-3 DNP JCF 11/26/13 85-70 w 10-1-4 DNP 8-3-0 16-3-3 DNP MERCER 11/29/13 108-117 L 15-4-3 DNP 6-3-2 22-9-5 DNP CINCINNATI CHRISTIAN 11/30/13 94-58 w 11-84 7-2-5 7-8-1 13-0-1 14-2-2 At Ball State 12/4/13 69-50 w 9-4-2 3-0-0 12-8-1 5-3-4 0-0-0 SAINT LOUIS 12/07/13 65-67 L 1-5-2	
NORTH PARK 11/10/13 113-50 w 6-3-4 5-3-2 11-2-1 9-4-3 9-2-1 at Illinois 11/13/13 52-64 L 5-4-1 0-0-0 2-0-0 7-3-1 0-0-0 at Ulinois 11/17/13 72-76 L 2-1-1 DNP 0-0-0 16-13-1 0-0-0 at Evansville 11/20/13 92-100 L 8-2-4 DNP 4-3-6 30-3-1 DNP IAMES MADISON 11/26/13 85-70 w 10-1-4 DNP 8-3-0 16-3-3 DNP JCF 11/26/13 85-70 w 10-1-4 DNP 8-3-0 16-3-3 DNP JCF 11/26/13 85-70 w 10-1-4 DNP 8-3-0 16-3-3 DNP JCRINATI CHRISTIAN 11/29/13 108-117 L 15-4-3 DNP 6-3-2 22-9-5 DNP CINCINNATI CHRISTIAN 11/30/13 94-58 w 11-8-4 7-2-5 7-8-1 13-0-1 14-2-2 SAINT LOUIS 12/07/13 65-67 L 1-5-2	
NORTH PARK 11/10/13 113-50 w 6-3-4 5-3-2 11-2-1 9-4-3 9-2-1 at Illinois 11/13/13 52-64 L 5-4-1 0-0-0 2-0-0 7-3-1 0-0-0 at Ohio 11/17/13 72-76 L 2-1-1 DNP 0-0-0 16-13-1 0-0-0 at Evansville 11/20/13 92-100 L 8-2-4 DNP 4-3-6 30-3-1 DNP JAMES MADISON 11/20/13 92-100 L 8-2-4 DNP 4-3-6 30-3-1 DNP JAMES MADISON 11/20/13 92-100 L 8-2-4 DNP 4-3-6 30-3-1 DNP JAMES MADISON 11/20/13 92-100 L 8-2-4 DNP 8-3-0 16-3-3 DNP JCF 11/26/13 85-70 W 10-1-4 DNP 8-3-0 16-3-3 DNP CINCINNATI CHRISTIAN 11/30/13 94-58 W 11-8-4 7-2-5 7-8-1 13-0-1 14-2-2 CINCINNATI CHRISTIAN 11/30/13 94-58 W 1	
NORTH PARK 11/10/13 113-50 w 6-3-4 5-3-2 11-2-1 9-4-3 9-2-1 att Illinois 11/13/13 52-64 L 5-4-1 0-0-0 2-0-0 7-3-1 0-0-0 att Ohio 11/17/13 72-76 L 2-1-1 DNP 0-0-0 16-13-1 0-0-0 att Evansville 11/20/13 92-100 L 8-2-4 DNP 4-3-6 30-3-1 DNP JAMES MADISON 11/20/13 92-100 L 8-2-4 DNP 4-3-6 30-3-1 DNP JAMES MADISON 11/20/13 81-49 w 12-1-2 0-0-0 8-4-0 15-2-1 DNP JCF 11/26/13 85-70 w 10-1-4 DNP 8-3-0 16-3-3 DNP AERCER 11/29/13 108-117 L 15-4-3 DNP 6-3-2 22-9-5 DNP CINCINNATI CHRISTIAN 11/30/13 94-58 w 11-8-4 7-2-5 7-8-1 13-0-1 14-2-2 GAINT LOUIS 12/07/13 65-67 L 1-5-2	
NORTH PARK 11/10/13 113-50 w 6-3-4 5-3-2 11-2-1 9-4-3 9-2-1 at Illinois 11/13/13 52-64 L 5-4-1 0-0.0 2-0.0 7-3-1 0-0.0 at Ohio 11/17/13 72-76 L 2-1-1 DNP 0-0.0 16-13-1 0-0.0 at Evansville 11/20/13 92-100 L 8-2-4 DNP 4-3-6 30-3-1 DNP JAMES MADISON 11/23/13 81-49 w 12-1-2 0-0-0 8-4-0 15-2-1 DNP JCF 11/26/13 85-70 w 10-1-4 DNP 8-3-0 16-3-3 DNP MERCER 11/29/13 108-117 L 15-4-3 DNP 6-3-2 22-9-5 DNP CINCINNATI CHRISTIAN 11/30/13 94-58 w 11-8-4 7-2-5 7-8-1 13-0-1 14-2-2 At Ball State 12/4/13 69-50 w 9-4-2 3-0-0 12-8-1 5-3-4 0-0-0 OYOLA MARYMOUNT 12/14/13 80-73 w 2-2-1 </td <td></td>	
NORTH PARK 11/10/13 113-50 w 6-3-4 5-3-2 11-2-1 9-4-3 9-2-1 at Illinois 11/13/13 52-64 L 5-4-1 0-0-0 2-0-0 7-3-1 0-0-0 at Ohio 11/17/13 72-76 L 2-1-1 DNP 0-0-0 16-13-1 0-0-0 at Evansville 11/20/13 99-100 L 8-2-4 DNP 4-3-6 30-3-1 DNP JAMES MADISON 11/20/13 91-00 L 8-2-4 DNP 43-6 30-3-1 DNP JCF 11/20/13 81-49 w 12-1-2 0-0-0 8-4-0 15-2-1 DNP JCF 11/20/13 81-49 w 12-1-2 0-0-0 8-4-0 15-2-1 DNP JCF 11/29/13 108-117 L 15-4-3 DNP 6-3-2 22-9-5 DNP CINCINNATI CHRISTIAN 11/30/13 94-58 w 11-8-4 7-2-5 7-8-1 13-0-1 14-2-2 at Ball State 12/4/13 69-50 w 9-4-2 3-0-	
NORTH PARK 11/10/13 113-50 w 6-3-4 5-3-2 11-2-1 9-4-3 9-2-1 at Illinois 11/13/13 52-64 L 5-4-1 0-0-0 2-00 7-3-1 0-0-0 at Ohio 11/17/13 72-76 L 2-1-1 DNP 0-00 16-13-1 0-0-0 at Evansville 11/20/13 92-100 L 8-2-4 DNP 4-3-6 30-3-1 DNP JAMES MADISON 11/23/13 81-49 w 12-1-2 0-0-0 8-4-0 15-2-1 DNP JCF 11/26/13 85-70 w 10-1-4 DNP 8-3-0 16-3-3 DNP JCF 11/29/13 108-117 L 15-4-3 DNP 6-3-2 22-9-5 DNP CINCINNATI CHRISTIAN 11/30/13 94-58 w 11-8-4 7-2-5 7-8-1 13-0-1 14-2-2 at Bail State 12/4/13 69-50 w 9-4-2 3-0-0 12-8-1 5-3-4 0-0-0 Southeastern 12/21/13 80-50 L 1-5-2	
NORTH PARK 11/10/13 113-50 w 6-3-4 5-3-2 11-2-1 9-4-3 9-2-1 at Illinois 11/13/13 52-64 L 5-4-1 0-0-0 2-0-0 7-3-1 0-0-0 at Ohio 11/17/13 72-76 L 2-1-1 DNP 0-0-0 16-13-1 0-0-0 at Evansville 11/20/13 82-100 L 8-2-4 DNP 4-3-6 30-3-1 DNP JAMES MADISON 11/23/13 81-49 w 12-1-2 0-0-0 8-4-0 15-2-1 DNP UCF 11/26/13 85-70 w 10-1-4 DNP 8-3-0 16-3-3 DNP CINCINNATI CHRISTIAN 11/30/13 94-58 w 11-8-4 7-2-5 7-8-1 13-0-1 14-2-2 at Ball State 12/07/13 65-67 u 1-5-2 DNP 7-3-0 8-6-2 DNP LOYOLA MARYMOUNT 12/14/13 80-73 w 2-2-1 0-0-0 7-0-1 30-8-2 0-0-0 vs Southeastern 12/21/13 89-46 w	
NORTH PARK 11/10/13 113-50 w 6-3-4 5-3-2 11-2-1 9-4-3 9-2-1 at Illinois 11/17/13 52-64 L 5-4-1 0-0-0 2-00 7-3-1 0-0-0 at Ohio 11/17/13 72-76 L 2-1-1 DNP 0-00 16-13-1 0-0-0 at Evansville 11/20/13 92-100 L 8-2-4 DNP 4-3-6 30-3-1 DNP JAMES MADISON 11/28/13 81-49 w 12-1-2 0-0-0 8-4-0 15-2-1 DNP UCF 11/26/13 85-70 w 10-1-4 DNP 8-3-0 16-3-3 DNP MERCER 11/29/13 108-117 L 15-4-3 DNP 6-3-2 22-9-5 DNP CINCINNATI CHRISTIAN 11/30/13 94-58 w 11-8-4 7-2-5 7-8-1 13-0-1 14-2-2 at Ball State 12/4/13 69-50 w 9-4-2 3-0-0 12-8-1 5-3-4 0-0-0 Southeastern 12/21/13 80-73 w 2-2-1	

2013-14 Valparaiso Men's Basketball Valparaiso Game-by-Game Highs (as of Feb 19, 2014) All games

Opponent	Date	Score	Points	Rebounds	Assists	Steals	Blocked shots
MURRAY STATE	11/08/13	77-74	16-COLEMAN, Jordan	8-PETERS, Alec COLEMAN, Jordan	3-YEO, Clay	1-PETERS, Alec CAPOBIANCO, Bob DORITY, LaVonte YEO, Clay WILLIAMS, Lexus COLEMAN, Jordan	2-GUEYE, Moussa
NORTH PARK at Illinois	11/10/13 11/13/13		21-DORITY, LaVonte 15-COLEMAN, Jordan	8-FERNANDEZ, Vas 8-COLEMAN, Jordan	5-YEO, Clay 2-DORITY, LaVonte COLEMAN, Jordan	4-WILLIAMS, Lexus 2-GUEYE, Moussa	4-FERNANDEZ, Vas 3-GUEYE, Moussa
at Ohio	11/17/13	72-76	20-DORITY, LaVonte	13-PETERS, Alec	3-DORITY, LaVonte	3-PETERS, Alec	2-GUEYE, Moussa
at Evansville	11/20/13	92-100	30-PETERS, Alec	4-GUEYE, Moussa	6-ADEKOYA, Jubril	1-DORITY, LaVonte ADEKOYA, Jubril PETERS, Alec WILLIAMS, Lexus	4-GUEYE, Moussa
JAMES MADISON	11/23/13	81-49	16-COLEMAN, Jordan		5-DORITY, LaVonte	4-WILLIAMS, Lexus	None
UCF	11/26/13		16-PETERS, Alec	9-CAPOBIANCO, Bo	4-WILLIAMS, Lexus	3-CAPOBIANCO, Bo	3-CAPOBIANCO, Bo
MERCER	11/29/13		31-DORITY, LaVonte		6-DORITY, LaVonte	2-WILLIAMS, Lexus	None
CINCINNATI CHRISTIAN	11/30/13		14-CHADWICK, David		5-DAVIDSON, Nick YEO, Clay	3-WILLIAMS, Lexus	2-GUEYE, Moussa
at Ball State SAINT LOUIS	12/4/13 12/07/13	69-50 65-67	16-DORITY, LaVonte 21-DORITY, LaVonte	8-ADEKOYA, Jubril 13-GUEYE, Moussa	4-PETERS, Alec 2-WILLIAMS, Lexus PETERS, Alec GUEYE, Moussa COLEMAN, Jordan	2-WILLIAMS, Lexus 2-DORITY, LaVonte	3-GUEYE, Moussa 4-GUEYE, Moussa
LOYOLA MARYMOUNT	12/14/13	80-73	30-PETERS, Alec	8-PETERS, Alec GUEYE, Moussa	3-DORITY, LaVonte YEO, Clay	2-ADEKOYA, Jubril	2-GUEYE, Moussa
vs Southeastern	12/21/13	89-46	18-DORITY, LaVonte	7-FERNANDEZ, Vas	5-CARTER, Keith	2-YEO, Clay DAVIDSON, Nick PETERS, Alec GUEYE, Moussa CARTER, Keith	3-GUEYE, Moussa FERNANDEZ, Vashi
at UCF	12/22/13	62-90	14-DORITY, LaVonte	5-PETERS, Alec CAPOBIANCO, Bob	4-CARTER, Keith	1-DORITY, LaVonte CARTER, Keith	1-COLEMAN, Jordan GUEYE, Moussa
at ETSU	12/29/13	62-73	14-DORITY, LaVonte	14-FERNANDEZ, Vas	5-WILLIAMS, Lexus	2-PETERS, Alec COLEMAN, Jordan	3-FERNANDEZ, Vas
UIC	01/02/14	87-72	19-CARTER, Keith	6-COLEMAN, Jordan	6-DORITY, LaVonte	2-CARTER, Keith	2-FERNANDEZ, Vas
at Oakland	01/04/14		20-DORITY, LaVonte		5-DORITY, LaVonte	4-ADEKOYA, Jubril	3-FERNANDEZ, Vas
WRIGHT STATE	01/10/14	45-62	10-COLEMAN, Jordan	7-FERNANDEZ, Vas GUEYE, Moussa	2-DORITY, LaVonte CARTER, Keith WILLIAMS, Lexus COLEMAN, Jordan	3-WILLIAMS, Lexus	5-FERNANDEZ, Vas
at Detroit	01/15/14	78-70	22-WILLIAMS, Lexus	9-ADEKOYA, Jubril	4-WILLIAMS, Lexus	1-YEO, Clay CAPOBIANCO, Bob WILLIAMS, Lexus ADEKOYA, Jubril	1-GUEYE, Moussa FERNANDEZ, Vashi
MILWAUKEE	01/18/14	75-62	27-DORITY, LaVonte	12-GUEYE, Moussa	5-CARTER, Keith	2-DORITY, LaVonte	2-GUEYE, Moussa FERNANDEZ, Vashi
at Youngstown State	01/23/14	74-71	27-DORITY, LaVonte	7-PETERS, Alec	2-WILLIAMS, Lexus	1-CARTER, Keith GUEYE, Moussa DORITY, LaVonte ADEKOYA, Jubril FERNANDEZ, Vashi WILLIAMS, Lexus	2-FERNANDEZ, Vas

2013-14 Valparaiso Men's Basketball Valparaiso Game-by-Game Highs (as of Feb 19, 2014) All games

Opponent	Date	Score	Points	Rebounds	Assists	Steals	Blocked shots
at Cleveland State	1/25/14	50-69	10-DORITY, LaVonte	7-ADEKOYA, Jubril	3-WILLIAMS, Lexus	2-ADEKOYA, Jubril	2-FERNANDEZ, Vas
			PETERS, Alec				
GREEN BAY	01/29/14	75-60	26-DORITY, LaVonte	7-PETERS, Alec	8-WILLIAMS, Lexus	3-CARTER, Keith	4-FERNANDEZ, Vas
at UIC	2-1-14	70-46	33-DORITY, LaVonte	7-FERNANDEZ, Vas	3-CAPOBIANCO, Bo	3-DORITY, LaVonte	7-FERNANDEZ, Vas
					PETERS, Alec		
DETROIT	02/07/14	57-59	16-PETERS, Alec	6-GUEYE, Moussa	4-DORITY, LaVonte	2-CAPOBIANCO, Bo	4-GUEYE, Moussa
						CARTER, Keith	
OAKLAND	02/09/14	63-60	13-PETERS, Alec	9-CAPOBIANCO, Bo	5-DORITY, LaVonte	2-PETERS, Alec	7-GUEYE, Moussa
at Milwaukee	02/15/14	77-62	19-DORITY, LaVonte	11-COLEMAN, Jordan	2-CARTER, Keith	2-PETERS, Alec	4-GUEYE, Moussa
					WILLIAMS, Lexus	WILLIAMS, Lexus	
					DORITY, LaVonte		
					ADEKOYA, Jubril		

Individual Career History

ADE	EKOYA,	Jubril

			Total		3-Point		F-Throw	s	Rebounds									Scori	ng	
Season	gp-gs	min/avg	fg-fga	pct	fg-fga	pct	ft-fta	pct	off	def	tot	avg	pf	fo	ast	to	blk	stl	pts	avg
2013-14	27-18	520/19.3	59-107	.551	4-22	.182	42-68	.618	17	80	97	3.6	57	1	31	33	2	13	164	6.1
TOTAL	27-18	520/19.3	59-107	.551	4-22	.182	42-68	.618	17	80	97	3.6	57	1	31	33	2	13	164	6.1

CAPOBIANCO, Bobby

			Total		3-Point		F-Throw	s		Rebo	ounds								Scori	ng
Season	gp-gs	min/avg	fg-fga	pct	fg-fga	pct	ft-fta	pct	off	def	tot	avg	pf	fo	ast	to	blk	stl	pts	avg
2010-11*	26-0	165/6.3	9-19	.474	0-3	.000	8-16	.500	14	17	31	1.2	44	0	6	9	3	3	26	1.0
2012-13	30-1	487/16.2	70-127	.551	6-17	.353	32-51	.627	49	85	134	4.5	66	2	20	31	12	14	178	5.9
2013-14	27-5	472/17.5	57-112	.509	17-41	.415	45-63	.714	29	78	107	4.0	61	4	31	37	10	13	176	6.5
TOTAL	57-6	959/16.8	127-239	.531	23-58	.397	77-114	.675	78	163	241	4.2	127	6	51	68	22	27	354	6.2
All*	83-6	1124/13.5	136-258	.527	23-61	.377	85-130	.654	92	180	272	3.3	171	6	57	77	25	30	380	4.6

* Statistics from prior team/school

							CARTER,	, Keith												
			Total		3-Poin	t	F-Throw	s		Rebo	unds								Scori	ng
Season	gp-gs	min/avg	fg-fga	pct	fg-fga	pct	ft-fta	pct	off	def	tot	avg	pf	fo	ast	to	blk	stl	pts	avg
2012-13*	3-0	39/13.0	3-4	.750	2-2	1.000	1-3	.333	0	3	3	1.0	3	0	3	1	0	1	9	3.0
2013-14	15-3	264/17.6	29-64	.453	14-33	.424	19-28	.679	2	27	29	1.9	31	1	25	28	2	16	91	6.1
TOTAL	15-3	264/17.6	29-64	.453	14-33	.424	19-28	.679	2	27	29	1.9	31	1	25	28	2	16	91	6.1
All*	18-3	303/16.8	32-68	.471	16-35	.457	20-31	.645	2	30	32	1.8	34	1	28	29	2	17	100	5.6

* Statistics from prior team/school

						(CHADWIC	K, Dav	id											
			Total		3-Point		F-Throw	/s		Rebo	unds								Scori	ng
Season	gp-gs	min/avg	fg-fga	pct	fg-fga	pct	ft-fta	pct	off	def	tot	avg	pf	fo	ast	to	blk	stl	pts	avg
2010-11*	22-0	138/6.3	16-27	.593	1-8	.125	2-4	.500	6	15	21	1.0	11	0	4	4	3	1	35	1.6
2011-12*	30-0	209/7.0	19-42	.452	3-10	.300	4-4	1.000	5	22	27	0.9	18	0	3	11	7	6	45	1.5
2013-14	12-0	84/7.0	15-29	.517	4-10	.400	1-4	.250	5	8	13	1.1	1	0	5	4	2	2	35	2.9
TOTAL	12-0	84/7.0	15-29	.517	4-10	.400	1-4	.250	5	8	13	1.1	1	0	5	4	2	2	35	2.9
All*	64-0	431/6.7	50-98	.510	8-28	.286	7-12	.583	16	45	61	1.0	30	0	12	19	12	9	115	1.8

* Statistics from prior team/school

							COLEMAN,	Jorda	n											
			Total		3-Point		F-Throw	s		Rebo	unds								Scori	ng
Season	gp-gs	min/avg	fg-fga	pct	fg-fga	pct	ft-fta	pct	off	def	tot	avg	pf	fo	ast	to	blk	stl	pts	avg
2010-11*	2-0	8/4.0	0-1	.000	0-0	.000	0-0	.000	0	3	3	1.5	0	0	1	0	1	0	0	0.0
2012-13	29-0	432/14.9	46-109	.422	11-37	.297	25-43	.581	25	48	73	2.5	45	1	11	25	9	18	128	4.4
2013-14	25-9	563/22.5	64-149	.430	11-46	.239	82-103	.796	29	66	95	3.8	46	1	32	31	14	11	221	8.8
TOTAL	54-9	995/18.4	110-258	.426	22-83	.265	107-146	.733	54	114	168	3.1	91	2	43	56	23	29	349	6.5
All*	56-9	1003/17.9	110-259	.425	22-83	.265	107-146	.733	54	117	171	3.1	91	2	44	56	24	29	349	6.2

* Statistics from prior team/school

							DAVIDSO	N, Nic	k											
			Total		3-Point		F-Throw	s		Rebo	unds								Scori	ng
Season	gp-gs	min/avg	fg-fga	pct	fg-fga	pct	ft-fta	pct	off	def	tot	avg	pf	fo	ast	to	blk	stl	pts	avg
2013-14 TOTAL	12-0 12-0	65/5.4 65/5.4	-	.467 .467	2-5 2-5	.400 .400	6-6 6-6	1.000 1.000	2 2	6 6	8 8	0.7 0.7	1 1	0 0	9 9	3 3	0 0	3 3	22 22	1.8 1.8

Individual Career History

DORITY, LaVonte

			Total		3-Point		F-Throv	vs		Rebo	ounds								Scori	ng
Season	gp-gs	min/avg	fg-fga	pct	fg-fga	pct	ft-fta	pct	off	def	tot	avg	pf	fo	ast	to	blk	stl	pts	avg
2010-11*	26-0	149/5.7	6-19	.316	2-7	.286	4-4	1.000	2	6	8	0.3	14	0	11	14	0	2	18	0.7
2011-12*	9-7	136/15.1	8-25	.320	5-11	.455	6-6	1.000	4	6	10	1.1	10	0	16	7	0	2	27	3.0
2012-13	25-4	533/21.3	65-175	.371	23-74	.311	62-75	.827	9	21	30	1.2	45	0	47	52	2	18	215	8.6
2013-14	27-27	827/30.6	140-295	.475	56-128	.438	122-144	.847	14	57	71	2.6	46	0	67	57	2	18	458	17.0
TOTAL	52-31	1360/26.2	205-470	.436	79-202	.391	184-219	.840	23	78	101	1.9	91	0	114	109	4	36	673	12.9
All*	87-38	1645/18.9	219-514	.426	86-220	.391	194-229	.847	29	90	119	1.4	115	0	141	130	4	40	718	8.3

* Statistics from prior team/school

						F	ERNANDE	Z, Vas	hil											
			Total		3-Point		F-Throws	s		Rebo	unds								Scori	ng
Season	gp-gs	min/avg	fg-fga	pct	fg-fga	pct	ft-fta	pct	off	def	tot	avg	pf	fo	ast	to	blk	stl	pts	avg
2012-13	27-0	197/7.3	13-22	.591	0-0	.000	4-14	.286	10	28	38	1.4	29	0	4	18	14	2	30	1.1
2013-14	27-12	509/18.9	40-69	.580	0-0	.000	34-70	.486	40	98	138	5.1	80	6	6	30	46	6	114	4.2
TOTAL	54-12	706/13.1	53-91	.582	0-0	.000	38-84	.452	50	126	176	3.3	109	6	10	48	60	8	144	2.7
						•												•		
							GUEYE, M	oussa	1											

			Total		3-Point	:	F-Throw	s		Rebo	ounds								Scori	ng
Season	gp-gs	min/avg	fg-fga	pct	fg-fga	pct	ft-fta	pct	off	def	tot	avg	pf	fo	ast	to	blk	stl	pts	avg
2011-12*	12-3	96/8.0	5-13	.385	0-0	.000	8-12	.667	9	13	22	1.8	22	0	2	17	11	0	18	1.5
2012-13*	36-27	556/15.4	19-51	.373	0-0	.000	11-26	.423	48	93	141	3.9	98	3	3	44	52	9	49	1.4
2013-14	27-15	443/16.4	45-78	.577	0-0	.000	37-48	.771	55	89	144	5.3	96	7	11	62	55	14	127	4.7
TOTAL	27-15	443/16.4	45-78	.577	0-0	.000	37-48	.771	55	89	144	5.3	96	7	11	62	55	14	127	4.7
All*	75-45	1095/14.6	69-142	.486	0-0	.000	56-86	.651	112	195	307	4.1	216	10	16	123	118	23	194	2.6

* Statistics from prior team/school

							PETERS	, Alec												
			Total		3-Point		F-Throw	s		Rebo	ounds								Scori	ng
Season	gp-gs	min/avg	fg-fga	pct	fg-fga	pct	ft-fta	pct	off	def	tot	avg	pf	fo	ast	to	blk	stl	pts	avg
2013-14	27-27	768/28.4	112-246	.455	43-119	.361	52-67	.776	27	103	130	4.8	61	0	41	56	5	22	319	11.8
TOTAL	27-27	768/28.4	112-246	.455	43-119	.361	52-67	.776	27	103	130	4.8	61	0	41	56	5	22	319	11.8

WILLIAMS, Lexus

			Total		3-Point		F-Throw	s		Rebo	unds								Scori	ng
Season	gp-gs	min/avg	fg-fga	pct	fg-fga	pct	ft-fta	pct	off	def	tot	avg	pf	fo	ast	to	blk	stl	pts	avg
2013-14	27-18	658/24.4	62-152	.408	24-69	.348	48-60	.800	10	51	61	2.3	58	2	71	47	3	29	196	7.3
TOTAL	27-18	658/24.4	62-152	.408	24-69	.348	48-60	.800	10	51	61	2.3	58	2	71	47	3	29	196	7.3

							YEO, C	lay												
			Total		3-Point		F-Throw	s		Rebo	unds								Scori	ng
Season	gp-gs	min/avg	fg-fga	pct	fg-fga	pct	ft-fta	pct	off	def	tot	avg	pf	fo	ast	to	blk	stl	pts	avg
2013-14 TOTAL	22-1 22-1	302/13.7 302/13.7	35-82 35-82	.427 .427	18-39 18-39	.462 .462	11-14 11-14	.786 .786	9 9	28 28	37 37	1.7 1.7	31 31	0 0	27 27	18 18	3 3	7 7	99 99	4.5 4.5